

401 B Street, Suite 800 San Diego, CA 921014231

August 1, 2023

(619) 699-1900 Fax (619) 6991905

MEMBER AGENCIES

sandag.org

Mr. Peter Kang, Office Chief

Office of Federal Programming and Data Management

Division of Transportation Programming

Cities of

Carlsbad

P.O. Box 924873 MS-82

Chula Vista Coronado

Sacramento, CA 94274-0001

Del Mar

El Cajon

Encinitas

Escondido

Imperial Beach

La Mesa

Lemon Grove

National City

Oceanside

San Diego

San Marcos

Santee

Solana Beach

Vista

County of San Diego

Caltrans

Subject: Amendment No. 5 to the 2023 Regional Transportation

Improvement Program for the San Diego Association of

Governments

Dear Mr. Kang:

Amendment No. 5 to SANDAG's 2023 Regional Transportation Improvement Program (RTIP) is being transmitted to you for state and federal approval. At its July 28, 2023, meeting, the SANDAG Board of Directors adopted Resolution No. RTC-2024-01, approving Amendment No. 5.

ADVISORY MEMBERS

Imperial County San Diego County Regional Airport Authority California Department Metropolitan Transit North County Transit District United States Department of Defense San Diego County Water Authority

Southern California Tribal Chairmen's Association

Mexico

Amendment No. 5 includes changes to 126 projects and 13 grouped listings within San Diego County and reflects the programming of the FY 2024 SANDAG Program Budget and various changes requested by local agencies. The grouped listings in Amendment No. 5 include: Highway Safety Improvement - HSIP Program; Rehabilitation or Reconstruction of Track Structures, Track, and Trackbed in Existing Rights-of-Way: Blue Line Corridor; Rehabilitation or Reconstruction of Track Structures, Track, and Trackbed in Existing Rights-of-Way: Coastal Rail Corridor; Bicycle and Pedestrian Facilities - Bayshore Bikeway; Bicycle and Pedestrian Facilities -Coastal Rail Trail; Bicycle and Pedestrian Facilities - San Diego River Trail; Bicycle and Pedestrian Facilities - North Park/Mid-City Bikeways; Bicycle and Pedestrian Facilities - Uptown Bikeways; TransNet Smart Growth Incentive Program; Bicycle and Pedestrian Facilities; Bicycle and pedestrian facilities - Active Transportation Program (ATP); Bicycle and pedestrian facilities funded with TransNet Active Transportation Grant Program (ATGP); and Engineering - Complete Corridor Studies.

SANDAG certifies that projects in this amendment are not included in any other amendment that currently is open for public review. Also, as part of the SANDAG Public Participation Policy, SANDAG transmitted the draft Amendment No. 5 to interested parties for a 15-day public review period between June 20, 2023, and July 10, 2023. Minor changes were made by the participating agencies during the public comment period and are noted in the Board report.

The project changes in Amendment No. 5 do not affect air quality conformity and continue to conform to the applicable State Implementation Plan (SIP). The proposed amendment does not reflect any changes in the design, concept, or scope of the project or the conformity analysis years as modeled for the regional emissions analysis of the 2023 RTIP and San Diego Forward: The 2021 Regional Plan.

The investments described in the 2023 RTIP, as revised with Amendment No. 5, make progress toward achieving the performance targets set by the region in accordance with the applicable provisions and requirements of 23 CFR Part 450.

The projects contained within Amendment No. 5 to the 2023 RTIP are fiscally constrained based upon available or committed funding and/or reasonable estimates of future funding.

Sincerely,

Richard Radcliffe Richard Radcliffe

Associate Financial Analyst

RRA/

Enclosure(s)

SANDAG 2023 RTIP

Amendment No. 5

- Board of Directors Meeting Report
- Grouped Project Listings

August 1, 2023





Board of Directors

July 28, 2023

2023 Regional Transportation Improvement Program: Amendment No. 5

Overview

The Regional Transportation Improvement Program (RTIP) is a five-year document that reflects funding sources, project phases, and fiscal years of implementation for all transportation-related projects in the San Diego region that: (1) use federal, state, or TransNet funds; (2) increase capacity of the transportation system; or (3) are regionally significant. SANDAG develops the RTIP based on projects included in the 2021 Regional Plan, as submitted by member agencies (local jurisdictions, transit agencies, Caltrans).

The 2023 RTIP covers FY 2023 – FY 2027 and is fiscally constrained, meaning that enough revenue is committed or reasonably assumed to be available from local, state, and/or federal sources for each phase of the project that is included in the RTIP. Amendments are made to the RTIP on a quarterly (or as-needed) basis to reflect funding or scope changes.

Action: Adopt

The Transportation Committee recommends that the Board of Directors, acting as the Regional Transportation Commission, adopt resolution RTC-2024-01, approving Amendment No. 5 to the 2023 Regional Transportation Improvement Program.

Fiscal Impact:

Amendment No. 5 reflects an increase of \$821.2 million to the total amount programmed in the 2023 RTIP.

Schedule/Scope Impact:

Amendment No. 5 reflects the addition of 21 new projects, 8 completed projects, and 3 deleted projects.

Key Considerations

The changes are summarized in the attached Resolution (Attachment 1), and Attachment 2 with explanations for the significant changes, and the proposed amendments are detailed in Attachment 3.

Key changes in Amendment No. 5 include:

- The programming of a \$152m TIRCP Cap & Trade award on San Dieguito to Sorrento Valley Double-Track (SAN289)
- The programming of a \$140m TCEP Cycle 3 Award for CON on Otay Mesa East Port of Entry (V11)
- Programming updates based on the FY2024 SANDAG Program Budget approved on May 12, 2023
- Programming updates by Local Agencies based on the TransNet Revenue Forecast approved by the SANDAG Board on February 24, 2023

Tables 3a through 3c (Attachment 4) provide updated program financial summaries. Attachment 5 summarizes changes made during the public comment period. Attachment 6 summarizes the federal requirements analysis for projects contained in Amendment No. 5. Attachment 7 is a listing of the Tribal Transportation Program (TTP) projects currently under construction in the San Diego Region and is included for information only. Attachment 8 includes any comments received during the public comment period and responses to those comments. The 2023 RTIP can be found in its entirety at sandag.org/RTIP.

The Independent Taxpayer Oversight Committee reviewed the TransNet projects included in this amendment at its meeting on July 12, 2023. Any significant comments received will be brought to the Board of Directors.

Next Steps

Following Board adoption, Amendment No. 5 will be submitted for incorporation into the 2023 Federal Statewide Transportation Improvement Program. TransNet funds will be made available following Board approval.

Susan Huntington, Director of Financial Planning, Budgets, and Grants

Key Staff Contact:

Richard Radcliffe, (619) 595-5649, richard.radcliffe@sandag.org

Attachments:

- 1. Resolution RTC-2024-01
- 2. Table 1 Summary of Changes Report Amendment No. 5
- 3. Table 2 Amendment No. 5
- 4. Tables 3a-3c Financial Summary Amendment No. 5
- 5. Changes During Public Comment
- 6. Federal Requirements Analysis
- 7. Tribal Transportation Program Projects (SANDAG)
- 8. Public Comments and Responses



sandaq.org

Regional Transportation Commission Resolution No. RTC-2024-01

Approving Amendment No. 5 to the 2023 Regional Transportation Improvement Program

WHEREAS, on September 23, 2022, SANDAG adopted the 2023 Regional Transportation Improvement Program (RTIP) and found the 2023 RTIP in conformance with the applicable State Implementation Plan (SIP), and with the 2016 Regional Air Quality Strategy (RAQS), in accordance with California law; and

WHEREAS, on December 16, 2022, the U.S. Department of Transportation (U.S. DOT) determined the 2023 RTIP to be in conformance to the applicable SIP in accordance with the provisions of 40 Code of Federal Regulations (CFR) Parts 51 and 93; and

WHEREAS, Amendment No. 5 is consistent with the metropolitan transportation planning regulations per 23 CFR Part 450 including the performance-based planning requirements; and

WHEREAS, Amendment No. 5 is consistent with San Diego Forward: The 2021 Regional Plan (2021 Regional Plan), which conforms to the applicable SIP and to the emissions budgets from the 2020 Plan for Attaining the National Ozone Standards Plan for San Diego County, which were found adequate for transportation conformity purposes by the U.S. Environmental Protection Agency effective October 2021; and

WHEREAS, Caltrans, MTS, NCTD, the cities of Chula Vista, Del Mar, El Cajon, Encinitas, Escondido, Imperial Beach, La Mesa, Oceanside, San Marcos, Solana Beach, Vista, the County of San Diego, and SANDAG have requested various changes to existing projects for inclusion into the 2023 RTIP, as shown in Table 2; and

WHEREAS, the regionally significant, capacity increasing projects have been incorporated into the quantitative air quality emissions analysis and conformity findings conducted for the 2021 Regional Plan and the 2023 RTIP; and

WHEREAS, Amendment No. 5 to the 2023 RTIP continues to provide for timely implementation of transportation control measures contained in the adopted RAQS/SIP for air quality and a quantitative emissions analysis demonstrates that the implementation of the RTIP projects and programs meet all the federally required emissions budget targets; and

WHEREAS, projects in Amendment No. 5 satisfy the transportation conformity provisions of 40 CFR 93.122(g) and all applicable transportation planning requirements per 23 CFR Part 450 including all performance-based planning requirements; and

WHEREAS, all other projects in Amendment No. 5 are either non-capacity increasing or exempt from the requirements to determine conformity; and

WHEREAS, the projects in 2023 RTIP Amendment No. 5 are fiscally constrained; and

WHEREAS, the projects in 2023 RTIP Amendment No. 5 are consistent with the Public Participation Policy adopted by the SANDAG Board of Directors

BE IT RESOLVED that the SANDAG Board of Directors, acting as the Regional Transportation Commission, does hereby approve Amendment No. 5 to the 2023 RTIP; and

BE IT FURTHER RESOLVED that the SANDAG Board of Directors, acting as the Regional Transportation Commission, finds the 2023 RTIP, including Amendment No. 5, is consistent with the 2021 Regional Plan, is in conformance with the applicable SIP, and with the 2016 RAQS for the San Diego region, is consistent with SANDAG Intergovernmental Review Procedures, and is consistent with SANDAG Public Participation Policy, as amended.

PASSED AND ADOPTED this 28th of July 2023.

Ayes

Councilmember Melanie Burkholder (City of Carlsbad), Councilmember Andrea Cardenas (City of Chula Vista), Councilmember John Duncan (City of Coronado), Supervisor Joel Anderson (County of San Diego), Councilmember Terry Gaasterland (City of Del Mar), Mayor Tony Kranz (City of Encinitas), Councilmember Jack Fisher (City of Imperial Beach), Councilmember Jack Shu (City of La Mesa), Vice Mayor Luz Molina (City of National City), Mayor Dane White (City of Oceanside), Vice Chair Sean Elo-Rivera (City of San Diego), Mayor Rebecca Jones (City of San Marcos), Mayor John Minto (City of Santee), Second Vice Chair Lesa Heebner (City of Solana Beach).

Noes None.

Absent City of El Cajon, City of Escondido, City of Lemon Grove, City of Poway, and City of Vista.

Vice Chair of the Board of Directors of the San Diego County Regional Transportation Commission

[Seal]

Attest

Secretary of the Board of Directors of the San Diego County Regional Transportation Commission

Stehu

Attcahment 2

Table 1 - Summary of Changes Report (\$000) 2023 RTIP Amendment No. 5

		2023	2023 RTIP Amendment No. 5									
Project ID	Lead Agency	Project Title	Total Programmed Before	Total Programmed Revised	Cost Difference	Percent Change	↓ Reduce↔ Revise+ Add new	Change Description				
CAL09D	Caltrans	Interstate 5 and 805 - Convert HOV lanes to Express lanes	\$170,150	\$170,150	\$0	0%	\leftrightarrow RSTP and CN	AQ between fiscal years				
CAL18B	Caltrans	I-15 Managed Lanes- South Segment and Mira Mesa Transit Center	\$395,309	\$395,529	\$220	0%	个 TransNet - MO					
CAL26	Caltrans	State Route 52 Freeway (E&F)	\$452,117	\$452,117	\$0	0%	↔ TransNet - M	C and \leftrightarrow RSTP between fiscal years				
CAL67	Caltrans	State Route 94 Transit Priority Lanes (I-5 to I-805)	\$22,100	\$22,100	\$0	0%	↔ TransNet - M	C between fiscal years				
CAL68	Caltrans	SR 94/125 Interchange and Arterial Operational Improvements	\$34,240	\$34,240	\$0	0%	↔ TransNet - M	C between fiscal years				
CAL78B	Caltrans	I-805 HOV/Managed Lanes - North	\$124,437	\$123,693	-\$744	-1%	↓ TransNet - MO					
CAL78C	Caltrans	I-805 HOV/Managed Lanes - South	\$227,369	\$227,604	\$235	1%	个 TransNet - MO					
CAL78D	Caltrans	I-805 South Soundwalls - Unit 1	\$87,461	\$87,461	\$0	0%	↔ TransNet - M	C between fiscal years				
CAL105	Caltrans	Grouped Projects for Highway Safety Improvement - HSIP Program	\$21,137	\$23,530	\$2,392	11%	个 HSIP; 个 Local	Funds				
CAL107	Caltrans	I-15 Operational Improvements	\$31,195	\$27,395	-\$3,800	-12%	Completed proje	ct; Combined Vesta Street portion with CAL615				
CAL277	Caltrans	I-15/SR 78 ML Connectors	\$32,937	\$32,937	\$0	0%		C and SB1 - LPP Formula between fiscal years; \downarrow				
CAL277A	Caltrans	I-5 HOV/SR 78 Connector	\$16,118	\$16,118	\$0	0%	↔ TransNet - N	C between fiscal years				
CAL278	Caltrans	SR78 HOV/Managed Lanes	\$40,672	\$40,683	\$11	0%	↑ TransNet - MC	$c; \leftrightarrow$ CMAQ between fiscal years				

Table 1 - Summary of Changes Report (\$000)

LEGEND: 2023 RTIP Amendment No. 5 ↑ Increase ↓ Reduce \leftrightarrow Revise Total Programmed Total Programmed Project ID **Lead Agency Project Title Cost Difference** + Add new **Change Description** Before Revised Change CAL536 Caltrans SR-52 Operational Improvements \$12,000 \$70 \uparrow Local Funds; \leftrightarrow SB1 - LPP Formula between fiscal years \$12,070 CAL538 Caltrans SR 67 Improvements \$16,000 \$16,000 \$0 \leftrightarrow TransNet - MC and \leftrightarrow RSTP between fiscal years CAL571 \$30,000 \$30,000 \$0 \leftrightarrow TransNet - MC between fiscal years; \leftrightarrow Revised fund source Caltrans I-805 Transit Priority Lanes (SR 94 to SR 52) I-15 Transit Priority Lanes. CAL572 Caltrans \$12,000 \$12,000 \$0 ↑ RSTP; ↓ SB1 - LPP Formula + SB1 - TCEP (Cycle 3); + CBI; ↔ funding between fiscal years, CAL615 Caltrans Harbor Drive 2.0 \$5,000 \$27,300 \$22,300 446% Revised project description to include Vesta Street (from CAL107) CHV06 Chula Vista, City of Pavement Rehabilitation Program \$29,406 \$30,046 \$640 ↑ TransNet - LSI CHV22 Chula Vista, City of Advance Planning Studies \$3,084 \$3,144 \$60 ↑ TransNet - LSI CHV33 \$2,606 \$2,966 \$360 Chula Vista, City of School Zone Traffic Calming Program ↑ TransNet - LSI CHV34 Chula Vista, City of Neighborhood Traffic and Pedestrian Safety Program \$6,334 \$6,534 \$200 ↑ TransNet - LSI CHV35 Chula Vista, City of Traffic Signing, Studies and Signal Upgrade \$5,968 \$5,988 \$20 ↑ TransNet - LSI CHV39 \$5,079 \$5,094 \$15 Chula Vista, City of Traffic Signal System Optimization ↑ TransNet - LSI CHV45 Chula Vista, City of Traffic Monitoring Program \$2,782 \$2,902 \$120 ↑ TransNet - LSI CHV48 Chula Vista, City of Pavement Major Rehabilitation \$73,437 \$81,592 \$8,155 11% ↑ TransNet - LSI

Table 1 - Summary of Changes Report (\$000) 2023 RTIP Amendment No. 5

LEGEND: ↑ Increase

							↓ Reduce	
Project ID	Lead Agency	Project Title	Total Programmed Before	Total Programmed Revised	Cost Difference	Percent Change	→ Reduce → Revise + Add new	Change Description
CHV50	Chula Vista, City of	Storm Drain and Bridge Culvert Repair	\$10,926	\$10,926	\$0	0%	↔ TransNet - LS	SI between fiscal years
CHV58	Chula Vista, City of	New Sidewalk Improvements	\$2,641	\$2,847	\$206	8%	个 TransNet - LSI	
CHV60	Chula Vista, City of	Traffic Signal Upgrades	\$4,082	\$4,082	\$0	0%	↔ TransNet - LS	SI between fiscal years
CHV69	Chula Vista, City of	Heritage Road Bridge	\$30,330	\$48,342	\$18,012	59%	↑ HBP; ↑ Local	Funds; per HBP listing dated 3/22/2023
CHV70	Chula Vista, City of	Bikeway Design and Construction	\$8,095	\$8,895	\$800	10%	↑ TransNet - LSI	; + Local Funds
CHV75	Chula Vista, City of	ADA Curb Ramps	\$3,325	\$3,686	\$361	11%	↑ TransNet - LSI	
CHV79	Chula Vista, City of	Raised Median Improvements	\$2,809	\$2,864	\$55	2%	↑ TransNet - LSI	
CHV83	Chula Vista, City of	Local Street Utility Undergrounding Districts	\$490	\$290	-\$200	-41%	↓ TransNet - LSI	
CHV88	Chula Vista, City of	F Street Promenade	\$100	\$125	\$25	25%	个 TransNet - LSI	
CHV90	Chula Vista, City of	North Second Avenue Shoulder Improvements	\$115	\$355	\$240	209%	↑ TransNet - LSI	
CNTY102	San Diego County	Riverford Road Intersection at SR 67	\$0	\$22,150	\$22,150	N/A	New project	
DM02	Del Mar, City of	Local Match to Bridge Retrofit Projects	\$1,053	\$374	-\$679	-64%	↓ TransNet - LSI	; ↓ TransNet - LSI Carry Over

Table 1 - Summary of Changes Report (\$000) 2023 RTIP Amendment No. 5

LEGEND: ↑ Increase

Project ID	Lead Agency	Project Title	Total Programmed Before	Total Programmed Revised	Cost Difference	Percent Change	→ Reduce→ Revise+ Add new	Change Description
EL03	El Cajon, City of	Overlay/Reconstruction Projects	\$46,183	\$52,183	\$6,000	13%	↑ TransNet - LSI	Carry Over
EL11	El Cajon, City of	Sidewalk, Curb and Gutter, and Pedestrian Ramp Repairs	\$6,381	\$6,931	\$550	9%	↑ TransNet - LSI	Carry Over
EL21	El Cajon, City of	Street Resurfacing with Slurry Seals	\$11,394	\$12,394	\$1,000	9%	↑ TransNet - LSI	Carry Over
ENC51	Encinitas, City of	Leucadia At-Grade Crossings	\$0	\$375	\$375	N/A	New project	
ENC52	Encinitas, City of	Citywide Rail Corridor Quiet Zone	\$0	\$1,000	\$1,000	N/A	New project	
ENC53	Encinitas, City of	La Costa Avenue Pedestrian Path	\$0	\$311	\$311	N/A	New project	
ENC54	Encinitas, City of	Storm Drain Improvements and Repair	\$0	\$3,250	\$3,250	N/A	New project	
ENC55	Encinitas, City of	N Coast Highway 101 Drainage Improvements	\$0	\$4,356	\$4,356	N/A	New CPF project	
ENC56	Encinitas, City of	ADA Improvements	\$0	\$350	\$350	N/A	New project	
ESC08	Escondido, City of	Felicita Ave/Juniper Street	\$6,436	\$4,722	-\$1,714	-27%	↓ TransNet - LSI	
ESC37	Escondido, City of	Pavement Maintenance	\$26,680	\$27,985	\$1,305	5%	↑ TransNet - LSI	
ESC38	Escondido, City of	Pavement Rehabilitation/Reconstruction	\$8,987	\$4,794	-\$4,194	-47%	↓ TransNet - LSI	

Table 1 - Summary of Changes Report (\$000)

LEGEND: 2023 RTIP Amendment No. 5 ↑ Increase **↓** Reduce \leftrightarrow Revise **Total Programmed** Total Programmed Project ID **Lead Agency Project Title** Cost Difference + Add new **Change Description** Before Revised Change ESC39 Escondido, City of Traffic Signals \$5,157 \$8,527 \$3,370 ↑ TransNet - LSI ESC50 Escondido, City of Lincoln Parkway Median Improvements \$6,761 \$8,340 \$1,579 ↑ Local Funds; ↓ TransNet - LSI ESC51 Escondido, City of \$2,350 \$3,000 \$650 28% ↑ TransNet - LSI Comprehensive Active Transportation Strategy ESC52 Escondido, City of Bear Valley Parkway at Sunset \$3,682 \$3,575 -\$107 -3% ↓ Local Funds ↓ TransNet - LSI; ↓ Local Funds ESC55 Escondido, City of Midway and E. Valley Drainage Improvements \$8,847 \$3,003 -\$5,844 ESC56 Escondido, City of Escondido Creek Trail Project \$2,628 \$3,268 \$640 ↑ TransNet - LSI ESC57 Escondido, City of South Escondido Access Improvement Project \$0 \$1,925 \$1,925 New CPF project ESC58 \$0 \$7,680 \$7,680 Escondido, City of Escondido Creek Drainage Capacity Upgrades New project IB02 Imperial Beach, City of **Street Maintenance Operations** \$6,299 \$6,133 -\$166 ↓ TransNet - LSI IB12 Imperial Beach, City of Major Street Improvements \$9,617 \$9,229 -\$388 ↓ TransNet - LSI LAM17 La Mesa, City of \$4,660 \$4,657 -\$3 -1% ↓ TransNet - LSI Street Construction (CR) LAM40 La Mesa, City of Street Reconstruction (CR) \$2,931 \$2,934 \$3 ↑ TransNet - LSI Carry Over

\$80,123

\$80,123

\$0

↑ FTA 5337; ↓ TDA

MTS31

San Diego Metropolitan Transit System Bus & Rail Electrification and Power

Table 1 - Summary of Changes Report (\$000) 2023 RTIP Amendment No. 5

LEGEND: ↑ Increase

Project ID	Lead Agency	Project Title	Total Programmed Before	Total Programmed Revised	Cost Difference	Percent Change	→ Reduce→ Revise+ Add new	Change Description
MTS35	San Diego Metropolitan Transit System	Fixed Guideway Transitways/Lines	\$142,801	\$131,301	-\$11,500	-8%	↓ FTA 5337; ↓ S	TA; ↑ TDA
MTS45	San Diego Metropolitan Transit System	MTS Orange Line Corridor Improvement Study	\$750	\$750	\$0	0%	\leftrightarrow Revised fund	source
NCTD02	North County Transit District	Preventive Maintenance	\$237,247	\$227,786	-\$9,461	-4%	↓ FTA 5307; ↓ F	TA 5337; ↓ TDA
NCTD05	North County Transit District	Bus Revenue Vehicle Purchases & Related Equipment	\$123,220	\$122,864	-\$356	-1%	↓ TDA	
NCTD06	North County Transit District	Bus/Rail Support Equipment & Facilities	\$95,432	\$97,037	\$1,605	2%	↑ FTA 5307; ↓ F	TA 5337; ↓ FTA 5339; ↑ STA
NCTD18	North County Transit District	Rail-Right-of-Way State of Good Repair & Improvements	\$24,241	\$30,641	\$6,400	26%	↓ FTA 5337; ↑ S	TA; + CPF - Transit Infra
NCTD20	North County Transit District	Rail Vehicles & Related Equipment	\$30,101	\$37,181	\$7,080	24%	个 FTA 5337; 个 S	TA
NCTD34	North County Transit District	Transit Service Operating Support	\$518,356	\$518,712	\$356	1%	↓ STA; ↑ TDA	
SAN11A	San Diego Association of Governments	Regional Rideshare Program	\$35,000	\$46,253	\$11,253	32%	↑ CMAQ; + Loca	l Funds
SAN13	San Diego Association of Governments	Joint Transit Operations Center	\$2,086	\$2,085	-\$1	-1%		TransNet - Highways to match payments; ↔ Local s between fiscal years
SAN26C	San Diego Association of Governments	SR 15 Bus Rapid Transit (BRT) Mid-City Centerline Stations	\$62,615	\$62,615	\$0	0%	↔ TransNet - M	C between fiscal years
SAN27	San Diego Association of Governments	San Ysidro Intermodal Freight Facility/South Line Rail	\$87,195	\$87,866	\$671	1%	↑ TransNet - Bor	der
SAN29	San Diego Association of Governments	Sorrento to Miramar Double Track/Realign	\$74,367	\$74,913	\$546	1%	↑ TransNet - MC	

Table 1 - Summary of Changes Report (\$000) 2023 RTIP Amendment No. 5

		2023	RTIP Amendm	ent No. 5	-		LEGEND: 个 Increase	
Project ID	Lead Agency	Project Title	Total Programmed Before	Total Programmed Revised	Cost Difference	Percent Change	↓ Reduce↔ Revise+ Add new	Change Description
SAN36	San Diego Association of Governments	Bus/Rail Signal & Communications Equipment	\$28,133	\$29,167	\$1,034	4%	↑ TDA	
SAN40	San Diego Association of Governments	Metropolitan Planning	\$83,667	\$85,197	\$1,530	2%	↑ FTA 5307	
SAN47	San Diego Association of Governments	South Bay BRT	\$126,191	\$127,390	\$1,199	1%	↑ TransNet - MC	
SAN54	San Diego Association of Governments	ITS Operating	\$5,730	\$6,003	\$273	5%	+ TransNet - LSI;	↑ TransNet - MC
SAN64	San Diego Association of Governments	Eastbrook to Shell Double Track	\$10,326	\$37,451	\$27,125	263%	↑ TransNet - MC	;; ↑ FRA; ↓ SB1 - LPP Formula
SAN66	San Diego Association of Governments	Grouped Projects for Rehabilitation or Reconstruction of Track Structures, Track, and Trackbed in Existing Rights-of-Way: Blue Line Corridor	\$30,288	\$30,288	\$0	0%	↔ TransNet - M	C between fiscal years
SAN73A	San Diego Association of Governments	Chesterfield Drive Crossing Improvements	\$7,116	\$7,115	-\$1	-1%	↓ TransNet - MC	
SAN78	San Diego Association of Governments	Mid-City Rapid Bus	\$44,527	\$44,527	\$0	0%	↔ TransNet - M	C between fiscal years
SAN114	San Diego Association of Governments	Grouped Projects for Rehabilitation or Reconstruction of Track Structures, Track, and Trackbed in Exisiting Rights-of-Way: Coastal Rail Corridor	\$243,418	\$338,288	\$94,870	39%	Funds; + SB1 - TII grant award on B	; ↑ CMAQ; ↑ FRA; ↓ SB1 - LPP Formula; ↓ Local RCP; + \$104m State Coastal Conservancy CON latiquitos Lagoon Double Track (SAN183) s to SAN30, SAN117, SAN130, SAN149, SAN182,
SAN115	San Diego Association of Governments	San Onofre to Pulgas Double Track	\$73,233	\$73,233	\$0	0%	→ Revised fund	source
SAN129	San Diego Association of Governments	Downtown Multiuse and Bus Stopover Facility	\$45,975	\$45,975	\$0	0%	↔ TransNet - M	C and RSTP between fiscal years
SAN132	San Diego Association of Governments	Elvira to Morena Double Track	\$188,811	\$198,412	\$9,601	5%	↑ TransNet - MC	; ↑ FRA; ↑ Local Funds

Table 1 - Summary of Changes Report (\$000) 2023 RTIP Amendment No. 5

LEGEND: ↑ Increase ↓ Reduce \leftrightarrow Revise Total Programmed Total Programmed **Cost Difference** + Add new Project ID **Lead Agency Project Title Change Description** Change Before Revised SAN146 \$1,404 San Diego Association of Governments I-805 Imperial BRT Station \$1,673 \$269 19% ↑ TransNet - MC Grouped Projects for Bicycle and Pedestrian Facilities -SAN147 San Diego Association of Governments \$66,081 \$75,005 \$8,925 ↓ TransNet - BPNS; ↑ CPF; + CRP Bayshore Bikeway Grouped Projects for Bicycle and Pedestrian Facilities -SAN148 San Diego Association of Governments \$37,480 \$37,643 \$163 ↑ TransNet - BPNS Coastal Rail Trail **SAN153** San Diego Association of Governments The Inland Rail Trail \$87,135 \$915 ↓ TransNet - BPNS; + CRP \$88,050 **SAN163** San Diego Association of Governments Los Penasquitos Lagoon Bridge Replacement \$48,093 \$48,072 -\$21 ↓ TransNet - MC; ↓ TDA SAN164 San Diego Association of Governments N. Green Beach Bridge \$933 \$964 \$31 ↑ TransNet - MC Grouped Projects for Bicycle and Pedestrian Facilities - San SAN196 San Diego Association of Governments \$1,700 \$1,600 -\$100 ↓ TransNet - BPNS Diego River Trail ↑ Local Funds; ↓TDA; ↔ TransNet - MC and TDA between fiscal SAN199 \$220 \$220 \$0 San Diego Association of Governments Rose Canyon Bridge Replacements years SAN224 San Diego Association of Governments I-805/SR 94 Bus on Shoulder Demonstration Project \$30,900 \$30,900 \$0 Grouped Projects for Bicycle and Pedestrian Facilities - North ↑ TransNet - BPNS; ↑ ATP-R; ↑ SB1 - TIRCP; + CRP; ↔ RSTP SAN227 San Diego Association of Governments \$60.333 \$72.874 \$12.541 Park/Mid-City Bikeways between fiscal years Grouped Projects for Bicycle and Pedestrian Facilities -SAN228 \$53,345 \$64,699 \$11,354 San Diego Association of Governments ↑ TransNet - BPNS; ↓ TransNet - MC; ↑ Local Funds Uptown Bikeways SAN258 San Diego Association of Governments Central Mobility Hub \$42,938 \$42,921 -\$17 \downarrow Local Funds; \leftrightarrow Revised funding between fiscal years SAN260 North County Transit District **COASTER Train Sets** \$58,800 \$58.800 \$0

Table 1 - Summary of Changes Report (\$000) 2023 RTIP Amendment No. 5

LEGEND:
↑ Increase
↓ Reduce
↔ Revise
+ Add new

Project ID	Lead Agency	Project Title	Total Programmed Before	Total Programmed Revised	Cost Difference	Percent Change	↓ Reduce← Revise+ Add new	Change Description
SAN261	San Diego Association of Governments	Palomar Street Rail Grade Separation	\$7,000	\$7,000	\$0	0%	← Revised Trans	Net - MC between fiscal years
SAN262	San Diego Metropolitan Transit System	Low-Floor Light Rail Transit Vehicles	\$72,260	\$72,260	\$0	0%	↔ TransNet - M	C and RSTP between fiscal years
SAN264	San Diego Association of Governments	Regional Electric Vehicle Charging Incentive Program	\$8,000	\$14,800	\$6,800	85%	↑ TransNet - MC	: + Local Funds; ↔ CMAQ between fiscal years
SAN268	San Diego Association of Governments	Del Mar Bluffs V	\$77,999	\$77,999	\$0	0%	→ Revised fund	source
SAN275	San Diego Association of Governments	Pacific Coast Highway/Central Mobility Bikeway	\$3,496	\$7,314	\$3,818	109%	+ ATP-R; ↔ RSTF	between fiscal years
SAN285	San Diego Association of Governments	Blue Line and San Ysidro Mobility Hub	\$5,155	\$5,021	-\$134	-3%	↓ RSTP; ↑ Local	Funds
SAN287	San Diego Association of Governments	TDM Transit Equity Pilot	\$9,500	\$0	-\$9,500	-100%	Completing proje	ct; Funding moved to SAN11A
SAN289	San Diego Association of Governments	San Dieguito to Sorrento Valley Double-Track	\$0	\$155,218	\$155,218	N/A	New project; + \$1	.52m of TIRCP Cap & Trade
SAN291	San Diego Association of Governments	Clean Transit Advancement Campus - CTAC Planning	\$1,000	\$0	-\$1,000	-100%	Deleting project:	\$1m CPF funding, is programmed on MTS30
SAN294	San Diego Association of Governments	FACT Full Access and Coordinated Transportation - One-call One-click Transportation Access	\$0	\$240	\$240	N/A	New FACT ICAM-	funded project
SAN298	San Diego Association of Governments	Elfin Forest Recreational Reserve Visitor Access I	\$0	\$965	\$965	N/A	New Rec Trails pr	oject
SAN299	San Diego Association of Governments	SR 76 Roadway Straightening	\$0	\$2,000	\$2,000	N/A	New project per f	EY24 Program Budget
SAN300	San Diego Association of Governments	I-8/Willows Road Interchange Improvements	\$0	\$3,000	\$3,000	N/A	New project per f	EY24 Program Budget

Table 1 - Summary of Changes Report (\$000) 2023 RTIP Amendment No. 5

		2023	RTIP Amendm	ent No. 5			↑ Increase	
Project ID	Lead Agency	Project Title	Total Programmed Before	Total Programmed Revised	Cost Difference	Percent Change		Change Description
SAN301	San Diego Association of Governments	Central Mobility Hub and Connections	\$0	\$1,000	\$1,000	N/A	New project per	FY24 Program Budget
SAN302	San Diego Association of Governments	s Smart Corridors	\$0	\$600	\$600	N/A	New project per	FY24 Program Budget
SAN303	San Diego Association of Governments	active Transportation Planning and Programs	\$0	\$1,067	\$1,067	N/A	New project per	FY24 Program Budget
SAN304	San Diego Association of Governments	FACT - Vehicle Purchase	\$0	\$779	\$779	N/A	New FACT FTA 5	339-funded project
SB22	Solana Beach, City of	Lomas Santa Fe Drive Roadway and Corridor Improvements	\$0	\$8,400	\$8,400	N/A	New CPF project	
SM22	San Marcos, City of	South Santa Fe from Bosstick to Smilax #88179	\$7,199	\$7,424	\$225	3%	↑ Local Funds; ﴿	→ TransNet - LSI Carry Over between fiscal years
SM31	San Marcos, City of	San Marcos Creek Specific Plan - Discovery St. Widening and Flood Control Improvements #88265	\$12,347	\$13,529	\$1,182	10%	↑ Local Funds	
SM32	San Marcos, City of	Via Vera Cruz Bridge and Street Improvements #88264	\$40,214	\$41,467	\$1,253	3%	↑ Local Funds	
SM48	San Marcos, City of	San Marcos Creek Specific Plan: Creekside Drive and Pad Grading #88505	\$14,613	\$10,492	-\$4,121	-28%	↓ Local Funds	
SM56	San Marcos, City of	Bent Ave. Bridge and Improvements #88263	\$9,554	\$12,823	\$3,269	34%	↑ Local Funds	
SM62	San Marcos, City of	Annual Surface Seal Project #ST001	\$350	\$680	\$330	94%	↑ Local Funds	
SM64	San Marcos, City of	San Marcos Blvd. Reconstruction #ST005	\$11,600	\$11,601	\$1	1%	↑ TransNet - LSI	. ↓ TransNet - LSI Carry Over; ↑ Local Funds
SM67	San Marcos, City of	San Marcos Blvd. at Discovery Street Intersection Improvements #86002	\$3,425	\$3,525	\$100	3%	↑ Local Funds; ←	→ TransNet - LSI Carry Over between fiscal years

Table 1 - Summary of Changes Report (\$000) 2023 RTIP Amendment No. 5

↑ Increase ↓ Reduce \leftrightarrow Revise **Total Programmed** Total Programmed Cost Difference + Add new Project ID **Lead Agency Project Title Change Description** Before Revised Change \$120 ↑ Local Funds; ↔ TransNet - LSI Carry Over between fiscal years SM68 San Marcos, City of Traffic Management System Enhancement #88532 \$2,626 \$2,746 SM72 San Marcos, City of Annual Surface Seal Project FY24-FY27 #ST011 \$10,000 \$10,000 \$0 ↓ TransNet - LSI; ↑ TransNet - LSI Carry Over SM74 \$2,500 \$0 San Marcos, City of Olive Street Bridge #ST012 \$2,500 ↓ TransNet - LSI; ↑ TransNet - LSI Carry Over V07 Various Agencies **Biological Mitigation Program** \$458,000 \$462,000 \$4,000 ↑ Local Funds; ↔ TransNet - REMP between fiscal years V08 Various Agencies Regional Habitat Conservation Fund \$77,961 \$77,961 \$0 ↑ TransNet - LEMP; ↓ TransNet - REMP Grouped Projects for TransNet Smart Growth Incentive V10 Various Agencies \$40,036 \$39,285 -\$751 ↑ TransNet - LSI; ↓ TransNet - SGIP; ↓ Local Funds Program ↑ TransNet - Border; ↑ TransNet - MC; ↑ Other Fed - TIFIA; ↑ SB1 V11 Various Agencies \$997,969 \$1,052,770 \$54,801 State Route 11 - TCEP; ↓ Local Funds V12 \$42,199 \$46,902 \$4,703 Various Agencies Grouped Projects for Bicycle and Pedestrian Facilities. ↓ TransNet - BPNS; ↑ ATP-R; ↑ Local Funds; + TDA -Bicycles Grouped Projects for Bicycle and pedestrian facilities - Active ↑ TransNet - BPNS; ↓ TransNet - LSI; ↑ ATP - R; ↑ ATP - S; ↑ Local V14 Various Agencies \$86,324 \$108,709 \$22,385 26% Transportation Program (ATP) Funds Grouped Projects for Bicycle and pedestrian facilities funded V17 Various Agencies \$4,778 \$4,616 -\$162 ↓ Local Funds; ↓ TDA with TransNet Active Transportation Grant Program (ATGP) V18 \$42,811 \$43,380 \$569 Various Agencies I-5/Voigt Drive Improvements ↑ TransNet - MC V20 Various Agencies Grouped Projects for Engineering - Complete Corridor Studies \$43,267 \$34,249 -\$9,018 ↑ TransNet - MC; ↓ RSTP; Deleted SAN288

↑ Increase

Table 1 - Summary of Changes Report (\$000) 2023 RTIP Amendment No. 5

Project ID Lead Agency Project Title Total Programmed Total Programmed Cost Difference Change Change Description

Total Programmed Total Programmed Cost Difference Change Change Description Change Description

Abbreviation	Fund Type
ATP-R	Active Transportation Program - Regional
ATP-S	Active Transportation Program - Statewide
BIP/CBI	Border Infrastructure Program/Corridors and Borders Infrastructure Program
Coastal Conservancy	California State Coastal Conservany Grant Program
CRP	Carbon Reduction Program
Fed Disc CPF - Transit Infra	Community Project Earmark Funds
Fed Disc CPF - Highway Infra	Community Project Earmark Funds
FRA PRIAA	Federal Railroad Administration - Passenger Rail Investment and Improvement Act
FTA 5307	Federal Transit Administration Urbanized Area Formula Program
FTA 5337	Federal Transit Administration State of Good Repair Grant Program
FTA 5339	Federal Transit Administration Bus and Bus Facilitites Grant Program
HBP	Highway Bridge Program under SAFETEA-LU
HSIP	Highway Safety Improvement Program
ICAM	Innovative Coordinated Access and Mobility Grants
NHPP	National Highway Performance Program
Local Funds	Funds available from other sources such as developer fees, fare revenue or general fund
RTP	Recreational Trails Program
RSTP	Regional Surface Transportation Block Grant
TDA - Bike	Transportation Development Act for Bicycles
SB1 - LPP	Senate Bill 1 - Local Partnership Program
SB1 - TCEP	Senate Bill 1 - Trade Corridor Enhancement Program
SB1 - TIRCP	Senate Bill 1 - Tranist and Intercity Rail Capital Program
STA	State Transit Assistance
TDA	Transportation Development Act
TIFIA	Transportation Infrastructure Finance and Innovation Act
Toll Credits	Local funds that can be used to match federal funds
TransNet - Border	Prop A Extension - Border
TransNet - BPNS	Prop A Extension - Bicycle, Pedestrian and Neighborhood Safety Program
TransNet - LEMP	Prop A Extension - Local Environmental Mitigation Program
TransNet - LSI	Prop A Extension - Local System Improvements
TransNet - MC	Prop A Extension - Major Corridors
TransNet - REMP	Prop A Extension - Regional Environmental Mitigation Program
TransNet - SGIP	Prop A Extension - Smart Growth Incentive Program

Table 2

2023 Regional Transportation Improvement Program Amendment No. 5 San Diego Region (in \$000s)

Caltrans

MPO ID: CAL09D RTIP #:23-05 Interstate 5 and 805 - Convert HOV lanes to Express lanes. RTP REF: CC046 Project Title: SANDAG ID: 1200514, Project Description: Interstate 5, Interstate 805 - Construct infrastructure to convert HOV 1200515, 1280517 lanes to Express lanes on I-805 from SR-52 to the I-5/I805 merge and on I-5/I805 merge to SR-78. Revise Fund Source Change Reason: Capacity Status:NCI RT:5 Exempt Category: Safety - Non signalization traffic control and operating Est Total Cost: \$170,150 TOTAL **PRIOR** FUTURE RW CON 22/23 23/24 24/25 25/26 26/27 \$6.250 \$800 \$1,425 \$1,100 \$2,925 \$2,250 \$4,000 TransNet - MC \$0 \$3,250 \$(3,000) \$(250) TransNet - MC AC \$17,590 CMAQ \$17,590 \$17,590 \$47,060 RSTP \$47,060 \$12,425 \$34,635 \$18,350 \$80,900 \$17,100 \$1,250 \$80,900 STIP-RIP AC \$99,250 \$170,150 \$149,550 **TOTAL** \$4,050 \$15,350 \$(250) \$31,440 \$116,635 \$2,925 \$19,350 \$1,250 PROJECT LAST AMENDED 23-00 PRIOR **TOTAL FUTURE** PΕ RW CON 22/23 23/24 24/25 25/26 26/27 \$6,250 \$800 \$1,425 \$1,100 \$2,925 \$2,250 \$4,000 TransNet - MC TransNet - MC AC \$0 \$3,250 \$(3,000) \$(250) \$5,500 \$5,500 **CMAQ** \$5,500 RSTP \$59,150 \$15,000 \$44,150 \$59,150 \$99,250 \$18,350 \$80,900 \$1,250 \$80,900 STIP-RIP AC \$17,100 TOTAL \$170,150 \$126,150 \$2,925 \$149,550 \$4,050 \$15,350 \$(250) \$21,925 \$19,350 \$1,250

MPO ID: CAL18B										RTIP #:	23-05		
Project Title:	I-15 Managed	Lanes- So	outh Segm	ent and M	ira Mesa	Transit Ce	nter		NO: 0815				
	from SR 52 to I-15 construct managed lanes, south segment including Direct Access Ramps and BRT Station: construct auxiliary lane along northbound I-15 from Pomerado Rd. overcrossing to Carroll Canyon Rd. overcrossing, construct transit center at Miramar College near Hillery Dr.									PPNO: 0672G RTP REF: A-9 (2007) SANDAG ID: 1201501, 1201506, 1201518, 1201520			
Change Reason:	Increase fund	ing, Revise	e funding b	etween fis	cal years								
RT:15 Capac	city Status:CI	Exem	ot Category	y:Non-Exe	mpt								
Est Total Cost: \$395,	,529	0	pen to Tra	ffic: Jun 20)11								
	TOTAL	PRIOR	22/23	23/24	24/25	25/26	26/27	FUTURE	PE	RW	CON		
TransNet - MC	\$80,393	\$78,482	\$789	\$863	\$259				\$36,205	\$13,674	\$30,514		
CMAQ	\$11,744	\$11,744							\$11,744				
Prop 1B - CMIA	\$288,972	\$288,972									\$288,972		
STIP-RIP NHS	\$8,853	\$8,853							\$8,853				
STIP-RIP State Cash	\$1,147	\$1,147							\$1,147				
Local Funds	\$4,420	\$4,420								\$692	\$3,728		
TOTAL	\$395,529	\$393,618	\$789	\$863	\$259				\$57,949	\$14,366	\$323,214		
PROJECT LAST AM	ENDED 23-00)											
	TOTAL	PRIOR	22/23	23/24	24/25	25/26	26/27	FUTURE	PE	RW	CON		
TransNet - MC	\$80,173	\$79,516	\$430	\$227					\$36,261	\$14,202	\$29,710		
CMAQ	\$11,744	\$11,744							\$11,744				
Prop 1B - CMIA	\$288,972	\$288,972									\$288,972		
STIP-RIP NHS	\$8,853	\$8,853							\$8,853				
STIP-RIP State Cash	\$1,147	\$1,147							\$1,147				
Local Funds	\$4,420	\$4,420								\$692	\$3,728		
TOTAL	\$395,309	\$394,652	\$430	\$227					\$58,005	\$14,894	\$322,410		

Caltrans

MPO ID: CAL26 RTIP #:23-05

Project Title: State Route 52 Freeway (E&F)

Project Description: In San Diego, Santee and Lakeside, from SR 125 to Cuyamaca Street to SR 67 - construct 4 lane freeway. Toll Credits will be used to match

federal funds for the CON phase

EA NO: 010611 PPNO: 0260 RTP REF: T-5

SANDAG ID: 1205203 EARMARK NO: CA424/604,

HPP 1134/2735

Change Reason: Revise funding between fiscal years

RT:52 Capacity Status:CI Exempt Category:Non-Exempt

Est Total Cost: \$460,509 Open to Traffic: Mar 2011

	TOTAL	PRIOR	22/23	23/24	24/25	25/26	26/27	FUTURE	PE	RW	CON
TransNet - H	\$44,945	\$44,945		20/2-1	24/20	20,20	20/21		\$671	\$44,274	
TransNet - MC	\$65,029	\$64,673	\$79	\$277					\$14,007	\$31,954	\$19,068
DEMO	\$2,234	\$2,234								\$2,234	
HPP	\$10,409	\$10,409									\$10,409
RSTP	\$54,738	\$53,238					\$1,500		\$110	\$24,426	\$30,202
TCSP	\$1,228	\$1,228								\$1,228	
STIP-IIP NHS	\$3,010	\$3,010							\$2,125	\$885	
STIP-IIP State Cash	\$5,355	\$5,355							\$4,732	\$623	
STIP-RIP NHS	\$26,558	\$26,558							\$5,848	\$20,710	
STIP-RIP Prior NHS	\$16,375	\$16,375								\$16,375	
STIP-RIP Prior State Cash	\$802	\$802								\$802	
STIP-RIP State Cash	\$177,501	\$177,501							\$10,825	\$19,274	\$147,402
TCRP	\$43,700	\$43,700								\$43,700	
Local Funds	\$233	\$233								\$233	
TOTAL	\$452,117	\$450,261	\$79	\$277			\$1,500		\$38,318	\$206,718	\$207,081

^{*} State contributed \$8.392M in additional funds outside of the RTIP

PROJECT LAST AMENI	DED 23-0	0									
	TOTAL	PRIOR	22/23	23/24	24/25	25/26	26/27	FUTURE	PE	RW	CON
TransNet - H	\$44,945	\$44,945							\$671	\$44,274	
TransNet - MC	\$65,029	\$64,752	\$277						\$14,007	\$31,954	\$19,068
DEMO	\$2,234	\$2,234								\$2,234	
HPP	\$10,409	\$10,409									\$10,409
RSTP	\$54,738	\$53,238		\$1,500					\$95	\$24,421	\$30,222
TCSP	\$1,228	\$1,228								\$1,228	
STIP-IIP NHS	\$3,010	\$3,010							\$2,125	\$885	
STIP-IIP State Cash	\$5,355	\$5,355							\$4,732	\$623	
STIP-RIP NHS	\$26,558	\$26,558							\$5,848	\$20,710	
STIP-RIP Prior NHS	\$16,375	\$16,375								\$16,375	
STIP-RIP Prior State Cash	\$802	\$802								\$802	
STIP-RIP State Cash	\$177,501	\$177,501							\$10,825	\$19,274	\$147,402
TCRP	\$43,700	\$43,700								\$43,700	
Local Funds	\$233	\$233								\$233	
TOTAL	\$452,117	\$450,340	\$277	\$1,500					\$38,303	\$206,713	\$207,101

MPO ID: CAL67										RTIP #:23	3-05	
Project Title:	State Route 9	4 Transit F	Priority Lar	nes (I-5 to I	l-805)				NO: 28710			
Project Description:	Feasibility stu	San Diego on SR 94 between I-805 and I-5 - Environmental and sibility studies for transit priority lanes and transit priority lanes direct nectors to I-805. Post Miles 1.4/4.4 PPNO: T0770 RTP REF: A-5 (2019) SANDAG ID: 1280508, 1280518										
Change Reason: Revise funding between fiscal years												
RT:94 Capac												
Est Total Cost: \$22,	100											
	TOTAL	PRIOR	22/23	23/24	24/25	25/26	26/27	FUTURE	PE	RW	CON	
TransNet - MC	\$12,100	\$11,300	\$266	\$533	\$1				\$12,100			
TCRP	\$10,000	\$10,000							\$10,000			
TOTAL	\$22,100	\$21,300	\$266	\$533	\$1				\$22,100			
PROJECT LAST AM	MENDED 23-01											
	TOTAL	PRIOR	22/23	23/24	24/25	25/26	26/27	FUTURE	PE	RW	CON	
TransNet - MC	\$12,100	\$11,300	\$708	\$92					\$12,100			
TCRP	\$10,000	\$10,000							\$10,000			
TOTAL	\$22,100	\$21,300	\$708	\$92					\$22,100			

Caltrans											
MPO ID: CAL68										RTIP #:23	3-05
Project Title: S	R 94/125 In	terchange	and Arteria	al Operatio	nal Impro	vements			NO: 1466	5	
2 S fr L e	nterchange of a lin San Die Street Under om Spring Sundercrossin astbound Sl	ego Count crossing to Street Und g. Design R 94 direc	y in and ne o Kenwood lercrossing and Right- t connector	ear La Mes Drive Und to 0.1 mile Of-Way of	a on Rout lercrossing north of I	e 94 from g and on F Murray Dri	Spring Route 12	R1	PNO: 0356 FP REF: CC ANDAG ID:		2021)
	evise fundin	×	n fiscal yea	rs							
RT:94 Capaci	ty Status:CI	Exem	pt Categor	y:Non-Exe	mpt						
Est Total Cost: \$34,24	.0	(Open to Tra	iffic: Feb 2	025						
	TOTAL	PRIOR	22/23	23/24	24/25	25/26	26/27	FUTURE	PE	RW	CON
TransNet - MC	\$3,914	\$2,045	\$29	\$877	\$574	\$389			\$2,053	\$1,861	
RSTP	\$6,000	\$4,000	\$2,000						\$1,673	\$4,327	
SB1 - LPP Formula	\$4,000	\$4,000								\$4,000	
STIP-RIP AC	\$13,948	\$7,948	\$6,000						\$13,948		
State Cash	\$26	\$26								\$26	
TCRP	\$6,352	\$6,352							\$5,000	\$1,352	
TOTAL	\$34,240	\$24,371	\$8,029	\$877	\$574	\$389			\$22,674	\$11,566	
PROJECT LAST AME	NDED 23-00)									
	TOTAL	PRIOR	22/23	23/24	24/25	25/26	26/27	FUTURE	PE	RW	CON
TransNet - MC	\$3,914	\$3,413	\$434	\$67					\$2,053	\$1,861	
RSTP	\$6,000	\$4,000	\$2,000						\$1,673	\$4,327	
SB1 - LPP Formula	\$4,000	\$4,000								\$4,000	
STIP-RIP AC	\$13,948	\$7,948	\$6,000						\$13,948		
State Cash	\$26	\$26								\$26	
TCRP	\$6,352	\$6,352							\$5,000	\$1,352	
TOTAL	\$34,240	\$25,739	\$8,434	\$67					\$22,674	\$11,566	

MPO ID: CAL78B										RTIP#	23-05
Project Title:	I-805 HOV/Ma	anaged La	nes - North	1				EA	NO: 08163	, 2T200	, 2T330
	On I-805 from I-805/SR 52 s managed lan Vehicle (HOV facing Direct 23.7-27.6	separation es; design ') lane in th	- prelimina and constr ne median	ry enginee ruct Phase in each dir	ering for co 1 - one H ection inc	onstruction ligh Occup luding the	n of pancy south	RT SA	NO: 0732 P REF: A-5 NDAG ID: 1 30511	` '	
Change Reason:	Reduce fundi	ng, Revise	funding be	etween fisc	cal years						
RT:805 Capac	city Status:CI	Exemp	ot Category	/:Non-Exe	mpt						
Est Total Cost: \$123,	,693	0	pen to Tra	ffic: Sep 20	016						
	TOTAL	PRIOR	22/23	23/24	24/25	25/26	26/27	FUTURE	PE	RW	CON
TransNet - MC	\$18,052	\$13,874	\$3,801	\$377					\$11,751	\$511	\$5,790
CMAQ	\$61,870	\$61,870							\$1,000		\$60,870
RSTP	\$1,775	\$1,775							\$1,775		
Prop 1B - CMIA	\$40,638	\$40,638									\$40,638
Prop 1B - SLPP	\$1,358	\$1,358									\$1,358
TOTAL	\$123,693	\$119,515	\$3,801	\$377					\$14,526	\$511	\$108,656
PROJECT LAST AMI	ENDED 23-02	2									
	TOTAL	PRIOR	22/23	23/24	24/25	25/26	26/27	FUTURE	PE	RW	CON
TransNet - MC	\$18,796	\$17,275	\$465	\$295	\$761				\$11,877	\$515	\$6,404
CMAQ	\$61,870	\$61,870							\$1,000		\$60,870
RSTP	\$1,775	\$1,775							\$1,775		
Prop 1B - CMIA	\$40,638	\$40,638									\$40,638
Prop 1B - SLPP	\$1,358	\$1,358									\$1,358
TOTAL	\$124,437	\$122,916	\$465	\$295	\$761				\$14,652	\$515	\$109,270

Calt	rans
------	------

MPO ID: CAL78C										RTIP #:	23-05
Project Title:	I-805 HOV/Ma	anaged La	nes - Sout	h					NO: 08161		
	I-805 Freewa Chula Vista, a design and co median of I-8 station at Pale northbound I- design and co Street to Plaz direction from from I-805 to	and Nation onstruct 2 l 05 includin omar Stree 805 from (onstruct on a Bouleva i Hilltop Dr	al City fron High Occu ig a Direct et; design a Grove Stre ie auxiliary rd in Natio	m Palomar pancy Veh Access Ra and constri et to 16th a lane on sa nal City; de	Street to iicle (HOVamp (DAFuct one au Street in Nouthboundesign one	State Rou () lanes in () and a trustiliary larustional Country () l-805 froud HOV lane	tte 94; the ansit ne on ity; m 20th e in each	o, RT SA	NO: 0730A P REF: A-5 NDAG ID: 1880514, 1280	(2019) 1280501	,
Change Reason:	Increase fund	ing, Revise	e funding b	etween pl	nases						
RT:805 Capac	city Status:CI	Exemp	ot Category	y:Non-Exe	mpt						
Est Total Cost: \$227,	,604	0	pen to Tra	ffic: Phase	1: Feb 20	016 Ph	ase 2: Ja	an 2017			
	TOTAL	PRIOR	22/23	23/24	24/25	25/26	26/27	FUTURE	PE	RW	CON
TransNet - MC	\$159,543	\$150,725	\$8,743	\$73	\$1				\$117,566	\$4,737	\$37,240
IM	\$975	\$975							\$975		
RSTP	\$9,661	\$9,661							\$9,661		
Prop 1B - CMIA	\$56,763	\$56,763									\$56,763
SHOPP (AC)-Misc	\$82	\$82								\$82	
Local Funds	\$580	\$580							\$180		\$400
TOTAL	\$227,604	\$218,786	\$8,743	\$73	\$1				\$128,382	\$4,819	\$94,403
PROJECT LAST AM	ENDED 23-00)									
	TOTAL	PRIOR	22/23	23/24	24/25	25/26	26/27	FUTURE	PE	RW	CON
TransNet - MC	\$159,266	\$158,730	\$536						\$56,546	\$8,565	\$94,155
TransNet - Transit	\$42	\$42							\$42		
IM	\$975	\$975							\$975		
RSTP	\$9,661	\$9,661							\$9,661		
Prop 1B - CMIA	\$56,763	\$56,763									\$56,763
SHOPP (AC)-Misc	\$82	\$82								\$82	
Local Funds	\$580	\$580							\$180		\$400
		\$226,833	\$536						\$67,404	\$8,647	\$151,318

Caltrans

MPO ID: CAL78D RTIP #:23-05

Project Title: I-805 South Soundwalls - Unit 1

EA NO: 2T260, 43018, 2T343

Project Description: Palomar to SR 54 - construct soundwalls (phase 1 and 2) and design Sweetwater River Bridge improvements.. Toll Credits will be used to

RTP REF: A-5 (2019) SANDAG ID: 1280515

match federal funds for the PE phase, ROW phase, and the CON phase

EARMARK NO: CA643;

CA604

Change Reason: Revise funding between fiscal years, Revise funding between phases

RT:805 Capacity Status:NCI Exempt Category:Other - Noise attenuation

Est Total Cost: \$113,810

	TOTAL	PRIOR	22/23	23/24	24/25	25/26	26/27	FUTURE	PE	RW	CON
TransNet - MC	\$14,388	\$5,535	\$2,283	\$3,332	\$1,413	\$1,641	\$97	\$87	\$6,111	\$549	\$7,728
TransNet - MC AC	\$0		\$28,000	\$(9,500)	\$(4,000)	\$(7,000)	\$(7,500)				
HPP Conversion	\$1,080		\$1,080								\$1,080
RSTP	\$43,993	\$31,993	\$12,000						\$14,961	\$2,402	\$26,630
RSTP - Conversion	\$28,000			\$9,500	\$4,000	\$7,000	\$7,500				\$28,000
TOTAL	\$87,461	\$37,528	\$43,363	\$3,332	\$1,413	\$1,641	\$97	\$87	\$21,072	\$2,951	\$63,438

^{*} SHOPP funding for Sweetwater Bridge Construction is programmed on CAL484 - \$23.4M

			- 1 - 3 -								
PROJECT LAST AMEND	DED 23-0	1									
	TOTAL	PRIOR	22/23	23/24	24/25	25/26	26/27	FUTURE	PE	RW	CON
TransNet - MC	\$14,388	\$5,535	\$3,154	\$2,442	\$1,390	\$1,655	\$110	\$102	\$6,039	\$549	\$7,800
TransNet - MC AC	\$0		\$28,000	\$(9,500)	\$(14,500)	\$(3,200)	\$(800)				
HPP Conversion	\$1,080		\$1,080								\$1,080
RSTP	\$43,993	\$31,993	\$12,000						\$14,961	\$2,402	\$26,630
RSTP - Conversion	\$28,000			\$9,500	\$14,500	\$3,200	\$800				\$28,000
TOTAL	\$87,461	\$37,528	\$44,234	\$2,442	\$1,390	\$1,655	\$110	\$102	\$21,000	\$2,951	\$63,510

Ca	Itra	ns
----	------	----

MPO ID: CAL105										RTIP #:2	23-05
Project Title:	Grouped Proje	ects for Hi	ighway Sat	fety Impro	vement - I	HSIP Progr	am				
Project Description:	Projects are of Tables 2 and non-federal-a devices and of intersection simarking demolighting impro	3 categorid system perating a gnalization on stration.	ies - railroa roads, sho assistance on projects , truck clim	ad/highwa oulder imp other thar at individu abing lanes	y crossing rovements n signaliza nal interse s outside t	, safer s, traffic co tion projec ctions, pav	ntrol ts, ement				
Change Reason:	Increase fund		omorgono.	y traon par	.010.0						
	acity Status:NCI		pt Categor	v:Safety -	Safety Im	nrovement	Progran	า			
, Oupa	conty ottataon to.	LACIII	pi Calegoi	y.Gaicty -	Carcty III	provernerii	. i rogran	1			
Est Total Cost: \$23		LXCIII	pt Categor	y.oaicty -	OalCty III	provernem	. i rogian				
		PRIOR	22/23	23/24	24/25	25/26	26/27	FUTURE	PE	RW	CON
	,530								PE	RW	
Est Total Cost: \$23	,530 TOTAL	PRIOR	22/23	23/24	24/25	25/26			PE	RW	CON \$21,868 \$1,662
Est Total Cost: \$23	,530 TOTAL \$21,868	PRIOR \$2,475	22/23 \$5,471	23/24 \$2,757	24/25 \$3,381	25/26 \$7,783			PE	RW	\$21,868
Est Total Cost: \$23, HSIP Local Funds TOTAL	,530 TOTAL \$21,868 \$1,662 \$23,530	PRIOR \$2,475 \$94 \$2,569	22/23 \$5,471 \$252	23/24 \$2,757 \$212	24/25 \$3,381 \$331	25/26 \$7,783 \$772			PE	RW	\$21,868 \$1,662
Est Total Cost: \$23, HSIP Local Funds TOTAL	,530 TOTAL \$21,868 \$1,662 \$23,530	PRIOR \$2,475 \$94 \$2,569	22/23 \$5,471 \$252	23/24 \$2,757 \$212	24/25 \$3,381 \$331	25/26 \$7,783 \$772			PE PE	RW	\$21,868 \$1,662
Est Total Cost: \$23, HSIP Local Funds TOTAL	,530 TOTAL \$21,868 \$1,662 \$23,530 MENDED 23-02	PRIOR \$2,475 \$94 \$2,569	22/23 \$5,471 \$252 \$5,723	23/24 \$2,757 \$212 \$2,969	24/25 \$3,381 \$331 \$3,712	25/26 \$7,783 \$772 \$8,555	26/27	FUTURE			\$21,868 \$1,662 \$23,530
Est Total Cost: \$23 HSIP Local Funds TOTAL PROJECT LAST AN	,530 TOTAL \$21,868 \$1,662 \$23,530 MENDED 23-02 TOTAL	PRIOR \$2,475 \$94 \$2,569 PRIOR	22/23 \$5,471 \$252 \$5,723	23/24 \$2,757 \$212 \$2,969	24/25 \$3,381 \$331 \$3,712	25/26 \$7,783 \$772 \$8,555	26/27	FUTURE			\$21,868 \$1,662 \$23,530 CON

COMPLETED

							<u> UNIPL</u>				
MPO ID: CAL107										RTIP #:2	23-05
Project Title:	I-15 Operation	nal Improv	ements						NO: 4310	5	
	Point location from Main St Operational I funds for the	reet to Har mproveme	bor Drive (nts.)Toll C	RT	NO: 1417 P REF: GN RMARK N		/618				
Change Reason:	Complete pro	ject									
RT:15 Capac	ity Status:NC	Exem	pt Categor	y:Safety -	Railroad/h	nighway cr	ossing				
Est Total Cost: \$124,	,395										
	TOTAL	PRIOR	22/23	23/24	24/25	25/26	26/27	FUTURE	PE	RW	CON
HPP	\$800	\$800							\$800		
Local Funds	\$26,595	\$26,595							\$13,485	\$13,110	
TOTAL	\$27,395	\$27,395							\$14,285	\$13,110	
PROJECT LAST AM	ENDED 21-30)									
	TOTAL	PRIOR	22/23	23/24	24/25	25/26	26/27	FUTURE	PE	RW	CON
CBI	\$3,800	\$3,800							\$3,800		
HPP	\$800	\$800							\$800		
Local Funds	\$26,595	\$26,595							\$13,485	\$13,110	
TOTAL	\$31,195	\$31,195							\$18,085	\$13,110	

MPO ID: CAL277										RTIP #:23	-05
Project Title:	I-15/SR 78 M	L Connec	tors						NO: 2T240		
Project Description:	SR-78 from F to R31.56 - p SR-78 and ea operational in	reliminary astbound	engineerir SR-78 to s	ng for north	nbound I-	15 to westh	oound		P REF: CC0 NDAG ID: 1:	` '	
Change Reason:	Revise fundin	g betwee	n fiscal yea	ars							
RT:15 Capa	city Status:CI	Exen	npt Categor	ry:Non-Exe	empt						
Est Total Cost: \$340	,000	(Open to Tra	affic: Oct 2	027						
	TOTAL	PRIOR	22/23	23/24	24/25	25/26	26/27	FUTURE	PE	RW	CON
TransNet - MC	\$4,907	\$1,000	\$158	\$324	\$598	\$1,175	\$1,632	\$20	\$4,907		
CMAQ	\$0										
RSTP	\$12,030				\$12,030				\$12,030		
SB1 - LPP Formula	\$4,000					\$4,000			\$4,000		
STIP-RIP AC	\$12,000	\$7,000	\$5,000						\$12,000		
TOTAL	\$32,937	\$8,000	\$5,158	\$324	\$12,628	\$5,175	\$1,632	\$20	\$32,937		
PROJECT LAST AM	IENDED 23-00)									
	TOTAL	PRIOR	22/23	23/24	24/25	25/26	26/27	FUTURE	PE	RW	CON
TransNet - MC	\$4,907	\$1,010	\$660	\$1,034	\$697	\$1,506			\$4,907		
CMAQ	\$6,090		\$6,090						\$6,090		
RSTP	\$5,940				\$5,940				\$5,940		
SB1 - LPP Formula	\$4,000		\$4,000						\$4,000		
OTID DID AO	\$12,000	\$7,000	\$5,000						\$12,000		
STIP-RIP AC											

MPO ID: CAL277	A									RTIP #:23	3-05
Project Title:	I-5 HOV/SR 7	8 Connec	tor					RTI	P REF: CCC	64 (2021))
Project Description	In Oceanside begins at 0 er for high-occup I-5	nds at 2 -	environme	ntal studie	s and pre	liminary er	ngineerin	g	NDAG ID: 1	207803	
Change Reason:	Revise funding	g betweer	n fiscal yea	ars							
RT:78 Capa	acity Status:NCI	Exem	pt Categoi	y:Other -	Engineeri	ing studies					
Est Total Cost: \$16	5,118										
	TOTAL	PRIOR	22/23	23/24	24/25	25/26	26/27	FUTURE	PE	RW	CON
TransNet - MC	\$12,706	\$2,627	\$721	\$3,045	\$3,026	\$1,556	\$898	\$833	\$12,706		
RSTP	\$3,412			\$3,412					\$3,412		
TOTAL	\$16,118	\$2,627	\$721	\$6,457	\$3,026	\$1,556	\$898	\$833	\$16,118		
PROJECT LAST A	MENDED 23-00										
	TOTAL	PRIOR	22/23	23/24	24/25	25/26	26/27	FUTURE	PE	RW	CON
TransNet - MC	\$12,706	\$2,627	\$2,463	\$3,124	\$2,086	\$2,406			\$12,706		
RSTP	\$3,412			\$3,412					\$3,412		
TOTAL	\$16,118	\$2,627	\$2.463	\$6.536	\$2.086	\$2.406			\$16.118		

MPO ID: CAL278										RTIP #:23	-05
Project Title:	SR78 HOV/Ma	anaged La	anes						NO: 2T241		
Project Description:	SR 78 from I- environmenta vehicle/manag for the PE pha	l studies a ged lanes	and prelim	(20 SA	P REF: CC0 21) NDAG ID: 1:)7804		7				
Change Reason:	Increase fund	ing, Revis	e funding	between fi	scal years	3					
RT:78 Capac	city Status:NCI	Exem	pt Catego	ry:Other -	Engineer	ing studies	3				
Est Total Cost: \$40,0	683										
	TOTAL	PRIOR	22/23	23/24	24/25	25/26	26/27	FUTURE	PE	RW	CON
TransNet - MC	\$9,662	\$1,677	\$22	\$2,568	\$2,646	\$1,800	\$275	\$674	\$9,662		
CMAQ	\$22,021			\$6,000	\$5,000	\$11,021			\$22,021		
RSTP	\$4,000	\$4,000							\$4,000		
SB1 - LPP Formula	\$5,000			\$5,000					\$5,000		
TOTAL	\$40,683	\$5,677	\$22	\$13,568	\$7,646	\$12,821	\$275	\$674	\$40,683		
PROJECT LAST AM	MENDED 23-01							,			
	TOTAL	PRIOR	22/23	23/24	24/25	25/26	26/27	FUTURE	PE	RW	CON
TransNet - MC	\$9,651	\$2,200	\$1,052	\$1,000	\$3,000	\$1,000	\$1,399		\$9,651		
CMAQ	\$22,021		\$4,000	\$6,000	\$5,000	\$7,021			\$22,021		
RSTP	\$4,000	\$4,000							\$4,000		
SB1 - LPP Formula	\$5,000			\$5,000					\$5,000		
TOTAL	\$40,672	\$6,200	\$5,052	\$12,000	\$8,000	\$8,021	\$1,399		\$40,672		

MPO ID: CAL536										RTIP #:23	-05
Project Title: SI	R-52 Operat	ional Imp	rovements					EA	NO: 43012		
m fr	R 52 from I- iles) - opera om Mast Bo anto Road	itional imp	rovements	RT	NO: 1351 P REF: T-3 NDAG ID: 1	` '					
Change Reason: In	crease fund	ing, Revis	e funding	between fi	scal years						
RT:52 Capacit	y Status:Cl	Exem	pt Categoi	ry:Non-Exe	empt						
Est Total Cost: \$45,000	0	C	Open to Tra	affic: Sep 2	2024						
	TOTAL	PRIOR	22/23	23/24	24/25	25/26	26/27	FUTURE	PE	RW	CON
TransNet - MC	\$3,000		\$55	\$70	\$103	\$2,772			\$3,000		
SB1 - LPP Formula	\$3,000					\$3,000			\$3,000		
Local Funds	\$6,070	\$3,084	\$2,986						\$6,070		
TOTAL	\$12,070	\$3,084	\$3,041	\$70	\$103	\$5,772			\$12,070		
PROJECT LAST AMEI	NDED 23-00)									
	TOTAL	PRIOR	22/23	23/24	24/25	25/26	26/27	FUTURE	PE	RW	CON
TransNet - MC	\$3,000		\$80	\$1,541	\$1,205	\$174			\$3,000		
SB1 - LPP Formula	\$3,000	\$3,000							\$3,000		
Local Funds	\$6,000	\$3,084	\$2,916						\$6,000		
TOTAL	\$12,000	\$6,084	\$2,996	\$1,541	\$1,205	\$174			\$12,000		

MPO ID: CAL538										RTIP #:23	3-05
Project Title: Project Description:	SR 67 Improv SR 67 from M begins at 5.4 Highland Vall miles) - environ facility along the PE phase	Mapleview ends at 2 ey/Dye Ro onmental : SR 67. To	1.4 (14.8 m pad Milepo studies and	niles) - SR6 st begins a d prelimina	67 from Ma at 5.4 ends ry engine	apleview 9 at 21.4 (ering for a	Street to 14.8 four lane	SA	P REF: CC0 NDAG ID: 1:	` ')
Change Reason:	Revise fundin		n fiscal vea	rs							
	city Status:NCI		pt Categor		Engineerir	na studies					
Est Total Cost: \$35.0			P.1 P.1 S 1		9	9					
. ,	TOTAL	PRIOR	22/23	23/24	24/25	25/26	26/27	FUTURE	PE	RW	COI
TransNet - MC	\$832	\$17	\$171	\$419	\$199	\$26			\$832		
RSTP	\$11,125	\$6,000	\$1,082	\$4,043					\$11,125		
SB1 - LPP Formula	\$4,043		\$4,043						\$4,043		
TOTAL	\$16,000	\$6,017	\$5,296	\$4,462	\$199	\$26			\$16,000		
PROJECT LAST AM	1ENDED 23-00)									
	TOTAL	PRIOR	22/23	23/24	24/25	25/26	26/27	FUTURE	PE	RW	CON
TransNet - MC	\$832	\$200	\$400	\$232					\$832		
RSTP	\$11,125	\$6,000	\$5,125						\$11,125		
SB1 - LPP Formula	\$4,043		\$4,043						\$4,043		
	\$16,000	\$6,200	\$9,568	\$232					\$16,000		

MPO ID: CAL571										RTIP #:23	3-05
Project Title: I-8	305 Transit	Priority La	nes (SR 9	94 to SR 5	2)				NO: 2T371		
	n I-805 fron R-94 and S					•		CC	P REF: :019/CC020 NDAG ID: 1	•	(021)
Change Reason: R	evise Fund	Source, R	evise fund	ling betwe	en fiscal y	ears					
RT:805 Capacity	Status:NC	I Exem	pt Catego	ry:Other	- Engineer	ing studies	3				
Est Total Cost: \$30,00	0										
	TOTAL	PRIOR	22/23	23/24	24/25	25/26	26/27	FUTURE	PE	RW	CON
TransNet - MC	\$24,000			\$3,801	\$5,362	\$5,689	\$5,597	\$3,551	\$24,000		
RSTP	\$6,000			\$6,000					\$6,000		
TOTAL	\$30,000			\$9,801	\$5,362	\$5,689	\$5,597	\$3,551	\$30,000		
PROJECT LAST AMEI	NDED 23-00)									
	TOTAL	PRIOR	22/23	23/24	24/25	25/26	26/27	FUTURE	PE	RW	CON
TransNet - MC	\$24,000			\$12,485	\$11,260	\$255			\$24,000		
TransNet - MC AC	\$0			\$4,000		\$(4,000)					
CMAQ	\$6,000			\$2,000		\$4,000			\$6,000		
TOTAL	\$30,000			\$18,485	\$11,260	\$255			\$30,000		

MPO ID: CAL572										RTIP #:23	3-05
Project Title:	I-15 Transit P	riority Lane	es.						P REF: CC1	•)
Project Description	Clairemont M Construct two (DAR) at Clai Credits will be	transit lar remont Me		NDAG ID: 1	201519						
Change Reason:	Revise fundin	g between	fiscal yea	rs							
RT:15 Cap	acity Status:NCI	Exemp	ot Categor	y:Other -	Engineer	ing studies	S				
Est Total Cost: \$12	2,000										
	TOTAL	PRIOR	22/23	23/24	24/25	25/26	26/27	FUTURE	PE	RW	CON
RSTP	\$10,454					\$10,454			\$10,454		
SB1 - LPP Formula	\$1,546					\$1,546			\$1,546		
TOTAL	\$12,000					\$12,000			\$12,000		
PROJECT LAST A	MENDED 23-00)									
	TOTAL	PRIOR	22/23	23/24	24/25	25/26	26/27	FUTURE	PE	RW	CON
RSTP	\$10,394				\$2,000	\$5,000		\$3,394	\$10,394		
SB1 - LPP Formula	\$1,606				\$1,606				\$1,606		
TOTAL	\$12,000				\$3,606	\$5,000		\$3,394	\$12,000		

MPO ID: CAL615										RTIP #:2	3-05
Project Title:	Harbor Drive 2	2.0 & I-15	Operation	al Improve	ments (Ve	sta St)		EA	NO: 43131	1, 43105	
Project Description:	Harbor Drive from 0.00 to 0 St- In San Die (Vesta Street CAL615 with will be marked for the PE phase	0.45 (.45 m ego County overcross combining d complete	niles), Vesi y, in San E ing and O CAL107 (e. Toll Cre	ta St (I-15) Diego from perational (Vesta St) dits will be	from 0.40 Main Stre mprovem to make of used to m	o to 0.400 et to Harb ents.) Upo ne RTIP. (natch feder	or Drive lating CAL107 ral funds)	NO: 1447,	1417	
Change Reason:	Add new fund description city Status:NCI	,							vise projec	t 	
Est Total Cost: \$67,		Exemi	or Categor	y.Other -	ransport	alion enna	licellielli	activities			
	TOTAL	PRIOR	22/23	23/24	24/25	25/26	26/27	FUTURE	PE	RW	CON
CBI	**************************************	PRIOR \$3,800	22/23	23/24 \$5,000	24/25	25/26	26/27	FUTURE	PE \$8,800	RW	CON
CBI SB1 - TCEP			22/23		24/25	25/26	26/27	FUTURE		RW \$5,500	CON
	\$8,800		22/23	\$5,000	24/25	25/26	26/27	FUTURE	\$8,800		CON
SB1 - TCEP	\$8,800 \$18,500 \$27,300	\$3,800 \$3,800	22/23	\$5,000 \$18,500	24/25	25/26	26/27	FUTURE	\$8,800 \$13,000	\$5,500	CON
SB1 - TCEP TOTAL	\$8,800 \$18,500 \$27,300	\$3,800 \$3,800	22/23	\$5,000 \$18,500	24/25	25/26 25/26	26/27	FUTURE	\$8,800 \$13,000	\$5,500	CON
SB1 - TCEP TOTAL	\$8,800 \$18,500 \$27,300 MENDED 23-01	\$3,800 \$3,800		\$5,000 \$18,500 \$23,500					\$8,800 \$13,000 \$21,800	\$5,500 \$5,500	

Chula Vista, City of

MPO ID: CHV06										RTIP #:	23-05
Project Title:	avement Re	habilitation	n Program					Tra	nsNet - LSI:	Maint	
W	Chula Vista ell as mana ystem (PMS	ging and n				'					
	crease fund Status:NC						ng and/o	rehabilitat	ion		
Est Total Cost: \$30,04	6										
	TOTAL	PRIOR	22/23	23/24	24/25	25/26	26/27	FUTURE	PE	RW	CON
TransNet - L	\$15,900	\$15,900							\$3,250		\$12,650
TransNet - L (Cash)	\$6,304	\$6,304							\$1,300		\$5,004
TransNet - LSI	\$4,424	\$664	\$120	\$240	\$700	\$800	\$900	\$1,000	\$945		\$3,479
TransNet - LSI Carry Over	\$920	\$740	\$180						\$740		\$180
Local Funds	\$2,498	\$2,498							\$160		\$2,338
TOTAL	\$30,046	\$26,106	\$300	\$240	\$700	\$800	\$900	\$1,000	\$6,395		\$23,651
PROJECT LAST AME	NDED 23-00)									
	TOTAL	PRIOR	22/23	23/24	24/25	25/26	26/27	FUTURE	PE	RW	CON
TransNet - L	\$15,900	\$15,900							\$3,250		\$12,650
TransNet - L (Cash)	\$6,304	\$6,304							\$1,300		\$5,004
TransNet - LSI	\$3,784	\$664	\$120	\$600	\$700	\$800	\$900		\$855		\$2,929
TransNet - LSI Carry Over	\$920	\$740	\$180						\$740		\$180
Local Funds	\$2,498	\$2,498							\$160		\$2,338
TOTAL	\$29,406	\$26,106	\$300	\$600	\$700	\$800	\$900		\$6,305		\$23,101

Chula Vista, City of

MPO ID: CHV22										RTIP #:23	3-05
Project Title:	Advance Plar	nning Stud	ies					Tra	nsNet - LSI:	Maint	
	In Chula Vist special studio manages ava	es to ident	ify current a	and future							
Change Reason: I	Increase fund	ling, Revis	e funding b	etween fis	scal years						
Capaci	ity Status:NC	I Exem	pt Categor	y:Other - I	Engineerir	ng studies					
Est Total Cost: \$3,14	4										
	TOTAL	PRIOR	22/23	23/24	24/25	25/26	26/27	FUTURE	PE	RW	CON
TransNet - L	\$375	\$375							\$375		
TransNet - L (Cash)	\$114	\$114							\$114		
TransNet - LSI	\$1,691	\$621	\$210	\$60	\$200	\$200	\$200	\$200	\$1,691		
TransNet - LSI (Cash)	\$16	\$16							\$16		
TransNet - LSI Carry Over	r \$363	\$245	\$118						\$363		
Local Funds	\$585	\$585							\$585		
TOTAL	\$3,144	\$1,956	\$328	\$60	\$200	\$200	\$200	\$200	\$3,144		
PROJECT LAST AME	ENDED 23-0	0									
	TOTAL	PRIOR	22/23	23/24	24/25	25/26	26/27	FUTURE	PE	RW	CON
TransNet - L	\$375	\$375							\$375		
TransNet - L (Cash)	\$114	\$114							\$114		
TransNet - LSI	\$1,631	\$621	\$210	\$200	\$200	\$200	\$200		\$1,631		
TransNet - LSI (Cash)	\$16	\$16							\$16		
TransNet - LSI Carry Over	r \$363	\$245	\$118						\$363		
Local Funds	\$585	\$585							\$585		
TOTAL	\$3,084	\$1,956	\$328	\$200	\$200	\$200	\$200		\$3,084		

Chu	<u>la V</u>	<u>′ista,</u>	City	of

MPO ID: CHV33										RTIP #:23	3-05
Project Title: S	School Zone	Traffic Cal	ming Progi	ram				Tra	ansNet - LSI:	Maint	
	n Chula Vista of traffic calm levices (flash mprovements	ing device	s in public	school zor	nes, such	as traffic o		1			
Change Reason: Ir	ncrease fund	ing									
Capacit	y Status:NCI	Exem	pt Categor	y:Safety - I	Non signa	lization tra	affic conti	rol and ope	erating		
Est Total Cost: \$2,966	5										
	TOTAL	PRIOR	22/23	23/24	24/25	25/26	26/27	FUTURE	PE	RW	COI
TransNet - L	\$280	\$280							\$280		
TransNet - L (Cash)	\$232	\$232							\$232		
TransNet - LSI	\$970	\$170	\$200	\$200	\$100	\$100	\$100	\$100	\$970		
TransNet - LSI Carry Over	\$1,314	\$1,314							\$1,314		
Local Funds	\$170	\$170							\$170		
TOTAL	\$2,966	\$2,166	\$200	\$200	\$100	\$100	\$100	\$100	\$2,966		
PROJECT LAST AME	NDED 23-00)							Į.		
	TOTAL	PRIOR	22/23	23/24	24/25	25/26	26/27	FUTURE	PE	RW	CON
TransNet - L	\$280	\$280							\$280		
TransNet - L (Cash)	\$232	\$232							\$232		
TransNet - LSI	\$610	\$170	\$200	\$60	\$60	\$60	\$60		\$610		
TransNet - LSI Carry Over	\$1,314	\$1,314							\$1,314		
Local Funds	\$170	\$170							\$170		
TOTAL	\$2,606	\$2,166	\$200	\$60	\$60	\$60	\$60		\$2,606		

MPO ID: CHV34										RTIP #:2	23-05
Project Title: Nei	ghborhood	Traffic ar	nd Pedestri	an Safety	Program			Tra	nsNet - LSI	Maint	
reg	arding traf	fic/safety	e - To provi hazards; pr ian safety n	eparation	of plans a	nd constru	uction of				
Change Reason: Incr	ease fund	ing, Revis	e funding b	etween fis	cal years						
Capacity S	Status:NCI	Exem	pt Categor	y:Safety - I	Non signa	lization tra	affic contr	ol and ope	rating		
Est Total Cost: \$6,534											
	TOTAL	PRIOR	22/23	23/24	24/25	25/26	26/27	FUTURE	PE	RW	CON
TransNet - L	\$280	\$280							\$280		
TransNet - LSI	\$3,055	\$1,375	\$480	\$200	\$250	\$250	\$250	\$250	\$2,521		\$534
TransNet - LSI Carry Over	\$3,129	\$1,517	\$1,612						\$1,517		\$1,612
Local Funds	\$70	\$70							\$70		
TOTAL	\$6,534	\$3,242	\$2,092	\$200	\$250	\$250	\$250	\$250	\$4,388		\$2,146
PROJECT LAST AMENI	DED 23-00)									
	TOTAL	PRIOR	22/23	23/24	24/25	25/26	26/27	FUTURE	PE	RW	CON
TransNet - L	\$280	\$280							\$280		
TransNet - LSI	\$2,855	\$1,375	\$480	\$250	\$250	\$250	\$250		\$2,321		\$534
TransNet - LSI Carry Over	\$3,129	\$1,517	\$1,612						\$1,517		\$1,612
Local Funds	\$70	\$70							\$70		
TOTAL	\$6,334	\$3,242	\$2,092	\$250	\$250	\$250	\$250		\$4,188		\$2,146

Wednesday, June 28, 2023

Chula Vista, City of

MPO ID: CHV35									ı	RTIP #:2	3-05
Project Title:	raffic Signin	g, Studies	and Signa	I Upgrade				T	ransNet - LSI:	Maint	
	Citywide prog ight systems nterconnect of emergency vonew street lig	in the City cables and cahicle pre-	/. Work inc d conduit, v emption sy	ludes, but ehicle and	is not limi I bike dete	ted to ection syst	ems,	t			
Change Reason: I	ncrease fund	ing, Revis	e funding b	oetween fis	scal years						
Capacit	y Status:NCI	Exem	pt Categor	y:Other - I	Intersection	n signaliz	ation pro	jects			
Est Total Cost: \$5,988	3										
	TOTAL	PRIOR	22/23	23/24	24/25	25/26	26/27	FUTURE	PE	RW	CON
TransNet - L	\$135	\$135							\$135		
TransNet - L (Cash)	\$24	\$24									\$24
TransNet - LSI	\$1,957	\$837	\$300	\$20	\$200	\$200	\$200	\$20	0 \$181		\$1,776
TransNet - LSI (Cash)	\$27	\$27									\$27
TransNet - LSI Carry Over	\$3,088	\$3,043	\$45						\$953		\$2,135
Local Funds	\$757	\$757							\$571		\$186
TOTAL	\$5,988	\$4,823	\$345	\$20	\$200	\$200	\$200	\$200	\$1,840		\$4,148
PROJECT LAST AME	NDED 23-00)									
	TOTAL	PRIOR	22/23	23/24	24/25	25/26	26/27	FUTURE	PE	RW	CON
TransNet - L	\$135	\$135							\$135		
TransNet - L (Cash)	\$24	\$24									\$24
TransNet - LSI	\$1,937	\$837	\$300	\$200	\$200	\$200	\$200		\$181		\$1,756
TransNet - LSI (Cash)	\$27	\$27									\$27
TransNet - LSI Carry Over	\$3,088	\$3,043	\$45						\$953		\$2,135
Local Funds	\$757	\$757							\$571		\$186
TOTAL	\$5,968	\$4,823	\$345	\$200	\$200	\$200	\$200		\$1,840		\$4,128

MPO ID: CHV39										RTIP #:23	-05
Project Title:	Traffic Signal	System C	ptimization	า				Tra	nsNet - LSI:	CR	
Project Description:	Citywide Pro such as traffi control syste systems in or delays, and r LSI RAMS of	c signal tinms, to opting rder to impedication	ning coord mize the p crove traffic gestion the	ination projection projection contraction	jects and a e of existin n, reduce i ne City. <i>Tr</i>	adaptive to ng traffic s intersectio	raffic ignal n	-			
Change Reason:	Increase fund	·	Ü	Ü							
Capac	city Status:NC	I Exem	pt Categor	y:Other -	Traffic sigi	nal synchr	onization	projects			
Est Total Cost: \$5,09	94										
	TOTAL	PRIOR	22/23	23/24	24/25	25/26	26/27	FUTURE	PE	RW	CON
TransNet - L	\$150	\$150					-		\$150		
TransNet - L (Cash)	\$19	\$19							\$19		
TransNet - LSI	\$3,060	\$1,616	\$229	\$16	\$300	\$300	\$300	\$300	\$3,060		
TransNet - LSI Carry Ove	er \$1,485	\$765	\$719						\$1,485		
Local Funds	\$380	\$380							\$380		
TOTAL	\$5,094	\$2,930	\$948	\$16	\$300	\$300	\$300	\$300	\$5,094		
PROJECT LAST AM	1ENDED 23-0	0									
	TOTAL	PRIOR	22/23	23/24	24/25	25/26	26/27	FUTURE	PE	RW	CON
TransNet - L	\$150	\$150							\$150		
TransNet - L (Cash)	\$19	\$19							\$19		
TransNet - LSI	\$3,045	\$1,616	\$229	\$300	\$300	\$300	\$300		\$3,045		
TransNet - LSI Carry Ove	er \$1,485	\$765	\$719						\$1,485		
Local Funds	\$380	\$380							\$380		
TOTAL	\$5,079	\$2,930	\$948	\$300	\$300	\$300	\$300		\$5,079		

MPO ID: CHV45										RTIP #:23	3-05
Project Title:	Traffic Monito	ring Progr	am					Tra	nsNet - LSI:	Maint	
Project Description:	In Chula Vista the city's traff planning stud other related	ic threshol ies, capita	d standard	ls and prov	vide data f	or advanc	ed	1			
Change Reason:	Increase fund	ing, Revis	e funding b	etween fis	scal years						
Capac	ity Status:NCI	Exem	ot Categor	y:Safety - I	Non signa	lization tra	offic contr	rol and ope	rating		
Est Total Cost: \$2,90)2										
	TOTAL	PRIOR	22/23	23/24	24/25	25/26	26/27	FUTURE	PE	RW	CON
TransNet - L (Cash)	\$67	\$67							\$67		
TransNet - LSI	\$1,469	\$539	\$170	\$120	\$160	\$160	\$160	\$160	\$1,469		
TransNet - LSI Carry Ove	er \$1,303	\$901	\$403						\$1,303		
Local Funds	\$13	\$13							\$13		
Local RTCIP	\$50	\$50							\$50		
TOTAL	\$2,902	\$1,570	\$573	\$120	\$160	\$160	\$160	\$160	\$2,902		
PROJECT LAST AM	ENDED 23-00)									
	TOTAL	PRIOR	22/23	23/24	24/25	25/26	26/27	FUTURE	PE	RW	CON
TransNet - L (Cash)	\$67	\$67							\$67		
TransNet - LSI	\$1,349	\$539	\$170	\$160	\$160	\$160	\$160		\$1,349		
TransNet - LSI Carry Ove	er \$1,303	\$901	\$403						\$1,303		
Local Funds	\$13	\$13							\$13		
Local RTCIP	\$50	\$50							\$50		
Local RTCIP	400	,									

MPO ID: CHV48										RTIP #:	23-05
Project Title: Pa	avement Ma	ajor Rehal	oilitation					Tra	nsNet - LSI:	CR	
re	Chula Vista construction ajor street r	n projects	requiring t) and/or				
Change Reason: Inc	crease fund	ling, Revis	se funding	between fi	scal years	3					
Capacity	Status:NC	l Exem	npt Catego	ry:Safety -	Pavemen	it resurfac	ing and/or	rehabilitati	on		
Est Total Cost: \$81,592	2										
	TOTAL	PRIOR	22/23	23/24	24/25	25/26	26/27	FUTURE	PE	RW	СО
TransNet - L (Cash)	\$72	\$72									\$72
TransNet - LSI	\$49,141	\$8,365	\$5,261	\$7,331	\$6,755	\$6,960	\$7,146	\$7,323	\$5,140		\$44,00
TransNet - LSI (Cash)	\$218	\$219							\$18		\$200
TransNet - LSI Carry Over	\$31,811	\$24,723	\$7,089						\$3,569		\$28,242
Local Funds	\$350	\$350									\$350
TOTAL	\$81,592	\$33,729	\$12,350	\$7,331	\$6,755	\$6,960	\$7,146	\$7,323	\$8,727		\$72,865
PROJECT LAST AMEN	NDED 23-00)									
	TOTAL	PRIOR	22/23	23/24	24/25	25/26	26/27	FUTURE	PE	RW	CON
TransNet - L (Cash)	\$72	\$72									\$72
TransNet - LSI	\$40,986	\$8,365	\$5,622	\$6,419	\$6,624	\$6,858	\$7,098		\$4,540		\$36,446
TransNet - LSI (Cash)	\$218	\$219							\$18		\$200
TransNet - LSI Carry Over	\$31,811	\$24,723	\$7,089						\$3,569		\$28,242
Local Funds	\$350	\$350									\$350
TOTAL	\$73,437	\$33,729	\$12,711	\$6,419	\$6,624	\$6,858	\$7,098		\$8,127		\$65,310

MPO ID: CHV50										RTIP #:2	23-05
Project Title: St	orm Drain a	nd Bridge	e Culvert R	epair				Tra	nsNet - LSI	: Maint	
Se	Chula Vista veral locati ason. Repa	ons that r	need to be i	repaired be	efore the fo	ollowing st	torm				
Change Reason: Re	evise fundin	g betwee	n fiscal yea	ırs							
Capacity	Status:NCI	Exem	npt Categor	y:Safety -	Hazard eli	mination p	orogram				
Est Total Cost: \$10,926	5										
	TOTAL	PRIOR	22/23	23/24	24/25	25/26	26/27	FUTURE	PE	RW	CON
TransNet - L (Cash)	\$1,811	\$1,811							\$1,307		\$504
TransNet - LSI	\$3,247	\$1,247			\$500	\$500	\$500	\$500	\$543		\$2,704
TransNet - LSI Carry Over	\$5,868	\$3,113	\$2,755						\$428		\$5,440
TOTAL	\$10,926	\$6,171	\$2,755		\$500	\$500	\$500	\$500	\$2,278		\$8,648
PROJECT LAST AMEN	NDED 23-00)									
	TOTAL	PRIOR	22/23	23/24	24/25	25/26	26/27	FUTURE	PE	RW	CON
TransNet - L (Cash)	\$1,811	\$1,811							\$1,307		\$504
TransNet - LSI	\$3,247	\$1,247		\$500	\$500	\$500	\$500		\$543		\$2,704
TransNet - LSI Carry Over	\$5,868	\$3,113	\$2,755						\$428		\$5,440
TOTAL	\$10,926	\$6,171	\$2,755	\$500	\$500	\$500	\$500		\$2,278		\$8,648

Chula Vista, City of

MPO ID: CHV60

Local Funds

TOTAL

MPO ID: CHV58										RTIP #:2	23-05
Project Title: N	ew Sidewall	k Improve	ments					Tra	nsNet - LSI:	CR	
	n Chula Vista edestrian im	•	Ü				nd other				
Change Reason: In	crease fund	ling									
Capacity	/ Status:NCI	I Exem	pt Categor	y:Air Quali	ty - Bicyc	le and peo	destrian f	acilities			
Est Total Cost: \$2,847											
	TOTAL	PRIOR	22/23	23/24	24/25	25/26	26/27	FUTURE	PE	RW	CON
TransNet - L (Cash)	\$97	\$97									\$97
TransNet - LSI	\$819	\$118	\$95	\$206	\$100	\$100	\$100	\$100	\$295		\$524
TransNet - LSI Carry Over	\$1,931	\$1,630	\$302						\$530		\$1,401
TOTAL	\$2,847	\$1,845	\$397	\$206	\$100	\$100	\$100	\$100	\$825		\$2,022
PROJECT LAST AME	NDED 23-00)									
	TOTAL	PRIOR	22/23	23/24	24/25	25/26	26/27	FUTURE	PE	RW	CON
TransNet - L (Cash)	\$97	\$97									\$97
TransNet - LSI	\$613	\$118	\$95	\$100	\$100	\$100	\$100		\$245		\$368
TransNet - LSI Carry Over	\$1,931	\$1,630	\$302						\$530		\$1,401
TOTAL	\$2,641	\$1,845	\$397	\$100	\$100	\$100	\$100		\$775		\$1,866

Project Title:	Traffic Signal l	Jpgrades						Tra	nsNet - LSI:	CR	
Project Description:	In Chula Vista motorists to sa protected phase standards with broadside acc	afely mane se, and im mast arn	euver left tu prove sign ns. This wil	urns into th al visibility I enhance	e intersed by install traffic saf	ction with a ing signal ety, reduc	a e				
Change Reason:	Revise funding	between	fiscal year	s							
Capac	city Status:NCI	Exemp	t Category	:Other - I	ntersectio	n signaliza	ation proj	ects			
Est Total Cost: \$4,08	32										
	TOTAL	PRIOR	22/23	23/24	24/25	25/26	26/27	FUTURE	PE	RW	CON
TransNet - L (Cash)	\$2	\$2									\$2
TransNet - LSI	\$1,234	\$434			\$200	\$200	\$200	\$200	\$354		\$880
TransNet - LSI Carry Ove	er \$2,004	\$1,724	\$280						\$508		\$1,496
Earmark Repurposing	\$454	\$454							\$100		\$354

*	Demo ID CA356 repurpose	ed to FHWA transfer number CA 17-RP-006

\$388

\$4,082

\$388

\$3,002

\$280

Bollio IB O/ 1000 Topal pood											
PROJECT LAST AMEND	DED 23-0	0									
	TOTAL	PRIOR	22/23	23/24	24/25	25/26	26/27	FUTURE	PE	RW	CON
TransNet - L (Cash)	\$2	\$2									\$2
TransNet - LSI	\$1,234	\$434		\$200	\$200	\$200	\$200		\$354		\$880
TransNet - LSI Carry Over	\$2,004	\$1,724	\$280						\$508		\$1,496
Earmark Repurposing	\$454	\$454							\$100		\$354
Local Funds	\$388	\$388							\$175		\$213
TOTAL	\$4,082	\$3,002	\$280	\$200	\$200	\$200	\$200		\$1,137		\$2,945

\$200

\$200

\$200

\$200

\$175

\$1,137

RTIP #:23-05

\$213

\$2,945

Chula Vista, City of

MPO ID: CHV69										RTIP #:	23-05
Project Title: Project Description:	Heritage Road Bridge 57C06	370 - wide				•			P REF: A-6 S (T2-1)	0; C-50 (2021)
	lane to six lar median; proje	•									
	to Entertainm		•				II Oli CCI				
	accommodate					•	n of				
	Nirvana Aven	ue to Her	itage Roa	d.							
Change Reason:	Increase fund	ing, Revis	se funding	between f	iscal year	8					
Сара	city Status:CI	Exem	npt Catego	ry:Non-Ex	empt						
Est Total Cost: \$48,3	342	(Open to Tr	affic: Sep	2026						
	TOTAL	PRIOR	22/23	23/24	24/25	25/26	26/27	FUTURE	PE	RW	COI
HBP	\$37,119	\$4,138		\$3,045	\$14,968	\$14,968			\$6,829	\$354	\$29,936
Local Funds	\$11,223	\$536	\$6,414	\$395	\$3,878				\$885	\$46	\$10,292
Local Funds AC	\$0				\$14,968	\$(14,968)					
TOTAL	\$48,342	\$4,674	\$6,414	\$3,440	\$33,814				\$7,714	\$400	\$40,228
PROJECT LAST AM	IENDED 23-01	1									
	TOTAL	PRIOR	22/23	23/24	24/25	25/26	26/27	FUTURE	PE	RW	CON
HBP	\$21,173	\$4,138		\$8,853	\$8,182				\$3,784	\$354	\$17,035
Local Funds	\$9,157	\$536	\$6,414	\$2,207					\$490	\$46	\$8,621
Local Funds AC	\$0			\$8,182	\$(8,182)						
Local Fallacito											

MPO ID: CHV70										RTIP #:2	23-05
Project Title:	Bikeway Desi	gn and Co	nstruction					Tra	nsNet - LSI:	CR	
Project Description:	In Chula Vista Design and c Supplements	onstructio	n of various	Bikeway	facilities c	itywide.	es) -				
Change Reason:	Increase fund	ing									
Capaci	ity Status:NCI	Exem	pt Category	:Air Quali	ty - Bicyc	le and peo	destrian f	acilities			
Est Total Cost: \$8,89	5										
	TOTAL	PRIOR	22/23	23/24	24/25	25/26	26/27	FUTURE	PE	RW	CON
TransNet - LSI	\$3,157	\$2,462		\$695					\$215		\$2,942
TransNet - LSI Carry Ove	r \$4,677	\$4,022	\$655						\$194		\$4,483
ATP - S	\$851	\$851							\$104		\$747
Local Funds	\$105			\$105							\$105
Local RTCIP	\$105		\$105								\$105
TOTAL	\$8,895	\$7,335	\$760	\$800					\$513		\$8,382
PROJECT LAST AMI	ENDED 23-02	2									
	TOTAL	PRIOR	22/23	23/24	24/25	25/26	26/27	FUTURE	PE	RW	CON
TransNet - LSI	\$2,462	\$2,462							\$115		\$2,347
TransNet - LSI Carry Ove	r \$4,677	\$4,022	\$655						\$194		\$4,483
ATP - S	\$851	\$851							\$104		\$747
Local RTCIP	\$105		\$105								\$105
TOTAL	\$8,095	\$7,335	\$760						\$413		\$7,682

Wednesday, June 28, 2023

MPO ID: CHV75										RTIP #:2	23-05
Project Title:	DA Curb Ra	mps						Tran	sNet - LSI:	Maint	
	n Chula Vista Act-complian priority list										
Change Reason: Ir	ncrease fund	ing, Revis	e funding b	etween fis	scal years						
Capacit	y Status:NCI	Exem	pt Categor	y:Air Quali	ty - Bicyc	le and pe	destrian f	acilities			
Est Total Cost: \$3,686	5										
	TOTAL	PRIOR	22/23	23/24	24/25	25/26	26/27	FUTURE	PE	RW	CON
TransNet - L (Cash)	\$84	\$84							\$50		\$34
TransNet - LSI	\$2,572	\$961	\$611		\$250	\$250	\$250	\$250	\$430		\$2,142
TransNet - LSI Carry Over	\$1,030	\$494	\$536						\$92		\$938
TOTAL	\$3,686	\$1,539	\$1,147		\$250	\$250	\$250	\$250	\$572		\$3,114
PROJECT LAST AME	NDED 23-00)									
	TOTAL	PRIOR	22/23	23/24	24/25	25/26	26/27	FUTURE	PE	RW	CON
TransNet - L (Cash)	\$84	\$84							\$50		\$34
TransNet - LSI	\$2,211	\$961	\$250	\$250	\$250	\$250	\$250		\$430		\$1,781
TransNet - LSI Carry Over	\$1,030	\$494	\$536						\$92		\$938
TOTAL	\$3,325	\$1,539	\$786	\$250	\$250	\$250	\$250		\$572		\$2,753

MPO ID: CHV79										RTIP #:2	3-05
Project Title:	Raised Media	n Improve	ments					Tr	ansNet - LSI:	CR	
r	relegraph Ca niles) - Desiç nedians to in	n and cor	struction o		-		,				
Change Reason: II	ncrease fund	ing									
Capacit	y Status:NCI	Exem	pt Categor	y:Safety - /	Adding me	edians					
Est Total Cost: \$2,864	1										
	TOTAL	PRIOR	22/23	23/24	24/25	25/26	26/27	FUTURE	PE	RW	CON
TransNet - LSI	\$1,247	\$1,118	\$75	\$55					\$200		\$1,047
TransNet - LSI Carry Over	\$1,617	\$500	\$1,117						\$199		\$1,418
TOTAL	\$2,864	\$1,618	\$1,192	\$55					\$399		\$2,465
PROJECT LAST AME	ENDED 23-00)									
	TOTAL	PRIOR	22/23	23/24	24/25	25/26	26/27	FUTURE	PE	RW	CON
TransNet - LSI	\$1,192	\$1,118	\$75						\$200		\$992
TransNet - LSI Carry Over	\$1,617	\$500	\$1,117						\$199		\$1,418
TOTAL	\$2,809	\$1,618	\$1,192						\$399		\$2,410

MPO ID: CHV83										RTIP #:23	3-05
Project Title:	ocal Street U	Jtility Unde	ergrounding	g Districts				T	ransNet - LSI	Maint	
ir	n Chula Vista Associated w Includes traffi Infrastructure	ork require c lighting a	ed to conve	ert overhea	ad utility lii	nes to und	erground	d;			
Change Reason: R	educe fundi	ng									
Capacit	y Status:NCI	Exem	pt Category	y:Safety -	Lighting in	nproveme	nts				
Est Total Cost: \$290											
	TOTAL	PRIOR	22/23	23/24	24/25	25/26	26/27	FUTURE	PE	RW	CON
TransNet - LSI	\$181	\$61	\$120						\$131		\$50
TransNet - LSI Carry Over	\$109	\$38	\$71						\$109		
TOTAL	\$290	\$99	\$191						\$240		\$50
PROJECT LAST AME	NDED 23-00)									
	TOTAL	PRIOR	22/23	23/24	24/25	25/26	26/27	FUTURE	PE	RW	CON
TransNet - LSI	\$381	\$61	\$120	\$50	\$50	\$50	\$50		\$331		\$50
TransNet - LSI Carry Over	\$109	\$38	\$71						\$109		
TOTAL	\$490	\$99	\$191	\$50	\$50	\$50	\$50		\$440		\$50

MPO ID: CHV88										RTIP #:23	-05
Project Title:	F Street Prom	nenade						Tra	nsNet - LSI:	CR	
Project Description:	F Street from design of F S complete stre modifications improvement	treet Promets facilities, street ligh	nenade imp es such as nting, pede	provement bicycle pa strian light	plans whi ths, traffic	ch include signal	S				
Change Reason:	Increase fund	ing									
Capac	city Status:NC	Exem	ot Categor	y:Air Quali	ty - Bicyc	le and peo	destrian f	acilities			
Est Total Cost: \$125	;										
	TOTAL	PRIOR	22/23	23/24	24/25	25/26	26/27	FUTURE	PE	RW	CON
TransNet - LSI	\$125		\$100	\$25					\$125		
TOTAL	\$125		\$100	\$25					\$125		
PROJECT LAST AM	1ENDED 23-00)									
	TOTAL	PRIOR	22/23	23/24	24/25	25/26	26/27	FUTURE	PE	RW	CON
TransNet - LSI	\$100		\$100		·	·	·		\$100		
TOTAL	\$100		\$100						\$100		

MPO ID: CHV90										RTIP #:2:	3-05
Project Title:	North Second	d Avenue S	Shoulder Im	nprovemen	its			Tra	ansNet - LSI	Maint	
Project Description:	Second Aver upgrades exi Avenue. Incli	sting guar	drail on the	easterly fr	ontage of	North Se	-				
Change Reason:	Increase fund	ding									
Capac	city Status:NC	I Exem	pt Category	y:Safety - 0	Guardrails	, median	barriers,	crash cush	nions		
Est Total Cost: \$355	5										
	TOTAL	PRIOR	22/23	23/24	24/25	25/26	26/27	FUTURE	PE	RW	CON
TransNet - LSI	\$355	5	\$115	\$240					\$55		\$300
TOTAL	\$355	;	\$115	\$240					\$55		\$300
PROJECT LAST AM	1ENDED 23-0	0									
	TOTAL	PRIOR	22/23	23/24	24/25	25/26	26/27	FUTURE	PE	RW	CON
TransNet - LSI	\$115		\$115						\$15		\$100
TOTAL	\$115		\$115						\$15		\$100

Del Mar, City of

MPO ID: DM02										RTIP #:2	3-05
Project Title:	ocal Match to	o Bridge R	etrofit Proj	ects				T	ransNet - LS	I: CR	
1	Camino del M Bridge, Via de to federal Hig CAL44); proje depth paveme	e la Valle E hway Brid ect will und	Bridge, Car ge Prograr lertake full	mino del M n providino replaceme	lar Overpag for seisn ent of bridg	ass Loca nic retrofit	al match (part of				
Change Reason: F	Reduce fundir	ng, Revise	funding be	etween fisc	cal years						
Capaci	ty Status:NCI	Exem	ot Categor	y:Safety - I	Non capa	city widen	ng or bri	dge recor	struction		
Est Total Cost: \$374											
	TOTAL	PRIOR	22/23	23/24	24/25	25/26	26/27	FUTURE	PE	RW	CON
TransNet - LSI	\$289	\$279					\$10				\$289
Local Funds	\$85	\$32	\$13	\$15	\$8	\$8	\$9				\$85
TOTAL	\$374	\$311	\$13	\$15	\$8	\$8	\$19				\$374
PROJECT LAST AME	ENDED 23-00)									
	TOTAL	PRIOR	22/23	23/24	24/25	25/26	26/27	FUTURE	PE	RW	CON
TransNet - LSI	\$718	\$279	\$111	\$120	\$65	\$68	\$75				\$718
TransNet - LSI Carry Over	\$250		\$250								\$250
Local Funds	\$85	\$32	\$13	\$15	\$8	\$8	\$9				\$85
TOTAL	\$1,053	\$311	\$374	\$135	\$73	\$76	\$84				\$1,053

El Cajon, City of

MPO ID: EL03										RTIP #:	23-05
Project Title: O	verlay/Reco	nstruction	Projects					R	AS (M-39)		
Project Description: V	arious locat	ions per th	ne attached	d list - stre	et reconst	ruction an	d	T	ransNet - LSI	: CR	
	verlays grea		" thick, inc	luding tho	roughfare	s, collecto	rs &				
	esidential str	eets									
	crease fund / Status:NCI			Cofot	Daylamaan						
Est Total Cost: \$52,18		Exem	pt Categor	y.Salety -	Pavemen	it resurrac	ing and/oi	renabilit	alion		
	TOTAL	PRIOR	22/23	23/24	24/25	25/26	26/27	FUTURE	PE	RW	CON
TransNet - L	\$6,747	\$6,747									\$6,747
TransNet - L (Cash)	\$2,541	\$2,541									\$2,541
TransNet - LSI	\$18,521	\$11,107	\$1,636	\$1,600	\$1,178	\$1,500	\$1,500				\$18,521
TransNet - LSI (Cash)	\$416	\$416									\$416
TransNet - LSI Carry Over	\$14,871	\$8,871		\$6,000							\$14,871
Local Funds	\$8,807	\$4,457	\$1,450	\$1,450	\$1,450						\$8,807
Local RTCIP	\$280	\$280									\$280
TOTAL	\$52,183	\$34,419	\$3,086	\$9,050	\$2,628	\$1,500	\$1,500				\$52,183
PROJECT LAST AME	NDED 23-00)									
	TOTAL	PRIOR	22/23	23/24	24/25	25/26	26/27	FUTURE	PE	RW	CON
TransNet - L	\$6,747	\$6,747									\$6,747
TransNet - L (Cash)	\$2,541	\$2,541									\$2,541
TransNet - LSI	\$18,521	\$11,107	\$1,636	\$1,600	\$1,178	\$1,500	\$1,500				\$18,521
TransNet - LSI (Cash)	\$416	\$416									\$416
TransNet - LSI Carry Over	\$8,871	\$8,871									\$8,871
Local Funds	\$8,807	\$4,457	\$1,450	\$1,450	\$1,450						\$8,807
Local RTCIP	\$280	\$280									\$280
TOTAL	\$46,183	\$34,419	\$3,086	\$3,050	\$2,628	\$1,500	\$1,500				\$46,183

EI	Caj	on,	City	of

MPO ID: EL11										RTIP #:2	23-05
Project Title: Side	ewalk, Cur	b and Gut	ter, and Pe	edestrian F	Ramp Rep	airs		Tran	sNet - LSI:	Maint	
)			own on the								
Change Reason: Inci	ease fund	ing									
Capacity S	Status:NCI	Exem	pt Categor	y:Air Quali	ty - Bicyc	le and peo	destrian f	acilities			
Est Total Cost: \$6,931											
	TOTAL	PRIOR	22/23	23/24	24/25	25/26	26/27	FUTURE	PE	RW	CON
TransNet - L	\$450	\$450							\$150		\$300
TransNet - L (Cash)	\$250	\$250									\$250
TransNet - LSI	\$3,783	\$2,604	\$215	\$364	\$100	\$250	\$250				\$3,783
TransNet - LSI (Cash)	\$8	\$8									\$8
TransNet - LSI Carry Over	\$1,165	\$615		\$550							\$1,165
Local Funds	\$1,275	\$525	\$250	\$250	\$250						\$1,275
TOTAL	\$6,931	\$4,452	\$465	\$1,164	\$350	\$250	\$250		\$150		\$6,781
PROJECT LAST AMENI	DED 23-00)									
	TOTAL	PRIOR	22/23	23/24	24/25	25/26	26/27	FUTURE	PE	RW	CON
TransNet - L	\$450	\$450							\$150		\$300
TransNet - L (Cash)	\$250	\$250									\$250
TransNet - LSI	\$3,783	\$2,604	\$215	\$364	\$100	\$250	\$250				\$3,783
TransNet - LSI (Cash)	\$8	\$8									\$8
TransNet - LSI Carry Over	\$615	\$615									\$615
Local Funds	\$1,275	\$525	\$250	\$250	\$250						\$1,275
TOTAL	\$6,381	\$4,452	\$465	\$614	\$350	\$250	\$250		\$150		\$6,231

MPO ID: EL21									1	RTIP #:	23-05
Project Title:	Street Resurfa	acing with	Slurry Se	als				Tra	ansNet - LSI:	Maint	
r roject Beechption.	Various locat for street resuless than 1" t	urfacing w	,	· .	•						
Change Reason:	Increase fund	ling									
Capac	ity Status:NCI	I Exem	pt Catego	ry:Safety -	Pavement	resurfacii	ng and/or	rehabilitat	tion		
Est Total Cost: \$12,3	94										
	TOTAL	PRIOR	22/23	23/24	24/25	25/26	26/27	FUTURE	PE	RW	CON
TransNet - LSI	\$4,575	\$2,075	\$500	\$500	\$500	\$500	\$500				\$4,575
TransNet - LSI (Cash)	\$5	\$5									\$5
TransNet - LSI Carry Ove	r \$4,814	\$3,814		\$1,000							\$4,814
Local Funds	\$3,000	\$1,200	\$600	\$600	\$600						\$3,000
TOTAL	\$12,394	\$7,094	\$1,100	\$2,100	\$1,100	\$500	\$500				\$12,394
PROJECT LAST AM	ENDED 23-00)									
	TOTAL	PRIOR	22/23	23/24	24/25	25/26	26/27	FUTURE	PE	RW	CON
TransNet - LSI	\$4,575	\$2,075	\$500	\$500	\$500	\$500	\$500				\$4,575
TransNet - LSI (Cash)	\$5	\$5									\$5
TransNet - LSI Carry Ove	r \$3,814	\$3,814									\$3,814
Local Funds	\$3,000	\$1,200	\$600	\$600	\$600						\$3,000
TOTAL	\$11,394	\$7,094	\$1,100	\$1,100	\$1,100	\$500	\$500				\$11,394

Wednesday, June 28, 2023

Encinitas, City of

MPO ID: ENC51									1	RTIP #:23	-05
Project Title:	Leucadia At-G	rade Cros	sings								
Project Description:	NCTD railroad would provide cross east to v which is unsaf NCTD railroad	safe new vest, tresp e. This pro	crossing lo bass and cr oject will in	ocations. Societions of the second se	Some peop acks on fo strian cros	ole who se ot at-grad sings of th	ek to e,				
Change Reason:	New Project										
Capac	city Status:NCI	Exemp	ot Category	:Safety - F	Railroad/h	ighway cro	ossing				
Est Total Cost: \$6,0	00										
	TOTAL	PRIOR	22/23	23/24	24/25	25/26	26/27	FUTURE	PE	RW	CON
Local Funds	\$375			\$375					\$375		
TOTAL	\$375			\$375					\$375		

MPO ID: ENC52									ı	RTIP #:23	-05
Project Title:	Citywide Rail C	Corridor Q	uiet Zone								
Project Description:	Between North Street to Leuca development of through Leuca Encinitas Coas coordination w required suppl impacts of the into the future	adia Boule of a citywic dia, incluc ster Statio rith FRA a emental s existing r	evard (1.46) de quiet zooding the at- ding the at- din, and Leu nd CPUC, dafety meas ail system a	miles) - Tone that will grade veh cadia Bou and designers. This and will pr	This project I extend fr icular cros levard. The n and imp s project w	t involves om East E ssings at E se project lementation	the E Street O Street, requires on of noise				
Change Reason:	New Project										
Capac	city Status:NCI	Exemp	t Category	:Safety - F	Railroad/h	wy crossir	ng warnir	ng devices			
Est Total Cost: \$12,	000										
	TOTAL	PRIOR	22/23	23/24	24/25	25/26	26/27	FUTURE	PE	RW	CON
Local Funds	\$1,000		\$750	\$250					\$1,000		
TOTAL	\$1,000		\$750	\$250					\$1,000		

MPO ID: ENC53									I	RTIP #:23	-05
Project Title:	La Costa Aven	ue Pedes	trian Path								
Project Description:	La Costa Aver construct a de Costa Ave. fro project will imp	composeom Vulcan	d granite pe Avenue to	edestrian p	oath on the	e south sid	de of La ane. This	,			
Change Reason:	New Project										
Сара	city Status:NCI	Exemp	ot Category	:Air Qualit	y - Bicycl	le and ped	lestrian f	acilities			
Est Total Cost: \$1,0	00										
	TOTAL	PRIOR	22/23	23/24	24/25	25/26	26/27	FUTURE	PE	RW	CON
Local Funds	\$311			\$311					\$311		
TOTAL	\$311			\$311					\$311		

Encinitas, City of

MPO ID: ENC54										RTIP #:2	3-05
Project Title:	Storm Drain Im	proveme	nts and Re	pair							
Project Description:	Not Location S such, some de in this project i repairs along the emergency char retaining wall a	terioration ncludes c he culvert annel repa	n and failur cleaning exi ts, and linin air consisti	res are exp isting CMF ig culverts ng of dem	pected. So culverts, The worl	ome work i complete k also incli collapsed g	involved point udes				
Change Reason:	New Project			Ü	Ü						
Capac	city Status:NCI	Exemp	ot Category	:Safety - I	Hazard eli	mination p	rogram				
Est Total Cost: \$11,	000										
	TOTAL	PRIOR	22/23	23/24	24/25	25/26	26/27	FUTURE	PE	RW	CON
Local Funds	\$3,250		\$2,000	\$250	\$250	\$250	\$250	\$250			\$3,250
TOTAL	\$3,250		\$2,000	\$250	\$250	\$250	\$250	\$250			\$3,250

MPO ID: ENC55										RTIP #:2	23-05
Project Title:	N Coast Highw	ay 101 Dr	ainage Im	provemen	ts						
Project Description:	N Coast Highw The North Coalocated within are planned or project will red on the N101. F impacting the homes, busine	ast Highwa the N101 in N101 frouce the from Runoff from bike lane,	ny 101 (N1 road right- m Basil S equency a n a 200-ad pedestrian	101) Draina -of-way . M treet north and intensit cre drainag n walkways	age Impro lajor drain to La Cos y of floodi ge area po	vements F age impro sta Avenue ng that is ands on N	Project is evements. This common	3			
	New Project	,									
	city Status:NCI	Exemp	t Categor	y:Safety - I	Hazard eli	mination p	rogram				
Est Total Cost: \$25,0	000										
	TOTAL	PRIOR	22/23	23/24	24/25	25/26	26/27	FUTURE	PE	RW	CON
Federal DiscCPF-Hwylr	nfra \$4,000			\$4,000							\$4,000
Local Funds	\$356		\$356						\$356		
TOTAL	\$4,356		\$356	\$4.000					\$356		\$4,000

MPO ID: ENC56										RTIP #:23	3-05
Project Title:	ADA Improvem	nents									
.,	Not Location S ramps that are	-				_	ırb				
Change Reason:	New Project										
Capaci	ty Status:NCI	Exemp	ot Category	:Air Qualit	ty - Bicycl	le and ped	estrian fa	acilities			
Est Total Cost: \$500											
	TOTAL	PRIOR	22/23	23/24	24/25	25/26	26/27	FUTURE	PE	RW	CON
Local Funds	\$350		\$50	\$50	\$50	\$50	\$50	\$100			\$350
TOTAL	\$350		\$50	\$50	\$50	\$50	\$50	\$100			\$350

Escondido, City of MPO ID: ESC08 RTIP #:23-05 Felicita Ave/Juniper Street RTP REF: A-27; B-34 Project Title: RAS (T2-3) Project Description: Juniper Street between Chestnut Street and Vermont Avenue; Felicita TransNet - LSI: CR Avenue between Juniper Street and Escondido Boulevard - The first phase of this project widens Juniper Street between Felicita Avenue and Chestnut Street with Active Transportation Program grant (Juniper Safe Routes to School Project) and Transnet funding. This phase is expected to be completed during Summer 2023. A future phase is to widen Felicita Avenue from Escondido Boulevard to Juniper Street to add one lane in each direction in accordance with the Circulation Element and as needed to address the current failing level of service. Local funds are programmed in FY27/28 to begin design.. Toll Credits will be used to match federal funds for the CON phase Change Reason: Reduce funding Capacity Status:CI **Exempt Category:Non-Exempt** Est Total Cost: \$4,722 Open to Traffic: Phase 1: Dec 2022 Phase 2: Jun 2030 TOTAL PRIOR FUTURE PΕ RW CON 22/23 23/24 24/25 25/26 26/27 \$212 \$162 \$50 \$212 TransNet - LSI \$538 \$538 \$538 TransNet - LSI Carry Over ATP - R \$1,336 \$1,336 \$179 \$1.157 \$2,636 \$286 \$450 \$500 \$1,400 \$250 \$250 \$2,136 Local Funds \$1,498 **TOTAL** \$4,722 \$588 \$286 \$450 \$500 \$1,400 \$429 \$250 \$4,043 PROJECT LAST AMENDED 23-00 TOTAL PRIOR **FUTURE** PΕ RW CON 22/23 23/24 26/27 24/25 25/26 \$2,212 \$162 \$50 \$600 \$1,400 \$2,212 TransNet - LSI \$538 \$538 \$538 TransNet - LSI Carry Over \$1,336 \$1,336 \$179 \$1,157 ATP - R \$2.350 \$450 \$500 \$1.400 \$250 \$250 \$1.850 Local Funds TOTAL \$6.436 \$1,498 \$588 \$450 \$1,100 \$2.800 \$429 \$250 \$5.757

MPO ID: ESC37										RTIP #:	23-05
Project Title:	Pavement Mai	intenance						Trans	Net - LSI:	Maint	
	Various street (crackseal, ch citywide. This City streets. V year. In additionallianes on resur	ipseal, sluannual power in the contraction of the contraction of the properties on the properties of t	urry, sidew roject prov cused on o oject repai	ralk repairs ides for the one of eigh rs lifted sid	s) of varion e mainten t mainten dewalks a	us street e ance and ance zone nd stripes	elements repair of es each bike				
Change Reason:	Increase fundi	ng									
	ty Status:NCI	Exem	pt Categor	v:Safety -	Pavemen	t resurfaci	ing and/or	rehabilitation			
Est Total Cost: \$27,9	85			.,			. 9				
	TOTAL	PRIOR	22/23	23/24	24/25	25/26	26/27	FUTURE	PE	RW	CON
TransNet - LSI	\$8,762		\$1,397	\$1,595	\$869	\$1,361	\$1,747	\$1,793			\$8,762
TransNet - LSI (Cash)	\$1		\$1								\$1
TransNet - LSI Carry Ove	r \$1,028		\$1,028								\$1,028
			\$3,780	\$3,551	\$3,586	\$3,621	\$3,656				\$18,194
Local Funds	\$18,194				ψ0,000	Ψ0,021	, - ,				
Local Funds TOTAL	\$18,194 \$27,985		\$6,206	\$5,146	\$4,455	\$4,982	\$5,403	\$1,793			\$27,985
	\$27,985		\$6,206	\$5,146		. ,		\$1,793			\$27,985
TOTAL	\$27,985	PRIOR	\$6,206	\$5,146 23/24		. ,		\$1,793 FUTURE	PE	RW	\$27,985 CON
TOTAL	\$27,985 ENDED 23-00			. ,	\$4,455	\$4,982	\$5,403		PE	RW	
TOTAL PROJECT LAST AMI	\$27,985 ENDED 23-00 TOTAL		22/23	23/24	\$4,455 24/25	\$4,982 25/26	\$5,403 26/27		PE	RW	CON
PROJECT LAST AMI	\$27,985 ENDED 23-00 TOTAL \$7,457 \$1		22/23 \$1,397	23/24	\$4,455 24/25	\$4,982 25/26	\$5,403 26/27		PE	RW	CON \$7,457
TOTAL PROJECT LAST AMI TransNet - LSI TransNet - LSI (Cash)	\$27,985 ENDED 23-00 TOTAL \$7,457 \$1		22/23 \$1,397 \$1	23/24	\$4,455 24/25	\$4,982 25/26	\$5,403 26/27		PE	RW	CON \$7,457 \$1

MPO ID: ESC38										RTIP #:2	23-05
Project Title:	Pavement R	ehabilitatio	n/Reconstr	ruction				7	ransNet - LS	I: CR	
Project Description:	various road greater than Each year, the need of reha	1" in deptl ne project	n within one rotates to a	e of the cit a new zone	y's 8 mair	ntenance	zones.	nt			
Change Reason:	Reduce fund	ing									
Capac	city Status:NC	I Exem	pt Categor	ry:Safety -	Pavemer	nt resurfac	ing and/o	r rehabilit	ation		
Est Total Cost: \$4,79	94										
	TOTAL	PRIOR	22/23	23/24	24/25	25/26	26/27	FUTURE	E PE	RW	CON
TransNet - LSI	\$2,00	9		\$1,349			\$275	\$38	35		\$2,009
TransNet - LSI (Cash)	\$	3	\$3								\$3
TransNet - LSI Carry Ove	er \$2,78	2	\$2,782								\$2,782
TOTAL	\$4,79	ı	\$2,785	\$1,349			\$275	\$385	5		\$4,794
PROJECT LAST AM	IENDED 23-0	0									
	TOTAL	PRIOR	22/23	23/24	24/25	25/26	26/27	FUTURE	PE	RW	CON
TransNet - LSI	\$6,202			\$1,401	\$1,430	\$1,678	\$1,693				\$6,202
TransNet - LSI (Cash)	\$3		\$3								\$3
TransNet - LSI Carry Ove	er \$2,782		\$2,782								\$2,782
TOTAL	\$8,987		\$2,785	\$1,401	\$1,430	\$1,678	\$1,693				\$8,987

										RTIP #:2	23-05
Project Title:	Traffic Signals	;						Trans	sNet - LSI:	: CR	
	Various Locat improvements Plan. Grant m Program Grar the priority local planning horiz study for furth project also in located at Wa	s Citywide latch fund nt secured cations. Fu con for con er evaluar icludes co	as prioritizing is provolution of Properties	zed in the (ided for a let #1 in the also prograted for the following projects are for the following project #5 idea of improve	City's Loca Highway S LRSP tha med withir #2 & #3 in ntified in th	al Roadwa Safety Imp at improves In the five-y In the LRSI The LRSI	y Safety rovemen s 12 of rear P and This	t			
	Increase fundi	•	ana reosc.								
Capaci	ty Status:NCI	- Exem	pt Categor	V.All Proje	ClS - IIIleis	section sig	HallZallO	n projects at	IIIuiviuuai		
Est Total Cost: \$8,52	7	inters	ections					n projects at			
Est Total Cost: \$8,52	7 TOTAL		ections 22/23	23/24	24/25	25/26	26/27	FUTURE	PE	RW	
Est Total Cost: \$8,52	7 TOTAL \$5,770	inters	22/23 \$1,100							RW	\$5,770
Est Total Cost: \$8,52 TransNet - LSI TransNet - LSI Carry Over	7 TOTAL \$5,770 r \$1,245	inters	22/23 \$1,100 \$1,245	23/24 \$170	24/25	25/26	26/27	FUTURE		RW	\$5,770 \$1,245
Est Total Cost: \$8,52 TransNet - LSI TransNet - LSI Carry Over Local Funds	7 TOTAL \$5,770 \$1,245 \$1,512	inters	22/23 \$1,100 \$1,245 \$1,162	23/24 \$170 \$350	24/25 \$1,500	25/26 \$1,500	26/27 \$750	FUTURE \$750		RW	\$1,512
Est Total Cost: \$8,52 TransNet - LSI TransNet - LSI Carry Over	7 TOTAL \$5,770 r \$1,245	inters	22/23 \$1,100 \$1,245	23/24 \$170	24/25	25/26	26/27	FUTURE		RW	\$5,770 \$1,245
Est Total Cost: \$8,52 TransNet - LSI TransNet - LSI Carry Over Local Funds	7 TOTAL \$5,770 \$1,245 \$1,512 \$8,527	PRIOR	22/23 \$1,100 \$1,245 \$1,162	23/24 \$170 \$350	24/25 \$1,500	25/26 \$1,500	26/27 \$750	FUTURE \$750		RW	\$5,770 \$1,245 \$1,512
Est Total Cost: \$8,52 TransNet - LSI TransNet - LSI Carry Over Local Funds TOTAL	7 TOTAL \$5,770 \$1,245 \$1,512 \$8,527	PRIOR	22/23 \$1,100 \$1,245 \$1,162	23/24 \$170 \$350	24/25 \$1,500	25/26 \$1,500	26/27 \$750	FUTURE \$750		RW	\$5,770 \$1,245 \$1,512
Est Total Cost: \$8,52 TransNet - LSI TransNet - LSI Carry Over Local Funds TOTAL	7 TOTAL \$5,770 \$1,245 \$1,512 \$8,527 ENDED 23-00	PRIOR	22/23 \$1,100 \$1,245 \$1,162 \$3,507	23/24 \$170 \$350 \$520	24/25 \$1,500 \$1,500	25/26 \$1,500 \$1,500	26/27 \$750 \$750	\$750	PE		\$5,770 \$1,245 \$1,512 \$8,527
Est Total Cost: \$8,52 TransNet - LSI TransNet - LSI Carry Over Local Funds TOTAL PROJECT LAST AME	7 TOTAL \$5,770 \$1,245 \$1,512 \$8,527 ENDED 23-00 TOTAL \$2,400	PRIOR	22/23 \$1,100 \$1,245 \$1,162 \$3,507	23/24 \$170 \$350 \$520	24/25 \$1,500 \$1,500	25/26 \$1,500 \$1,500	26/27 \$750 \$750	\$750	PE		\$5,770 \$1,245 \$1,512 \$8,527
Est Total Cost: \$8,52 TransNet - LSI TransNet - LSI Carry Over Local Funds TOTAL PROJECT LAST AME	7 TOTAL \$5,770 \$1,245 \$1,512 \$8,527 ENDED 23-00 TOTAL \$2,400	PRIOR	22/23 \$1,100 \$1,245 \$1,162 \$3,507	23/24 \$170 \$350 \$520	24/25 \$1,500 \$1,500	25/26 \$1,500 \$1,500	26/27 \$750 \$750	\$750	PE		\$5,770 \$1,245 \$1,512 \$8,527 CON \$2,400

MPO ID: ESC50										RTIP #:2	23-05
Project Title:	Lincoln Parkv	vay Mediar	n Improven	nents					(T2-3)		
Project Description:	Lincoln Park	way/Avenu	e from Gai	rrick Way	to Fig Stre	eet (.21 m	iles) -	Tran	sNet - LSI:	CR	
,	This project u	ipdates the	Specific A	Alignment	Plan for L	incoln					
	Parkway/Ave	nue to add	ress the c	urrent cap	acity defi	ciency and	d improve				
	safety. Future	e year prog	ramming i	s projecte	d to comp	olete envir	onmental				
	review, desig		_		-						
	between Gar				•		•				
	medians, side	-	•		-	•					
	intersection a				•	•					
Change Reason:	Increase fund		ŭ	, ,	,	,					
	city Status:NC	🍑 .,	ot Categor	v:Safety -	Adding m	edians					
Est Total Cost: \$8,3		LXOIII	or ourogo.	y.ou.ory	7 (44)						
ESt Total Cost. 30,3											
	TOTAL	_	22/23	23/24	24/25	25/26	26/27	FUTURE	PE	RW	COI
TransNet - LSI	\$0										
Local Funds	\$8,340		\$750	\$250	\$2,424	\$2,624	\$2,292		\$750		\$7,590
TOTAL	\$8,340		\$750	\$250	\$2,424	\$2,624	\$2,292		\$750		\$7,590
PROJECT LAST AN	MENDED 23-0)									
	TOTAL	PRIOR	22/23	23/24	24/25	25/26	26/27	FUTURE	PE	RW	CON
TransNet - LSI	\$707					\$707					\$707
	\$6,054		\$750	\$672	\$1,128	\$2,244	\$1,260		\$750		\$5,304
Local Funds	ψ0,001										

MPO ID: ESC51										RTIP #:2	23-05
Project Title:	Comprehensiv	ve Active	Transporta	tion Strate	gy						
Project Description:	A Comprehen current infrast transportation Mobility Elem- lane and side to improve the FY28 are including highest priorit	tructure and the control of the cont	nd demand This study General Pl nectivity to e priority faci natching fu	to develop also include an. The Co ensure tha lities. Fund ands for gra	o a well-co des an up ATS will e t limited re ds budgete int applica	onnected a date to the valuate transcess a esources a ed in FY25	active e ail, bike are used 5 through				
Change Reason:	Increase fund	ing, Revis	se funding b	etween fis	scal years						
Capac	ity Status:NCI	Exem	pt Categor	y:Air Quali	ty - Bicyc	le and peo	destrian f	acilities			
Est Total Cost: \$3,00	00										
	TOTAL	PRIOR	22/23	23/24	24/25	25/26	26/27	FUTURE	PE	RW	CON
TransNet - LSI	\$2,500			\$250	\$250	\$500	\$750	\$750	\$250		\$2,250
TransNet - LSI Carry Ove	er \$500		\$500						\$250		\$250
TOTAL	\$3,000		\$500	\$250	\$250	\$500	\$750	\$750	\$500		\$2,500
PROJECT LAST AM	ENDED 23-00)									
	TOTAL	PRIOR	22/23	23/24	24/25	25/26	26/27	FUTURE	PE	RW	CON
TransNet - LSI	\$1,850			\$250	\$400	\$600	\$600				\$1,850
TransNet - LSI Carry Ove	er \$500		\$500						\$250		\$250
TOTAL	\$2,350		\$500	\$250	\$400	\$600	\$600		\$250		\$2,100

MPO ID: ESC52										RTIP #:2	3-05
Project Title:	Bear Valley Pa	arkway at	Sunset					RA	S (T2-3)		
Project Description:	Bear Valley P of Bear Valley Residential pr	/ Parkway	from the	southerly I	`	,	idening				
Change Reason:	Reduce fundir	ng, Revise	funding b	etween fis	scal years						
Сара	city Status:NCI	Exemp	ot Categoi	ry:Other -	Engineerir	ng studies					
Est Total Cost: \$3,5	575										
	TOTAL	PRIOR	22/23	23/24	24/25	25/26	26/27	FUTURE	PE	RW	CON
Local Funds	\$3,575		\$575		\$500	\$250	\$500	\$1,750	\$575		\$3,000
TOTAL	\$3,575		\$575		\$500	\$250	\$500	\$1,750	\$575		\$3,000
PROJECT LAST AN	MENDED 23-00)									
	TOTAL	PRIOR	22/23	23/24	24/25	25/26	26/27	FUTURE	PE	RW	CON
Local Funds	\$3,682		\$575	\$1,857	\$1,250				\$2,432		\$1,250
TOTAL	\$3,682		\$575	\$1,857	\$1,250				\$2,432		\$1,250

MPO ID: ESC55										RTIP #:2	3-05
Project Title:	Midway and E	. Valley D	rainage In	nproveme	nts			7	ransNet - LSI:	CR	
Project Description:	E Valley Parks and upsize the the floodplain. between Ash a Parkway and I improvements \$34.7M. The 0 the project. The matching fund	e existing The FEM and Citrus Lincoln A The pre City is see ne funds p	system to IA floodplas, and alor we have be liminary dreking a gra	remove sain areas ang Midwayeen studie rainage stort to cove	tructures a along E. V Drive, be d to deter udy estima r 75% or	and roadwalley Parkatween Beamine necestates a total	vays from way, ar Valley essary I cost of e costs of				
Capac	Reduce fundin	g	pt Categor	ry:Other -	Transpor	tation enh	ancement	activities			
	700										
Est Total Cost: \$34,7		PRIOR	22/23	23/24	24/25	25/26	26/27	FUTURE	PE	RW	CON
TransNet - LSI	700 TOTAL \$2,200	PRIOR	22/23 \$2,200	23/24	24/25	25/26	26/27	FUTURE	PE \$2,200	RW	CON
	TOTAL	PRIOR		23/24	24/25	25/26	26/27	FUTURE		RW	CON
TransNet - LSI	TOTAL \$2,200	PRIOR	\$2,200	23/24	24/25	25/26	26/27	FUTURE	\$2,200	RW	CON
TransNet - LSI Local Funds	\$2,200 \$803 \$3,003	PRIOR	\$2,200 \$803	23/24	24/25	25/26	26/27	FUTURE	\$2,200 \$803	RW	CON
TransNet - LSI Local Funds TOTAL	\$2,200 \$803 \$3,003	PRIOR	\$2,200 \$803	23/24	24/25	25/26	26/27	FUTURE	\$2,200 \$803 \$3,003	RW	CON
TransNet - LSI Local Funds TOTAL	\$2,200 \$803 \$3,003		\$2,200 \$803 \$3,003						\$2,200 \$803 \$3,003		
TransNet - LSI Local Funds TOTAL PROJECT LAST AM	\$2,200 \$803 \$3,003 \$1ENDED 23-00		\$2,200 \$803 \$3,003	23/24	24/25				\$2,200 \$803 \$3,003		CON

Escondido, City of

MPO ID: ESC56 RTIP #:23-05

Project Title: Escondido Creek Trail Project

Project Description: Improvements to approximately 4.5 miles of the Escondido Creek Trail

(between Harmony Grove Road and Midway Drive). Work to include

resurfacing, striping, landscaping, fencing, and lighting.

Change Reason: Increase funding

Capacity Status:NCI Exempt Category: Air Quality - Bicycle and pedestrian facilities

Est Total Cost: \$13,128

	TOTAL	PRIOR	22/23	23/24	24/25	25/26	26/27	FUTURE	PE	RW	CON
TransNet - LSI	\$900		\$260	\$320	\$320						\$900
TransNet - LSI Carry Over	\$2,368		\$2,368								\$2,368
TOTAL	\$3,268		\$2,628	\$320	\$320						\$3,268

* Additional funding provide by California Coastal Conservancy Grant of \$8.5 M and \$1M ARPA funds

PROJECT LAST AMENI	DED 23-0	0									
	TOTAL	PRIOR	22/23	23/24	24/25	25/26	26/27	FUTURE	PE	RW	CON
TransNet - LSI	\$260		\$260								\$260
TransNet - LSI Carry Over	\$2,368		\$2,368								\$2,368
TOTAL	\$2,628		\$2,628								\$2,628

MPO ID: ESC57 RTIP #:23-05

Project Title: South Escondido Access Improvement Project

Project Description: Intersection at Centre City Parkway and Brotherton Road - Centre City

Parkway at Brotherton Road - Install a new traffic signal and

ADA-compliant improvements; frontage streets S. Centre City Parkway and S. Escondido Boulevard to be included in the design. Project to include landscape and hardscape improvements. Centre City Parkway at S. Escondido Boulevard - Restrict left turns from S. Escondido Boulevard

and install new ADA-compliant improvements.

Change Reason: New Project

Capacity Status: NCI Exempt Category: All Projects - Intersection signalization projects at individual

intersections

Est Total Cost: \$1,925

00										
00			\$1,400							\$1,400
525		\$350	\$175					\$350		\$175
25		\$350	\$1,575					\$350		\$1,575
65	5525 , 925	5525	\$350	\$350 \$175	\$350 \$175	\$350 \$175	\$350 \$175	\$350 \$175	\$350 \$175 \$350	\$350 \$175 \$350

MPO ID: ESC58										RTIP #:2	3-05
Project Title:	Escondido Cre	ek Draina	ige Capaci	ty Upgrad	es			Trar	nsNet - LSI:	CR	
Project Description:	various roads over six miles flooding and in Facility Plan.	of deficier	nt capacity	storm dra	ins to alle	viate loca	lized				
Change Reason:	New Project										
Capac	city Status:NCI	Exemp	ot Category	:Safety -	Hazard el	imination	program				
Est Total Cost: \$7,6	80										
	TOTAL	PRIOR	22/23	23/24	24/25	25/26	26/27	FUTURE	PE	RW	CON
TransNet - LSI	\$7,680			\$480	\$1,800	\$1,800	\$1,800	\$1,800	\$480		\$7,200
TOTAL	\$7,680			\$480	\$1,800	\$1,800	\$1,800	\$1,800	\$480		\$7,200

Imperial Beach, City of

MPO ID: IB02										RTIP #:	23-05
Project Title: St	eet Mainte	nance Ope	erations					7	ransNet -	LSI: Maint	
	arious locati vement rep	•	entative m	aintenance	e - slurry s	seals and	ocalized				
Change Reason: Re	duce fundi	ng									
Capacity	Status:NCI	Exem	pt Categor	y:Safety - I	Pavement	resurfacii	ng and/or	rehabilit	tation		
Est Total Cost: \$6,133											
	TOTAL	PRIOR	22/23	23/24	24/25	25/26	26/27	FUTURI	E P	E RW	CON
TransNet - L	\$1,655	\$1,655									\$1,655
TransNet - LSI	\$3,860	\$2,637	\$190	\$165	\$267	\$296	\$305				\$3,860
TransNet - LSI Carry Over	\$618	\$507	\$111								\$618
TOTAL	\$6,133	\$4,799	\$301	\$165	\$267	\$296	\$305				\$6,133
PROJECT LAST AMEN	IDED 23-00)									
	TOTAL	PRIOR	22/23	23/24	24/25	25/26	26/27	FUTURE	PI	RW	CON
TransNet - L	\$1,655	\$1,655									\$1,655
TransNet - LSI	\$4,026	\$2,637	\$190	\$203	\$307	\$339	\$350				\$4,026
TransNet - LSI Carry Over	\$618	\$507	\$111								\$618
TOTAL	\$6,299	\$4,799	\$301	\$203	\$307	\$339	\$350				\$6,299

ID40											
MPO ID: IB12										RTIP #:2	3-05
Project Title:	Major Street I	mproveme	ents					Tra	ansNet - LSI:	CR	
	Various Loca 1", new sidew					, 0	ter than				
Change Reason: F	Reduce fundii	ng									
Capaci	ty Status:NCI	Exem	ot Categor	y:Safety - I	Pavement	t resurfacii	ng and/or	rehabilitat	tion		
Est Total Cost: \$9,22	9										
	TOTAL	PRIOR	22/23	23/24	24/25	25/26	26/27	FUTURE	PE	RW	CON
TransNet - L (Cash)	\$200	\$200									\$200
TransNet - LSI	\$6,682	\$4,117	\$383	\$158	\$623	\$692	\$711		\$1,700		\$4,982
TransNet - LSI Carry Over	\$2,347	\$2,088	\$259						\$854		\$1,493
TOTAL	\$9,229	\$6,405	\$642	\$158	\$623	\$692	\$711		\$2,554		\$6,675
PROJECT LAST AME	ENDED 23-00)							J.		
	TOTAL	PRIOR	22/23	23/24	24/25	25/26	26/27	FUTURE	PE	RW	CON
TransNet - L (Cash)	\$200	\$200									\$200
TransNet - LSI	\$7,070	\$4,117	\$383	\$247	\$716	\$790	\$816		\$1,739		\$5,331
TransNet - LSI Carry Over	\$2,347	\$2,088	\$259						\$854		\$1,493
TOTAL	\$9,617	\$6,405	\$642	\$247	\$716	\$790	\$816		\$2,593		\$7,024

La Mesa, City of

MPO ID: LAM17									I	RTIP #:2	23-05
Project Title:	Street Constru	uction (CR	2)					7	ransNet - LSI:	CR	
	Resurfacing F streets that ar including rem- construction c surface	re in poor oval of exi	condition ar sting paver	nd in need ment grea	d of major ter than 1'	reconstrue " in depth,	ction and	/			
Change Reason:	Reduce fundir	ng									
Capac	ity Status:NCI	Exem	ot Category	:Safety -	Pavement	resurfacir	ng and/or	rehabili	tation		
Est Total Cost: \$4,66	60										
	TOTAL	PRIOR	22/23	23/24	24/25	25/26	26/27	FUTUR	E PE	RW	CON
TransNet - CP	\$2,500	\$2,500							\$150		\$2,350
TransNet - L	\$1,100	\$1,100							\$100		\$1,000
TransNet - LSI	\$665	\$668	\$(3)						\$80		\$585
TransNet - LSI Carry Ove	er \$392	\$392									\$392
TOTAL	\$4,657	\$4,660	\$(3)						\$330		\$4,327
PROJECT LAST AM	ENDED 14-30)									
	TOTAL	PRIOR	22/23	23/24	24/25	25/26	26/27	FUTURE	PE	RW	CON
TransNet - CP	\$2,500	\$2,500							\$150		\$2,350
TransNet - L	\$1,100	\$1,100							\$100		\$1,000
TransNet - LSI	\$668	\$668							\$80		\$588
TransNet - LSI Carry Ove	er \$392	\$392									\$392
TOTAL	\$4,660	\$4,660							\$330		\$4,330

MPO ID: LAM40										RTIP #:2	23-05
Project Title:	Street Recons	struction (CR)					Tra	nsNet - LSI:	CR	
Project Description:	In La Mesa, v construction of depth, to prov	of a new s	tructural pa	vement su							
Change Reason:	Increase fund	ing									
Capac	city Status:NCI	Exem	pt Category	y:Safety - I	Pavement	resurfacii	ng and/or	rehabilitat	ion		
Est Total Cost: \$2,9	34										
	TOTAL	PRIOR	22/23	23/24	24/25	25/26	26/27	FUTURE	PE	RW	CON
TransNet - LSI	\$2,714		\$164	\$450	\$700	\$700	\$700				\$2,714
TransNet - LSI Carry Ove	er \$220		\$220								\$220
TOTAL	\$2,934		\$384	\$450	\$700	\$700	\$700				\$2,934
PROJECT LAST AM	1ENDED 23-01	l									
	TOTAL	PRIOR	22/23	23/24	24/25	25/26	26/27	FUTURE	PE	RW	CON
TransNet - LSI	\$2,714		\$164	\$450	\$700	\$700	\$700				\$2,714
TransNet - LSI Carry Ove	er \$217		\$217								\$217
TOTAL	\$2,931		\$381	\$450	\$700	\$700	\$700				\$2,931

North County Transit District

TOTAL

\$237,247

\$34,048

\$42,987

\$47,517

\$57,094

\$55,600

\$237,247

MPO ID: NCTD02 RTIP #:23-05 Preventive Maintenance Project Title: Project Description: NCTD service area - This project funds preventive maintenance for the District bus fixed route, paratransit, rail, facilities, maintenance of way and signals. Reduce funding Change Reason: Capacity Status:NCI Exempt Category: Mass Transit - Transit operating assistance Est Total Cost: \$227,786 TOTAL PRIOR **FUTURE** RW CON PΕ 22/23 23/24 24/25 25/26 26/27 \$119,993 \$20,039 \$21,070 \$27,905 \$28,489 \$119.993 FTA 5307 \$22,491 FTA 5337 \$73,475 \$1,398 \$15,084 \$17,667 \$19,505 \$19,821 \$73,475 \$9,124 \$1,826 \$1,824 \$1,824 \$1,824 \$1,824 \$9,124 SB1 - SGR \$643 \$3,900 \$3,900 \$8,443 SB1 - SRA Commuter \$8,443 SB1 - TIRCP \$765 \$765 \$765 \$1,979 \$414 \$1,566 \$1,979 State Cash \$3,546 \$14,007 TDA \$14,007 \$4.148 \$6,313 \$227,786 TOTAL \$227,786 \$26,480 \$57,094 \$55,600 \$41,095 \$47,517 PROJECT LAST AMENDED 23-03 TOTAL **PRIOR** RW CON 26/27 **FUTURE** PΕ 22/23 23/24 24/25 25/26 \$24,473 \$121,976 \$121,976 \$20,039 \$21,070 \$27,905 \$28,489 FTA 5307 \$79,061 \$6,984 \$15,084 \$17,667 \$19,505 \$19,821 \$79,061 FTA 5337 \$1,826 SB1 - SGR \$9,124 \$1,824 \$1,824 \$1,824 \$1,824 \$9,124 \$8,443 \$643 \$3,900 \$3,900 \$8,443 SB1 - SRA Commuter \$765 \$765 \$765 SB1 - TIRCP State Cash \$1,979 \$414 \$1,566 \$1,979 \$15,899 \$6,040 \$6,313 \$3,546 \$15,899 TDA

North County Transit District

MPO ID: NCTD05 RTIP #:23-05 Bus Revenue Vehicle Purchases & Related Equipment Project Title: Project Description: NCTD service area - This project funds the programmatic replacement of fixed route buses that have reached the end of their service life, and the programmatic rebuild of fixed route buses engines and transmissions. The twenty-two (22) non-revenue vehicle purchase includes: Five (5) standard cab trucks with service body, One (1) stake bed standard cab truck, One (1) shop truck with combination body and lift gate, One (1) crew cab four-wheel drive truck, Two (2) extended cab, service body, four-wheel drive trucks, Six (6) standard SUVs, Six (6) four-wheel drive, small SUVs. The eight (8) Hydrogen Fuel Cell Electric Bus purchase includes: Eight (8) New Flyer Xcelsior CHARGE H2 40 foot, 37 passenger, hydrogen fuel cell electric buses. Change Reason: Delete fund source, Reduce funding Capacity Status:NCI Exempt Category: Mass Transit - Purchase new buses and rail cars to replace existing vehicles or minor expansions of fleet Est Total Cost: \$122,864 TOTAL **PRIOR** 22/23 23/24 24/25 26/27 **FUTURE** PΕ RW CON 25/26 \$1,509 \$1,509 \$1,509 TransNet - MC TransNet - Transit (Cash) \$1,155 \$1,155 \$1,155 \$49,104 FTA 5307 \$49,104 \$49.104 \$4,622 \$4,622 \$4,622 FTA 5309 (Bus) \$2,036 \$2,036 \$2,036 FTA 5311 FTA 5339 \$15,626 \$8,478 \$5,270 \$470 \$470 \$470 \$470 \$15,626 \$578 \$578 \$578 FTA Funds - AR-5311 \$15,124 \$5,220 Other State - LCTOP \$1,200 \$2,901 \$2,901 \$2,901 \$15,124 SB1 - SGR \$1,604 \$1,604 \$1,604 \$3,237 \$2,650 \$3,237 \$117 \$117 \$117 \$117 \$117 STA TCRP \$7,700 \$7,700 \$7,700 \$13,060 \$13,060 \$13,060 Local Funds \$7,509 \$7.509 \$7,509 TDA **TOTAL** \$122,864 \$105,225 \$6,587 \$3,488 \$3,488 \$3,488 \$587 \$122,864 PROJECT LAST AMENDED 23-03 TOTAL **PRIOR FUTURE** PΕ RW CON 22/23 23/24 24/25 25/26 26/27 \$1,509 \$1.509 \$1.509 TransNet - MC \$1.155 \$1.155 \$1.155 TransNet - Transit (Cash) FTA 5307 \$49,104 \$49,104 \$49,104 \$4,622 \$4,622 \$4,622 FTA 5309 (Bus) \$2,036 FTA 5311 \$2,036 \$2,036 \$15.626 \$8,478 \$470 \$470 \$470 \$15.626 FTA 5339 \$5,270 \$470 \$578 \$578 \$578 FTA Funds - AR-5311 \$15,124 \$5,220 \$1,200 \$2,901 \$2,901 \$2,901 \$15,124 Other State - LCTOP \$1,604 \$1,604 \$1,604 SB1 - SGR \$3,237 \$2,650 \$117 \$117 \$117 \$117 \$117 \$3,237 STA \$7,700 \$7,700 \$7,700 **TCRP** \$13,060 \$13,060 Local Funds \$13,060 \$7.865 \$7.509 \$7.865 \$356 TDA TOTAL \$123.220 \$105.225 \$6.587 \$3.844 \$3,488 \$3 488 \$587 \$123.220

North County Transit District

MPO ID: NCTD06 RTIP #:23-05

Project Title: Bus/Rail Support Equipment & Facilities

Project Description: NCTD service area - This project funds District state of good repair

projects, including the repair, replacement and upgrade of fixed route and rail operations facilities and equipment, including information technology

and fare revenue equipment

Change Reason: Increase funding

Capacity Status:NCI Exempt Category:Mass Transit - Purchase of office, shop and operating equipment for

existing facilities

Est Total Cost: \$97,037

	TOTAL	PRIOR	22/23	23/24	24/25	25/26	26/27	FUTURE	PE	RW	CON
FTA 5307	\$36,848	\$33,112	\$3,736								\$36,848
FTA 5309 (Bus)	\$332	\$332									\$332
FTA 5337	\$16,301	\$11,466	\$4,798	\$37							\$16,301
FTA 5339	\$11,340	\$4,327	\$1,364	\$1,383	\$1,402	\$1,422	\$1,442				\$11,340
Federal DiscCPF-TransInfra	\$1,718		\$1,718								\$1,718
Transit Security (TSGP)	\$1,538	\$1,538									\$1,538
SB1 - TIRCP	\$4,292		\$130		\$1,363	\$1,400	\$1,400				\$4,292
STA	\$8,595	\$3,784	\$1,285	\$2,474	\$346	\$351	\$355				\$8,595
Local Funds	\$10,049	\$10,049									\$10,049
TDA	\$6,024	\$6,000	\$24								\$6,024
TOTAL	\$97,037	\$70,608	\$13,055	\$3,894	\$3,111	\$3,173	\$3,197				\$97,037

PROJECT LAST AMEND	ED 23-0	3									
	TOTAL	PRIOR	22/23	23/24	24/25	25/26	26/27	FUTURE	PE	RW	CON
FTA 5307	\$35,185	\$33,112	\$2,073								\$35,185
FTA 5309 (Bus)	\$332	\$332									\$332
FTA 5337	\$16,700	\$11,466	\$5,196	\$37							\$16,700
FTA 5339	\$11,395	\$4,327	\$1,419	\$1,383	\$1,402	\$1,422	\$1,442				\$11,395
Federal DiscCPF-TransInfra	\$1,718		\$1,718								\$1,718
Transit Security (TSGP)	\$1,538	\$1,538									\$1,538
SB1 - TIRCP	\$4,292		\$130		\$1,363	\$1,400	\$1,400				\$4,292
STA	\$8,199	\$3,784	\$1,285	\$2,078	\$346	\$351	\$355				\$8,199
Local Funds	\$10,049	\$10,049									\$10,049
TDA	\$6,024	\$6,000	\$24								\$6,024
TOTAL	\$95,432	\$70,608	\$11,845	\$3,498	\$3,111	\$3,173	\$3,197				\$95,432

North County Transit District

TOTAL

\$24,241

\$9,940

\$8,132

\$3,008

\$2,157

\$1,005

MPO ID: NCTD18 RTIP #:23-05 Rail-Right-of-Way State of Good Repair & Improvements Project Title: Project Description: NCTD service area - This project funds various District state of good repair projects and programs for the rail right of way, grade crossing replacement, right-of-way (ROW) drainage improvement, and programmatic replacement of rail ties and rail grinding. This project also funds the bridge replacement projects for BR.257.2, BR 207.6, BR 207.8 and BR 209.9 Change Reason: Add new funding source, Increase funding Capacity Status:NCI Exempt Category: Mass Transit - Track rehabilitation in existing right of way Est Total Cost: \$30,641 TOTAL PRIOR **FUTURE** PΕ RW CON 24/25 25/26 26/27 FTA 5337 \$6,311 \$2,400 \$400 \$9,111 \$9,111 Federal Disc.-CPF-TransInfra \$7,000 \$7,000 \$7,000 \$12,656 SB1 - TIRCP \$12,656 \$2,905 \$3,982 \$2,608 \$2,157 \$1,005 \$1,874 \$44 \$1,830 \$1,874 STA **TOTAL** \$30,641 \$9,260 \$15,212 \$3,008 \$2,157 \$1,005 \$30,641 PROJECT LAST AMENDED 23-03 TOTAL **PRIOR** RW CON 22/23 23/24 24/25 25/26 26/27 **FUTURE** PΕ \$9,791 \$6,991 \$2,400 \$400 \$9,791 FTA 5337 \$12,656 \$2,905 \$3,982 \$2,608 \$2,157 \$1,005 \$12,656 SB1 - TIRCP \$1,794 \$1,794 STA \$44 \$1,750

\$24,241

North County Transit District

PROJECT LAST AMENDED 23-03

TransNet - MC

SB1 - SRA Commuter

FTA 5337

TOTAL

STA

TOTAL

\$13,100

\$2,914

\$10,757

\$3,330

\$30,101

PRIOR

22/23

\$418

\$3,800

\$2,602

\$6,820

MPO ID: NCTD20 RTIP #:23-05 Rail Vehicles & Related Equipment Project Title: Project Description: NCTD service area - This project funds the District state of good repair projects and programs replacing, repairing and rehabilitating the District COASTER and SPRINTER rail fleets, which includes the purchase of replacement locomotives, and Diesel Multiple Unit (DMU) rehabilitation and component overhauls. Change Reason: Increase funding Capacity Status:NCI Exempt Category: Mass Transit - Purchase new buses and rail cars to replace existing vehicles or minor expansions of fleet Est Total Cost: \$37,181 TOTAL PRIOR FUTURE PE RW CON 22/23 23/24 24/25 25/26 26/27 \$13,100 \$13,100 \$13,100 TransNet - MC \$8,578 \$1,368 \$8,578 \$6,082 \$1,128 FTA 5337 \$3.800 \$3.157 \$10.757 \$10,757 \$3.800 SB1 - SRA Commuter STA \$4,746 \$2,602 \$1,520 \$342 \$282 \$4,746 \$12,484 \$19,788 \$282 \$37,181 **TOTAL** \$37,181 \$4,627

24/25

\$1,128

\$3,157

\$342

\$4,627

23/24

\$13,100

\$1,368

\$3,800

\$18,372

\$104

25/26

\$282

\$282

26/27

FUTURE

PΕ

RW

CON

\$13,100 \$2,914

\$10,757

\$3.330

\$30,101

Wednesday	June 2	8 2023

North County Transit District MPO ID: NCTD34 RTIP #:23-05 Transit Service Operating Support Project Title: Project Description: NCTD service area - This project funds operating costs for existing fixed route and rail transit service, including rural services. Change Reason: Increase funding Capacity Status:NCI Exempt Category: Mass Transit - Transit operating assistance Est Total Cost: \$518,712 FUTURE TOTAL PRIOR PΕ RW CON 22/23 23/24 24/25 25/26 26/27 \$31,859 \$7,305 \$5,865 \$6,057 \$6,235 \$6,397 \$31,859 TransNet - BRT/Rail Ops TransNet - TSI \$68,335 \$16,416 \$16,704 \$17,308 \$17,907 \$68,335 \$18,471 \$18,471 \$18,471 TransNet - Transit \$488 \$488 \$488 \$488 \$2,441 FTA 5311 \$2,441 \$488 Other State - LCTOP \$2,901 \$2,901 \$2,901 \$137,913 \$8,030 \$5.146 \$10,283 \$103,838 \$10,616 \$137,913 STA \$49,848 \$48,568 \$57,729 \$256,792 \$256,792 \$48,063 \$52,584 TDA **TOTAL** \$518,712 \$82,087 \$76,771 \$82,199 \$181,052 \$96,602 \$518,712 PROJECT LAST AMENDED 23-03 TOTAL **PRIOR FUTURE** RW CON 22/23 23/24 24/25 25/26 26/27 PΕ \$31,859 \$7,305 \$5,865 \$6,057 \$6,235 \$6,397 \$31,859 TransNet - BRT/Rail Ops TransNet - TSI \$68,335 \$16,416 \$16,704 \$17,308 \$17,907 \$68,335 \$18,471 \$18,471 \$18,471 TransNet - Transit \$2,441 \$488 \$2,441 \$488 \$488 \$488 \$488 FTA 5311 \$2,901 \$2,901 \$2,901 Other State - LCTOP STA \$139,805 \$8,030 \$7,038 \$10,283 \$103,838 \$10,616 \$139,805 \$254,544 \$49,848 \$46,320 \$48,063 \$52,584 \$57,729 \$254,544 TDA

TOTAL

\$518,356

\$82,087

\$76,415

\$82,199

\$181,052

\$96,602

\$518,356

North County Transit District

MPO ID: SAN260										RTIP #:2	23-05
Project Description: In the train 30-r	n sets to p minute peads ds for the (ego Regio rovide mo ak period CON pha	ore freque serviceTo	ne COASTE nt commute oll Credits wi	r rail servi	ice, includi	ng		P REF: TL00 NDAG ID: 1:	,	
Capacity	Status:CI	Exem	pt Catego	ory:Non-Exe	mpt						
Est Total Cost: \$58,800		(Open to Tr	raffic: May 2	024						
	TOTAL	PRIOR	22/23	23/24	24/25	25/26	26/27	FUTURE	PE	RW	CON
TransNet - CP	\$0	\$24,526	\$(14,000)	\$(10,526)							
TransNet - MC	\$25,000	\$14,009	\$10,968	\$23							\$25,000
SB1 - LPP Formula	\$21,200	\$21,200									\$21,200
TDA	\$12,600		\$12,600								\$12,600
TOTAL	\$58,800	\$59,735	\$9,568	\$(10,503)							\$58,800
PROJECT LAST AMEND	ED 23-00)							l.		
	TOTAL	PRIOR	22/23	23/24	24/25	25/26	26/27	FUTURE	PE	RW	CON
TransNet - CP	\$0	\$24,526	\$(14,000)	\$(10,526)							
TransNet - MC	\$25,000	\$3,700	\$8,200	\$13,100							\$25,000
SB1 - LPP Formula	\$21,200	\$21,200									\$21,200
TDA	\$12,600	\$12,600									\$12,600

San Diego Association of Governments

MPO ID: SAN11A										RTIP #:	23-05
Project Title:	Regional Ride	share Pro	gram					R	TP REF: A-72	2 (2021)	
Project Description:	Countywide - Management CON phase			•				33	ANDAG ID: 3 310704, 3310 501001	<i>'</i>	
Change Reason:	Increase fund	ing									
Capa	city Status:NCI	Exem	ot Categoi	ry:Air Qual	ity - Ride	-sharing a	nd van-po	ooling pro	gram		
Est Total Cost: \$46,	253										
	TOTAL	PRIOR	22/23	23/24	24/25	25/26	26/27	FUTURE	PE	RW	CON
CMAQ	\$44,753		\$12,753	\$7,000	\$7,000	\$9,000	\$9,000				\$44,753
Local Funds	\$1,500		\$1,500								\$1,500
TOTAL	\$46,253		\$14,253	\$7,000	\$7,000	\$9,000	\$9,000				\$46,253
PROJECT LAST AN	MENDED 23-00)									
	TOTAL	PRIOR	22/23	23/24	24/25	25/26	26/27	FUTURE	PE	RW	CON
CMAQ	\$35,000		\$7,000	\$7,000	\$7,000	\$7,000	\$7,000				\$35,000
TOTAL	\$35,000		\$7,000	\$7,000	\$7,000	\$7,000	\$7,000				\$35,000

MPO ID: SAN13									I	RTIP #:2	23-05
Project Title: Jo	oint Transit (Operation	s Center					SA	NDAG ID: 1	142600	
S	Regionwide - everal Intelli egional archi	gent Tran	,				•	9	RMARK NO: 008-BUSP-0		
Change Reason: R	educe fundir	ng, Revise	e funding b	etween fisc	cal years						
Capacity	y Status:NCI		npt Categor nunications	-	ansit - Cor	nstruction	or renova	ation of pov	wer, signal, a	ınd	
Est Total Cost: \$2,085											
	TOTAL	PRIOR	22/23	23/24	24/25	25/26	26/27	FUTURE	PE	RW	CON
TransNet - H	\$0										
FTA 5309 (Bus)	\$1,668	\$1,668									\$1,668
Loc Funds - Toll Funds	\$417	\$112	\$200	\$70	\$35				\$4		\$413
TOTAL	\$2,085	\$1,780	\$200	\$70	\$35				\$4		\$2,081
PROJECT LAST AME	NDED 23-00)									
	TOTAL	PRIOR	22/23	23/24	24/25	25/26	26/27	FUTURE	PE	RW	CON
TransNet - H	\$1	\$1									\$1
FTA 5309 (Bus)	\$1,668	\$1,668									\$1,668
Loc Funds - Toll Funds	\$417	\$156	\$181	\$80					\$4		\$413
TOTAL	\$2,086	\$1,825	\$181	\$80					\$4		\$2,082

San Diego Association of Governments

MPO ID: SAN26C	or Govern	illelits								RTIP #:	23-05
Project Title: SF	R 15 Bus Ra	apid Trans	sit (BRT) Mi	d-City Cer	nterline St	ations		RT	P REF: A-20)	
	n SR 15 at w BRT trar	•		-		rd const	ruct two	SA	NDAG ID: 1	201507	
Change Reason: Re	evise fundin	g betweer	n fiscal year	rs .							
Capacit	y Status:CI	Exem	pt Category	:Non-Exe	mpt						
Est Total Cost: \$62,615	5	C	open to Tra	ffic: Feb 2	018						
	TOTAL	PRIOR	22/23	23/24	24/25	25/26	26/27	FUTURE	PE	RW	CON
TransNet - MC	\$39,465	\$38,523	\$350	\$592					\$8,070	\$48	\$31,347
CMAQ	\$21,428	\$21,428									\$21,428
FTA 5307	\$1,722	\$1,722							\$761		\$961
TOTAL	\$62,615	\$61,673	\$350	\$592					\$8,831	\$48	\$53,736
PROJECT LAST AMEN	NDED 23-00)									
	TOTAL	PRIOR	22/23	23/24	24/25	25/26	26/27	FUTURE	PE	RW	CON
TransNet - MC	\$39,465	\$38,854	\$611						\$8,056	\$48	\$31,361
CMAQ	\$21,428	\$21,428									\$21,428
FTA 5307	\$1,722	\$1,722							\$761		\$961
TOTAL	\$62,615	\$62,004	\$611						\$8,817	\$48	\$53,750

San Diego Association of Governments

MPO ID: SAN27 RTIP #:23-05

Project Title: San Ysidro Intermodal Freight Facility/South Line Rail RTP REF: A-5

Project Description: On trolley system from Palomar Street station to San Ysidro station - SANDAG ID: 1300601, 1300602

SD&AE freight facility and South Line Mainline in San Ysidro - expansion of freight yard including adding storage racks and construction of truck-loading staging area; upgrading of freight railway including

crossovers and signals

Change Reason: Increase funding

Capacity Status:NCI Exempt Category:Mass Transit - Track rehabilitation in existing right of way

Est Total Cost: \$87,866

	TOTAL	PRIOR	22/23	23/24	24/25	25/26	26/27	FUTURE	PE	RW	CON
TransNet - Border	\$12,648	\$11,977	\$671						\$3,537	\$398	\$8,713
TransNet - MC	\$113	\$113									\$113
CBI	\$600	\$600							\$600		
DEMO - TEA 21	\$8,996	\$8,996							\$3,232	\$2,105	\$3,659
Prop 1B - TCIF	\$65,433	\$65,433									\$65,433
Local Funds	\$76	\$76									\$76
TOTAL	\$87,866	\$87,195	\$671						\$7,369	\$2,503	\$77,994

* \$1.2M of federal DEMO funds included in OWP 34200; \$390K contribution from Chula Vista included in CHV60

PROJECT LAST AMENDED 21-30											
	TOTAL	PRIOR	22/23	23/24	24/25	25/26	26/27	FUTURE	PE	RW	CON
TransNet - Border	\$11,977	\$11,977							\$3,537	\$398	\$8,042
TransNet - MC	\$113	\$113									\$113
CBI	\$600	\$600							\$600		
DEMO - TEA 21	\$8,996	\$8,996							\$3,232	\$2,105	\$3,659
Prop 1B - TCIF	\$65,433	\$65,433									\$65,433
Local Funds	\$76	\$76									\$76
TOTAL	\$87,195	\$87,195							\$7,369	\$2,503	\$77,323

San Diego Association of Governments

MPO ID: SAN29 RTIP #:23-05 Sorrento to Miramar Double Track/Realign EA NO: R690SA Project Title: PPNO: 7301 Project Description: Phase 1: Control Point (CP) Pines (Mile Post (MP) 249.8) to CP Miramar RTP REF: T-3 (2021) (MP 251)Phase 2: CP Miramar (MP 251) to CP Cumbres (MP 252.9) -SANDAG ID: 1239801, realign curve and construct second main track; fully funds PE and design 1239812 for both Phase 1 and Phase 2; construction for Phase 1 only Increase funding Change Reason: Capacity Status:NCI Exempt Category: Mass Transit - Track rehabilitation in existing right of way Est Total Cost: \$74,913 PRIOR FUTURE TOTAL RW CON 22/23 23/24 24/25 25/26 26/27 TransNet - MC \$43,591 \$38,419 \$2,263 \$2,846 \$63 \$7,326 \$7,804 \$28,461 \$3,102 \$3,102 Fed Rail Admin (FRA-PRIIA) \$3,102 \$10.800 \$10.800 Prop 1B - TCIF \$10,800 \$1,720 \$1,720 \$1,720 SB1 - LPP Formula \$10,500 \$10,500 SB1 - TCEP \$10,500 \$3,900 \$3,900 \$3.900 STIP-IIP PTA \$1,300 STIP-IIP State Cash \$1,300 \$1,300 **TOTAL** \$74,913 \$69,741 \$2,263 \$2,846 \$63 \$17,348 \$18,304 \$39,261 PROJECT LAST AMENDED 23-01 TOTAL PRIOR RW CON 22/23 23/24 24/25 25/26 26/27 **FUTURE** PF TransNet - MC \$43,045 \$38,419 \$3,460 \$1,166 \$7,263 \$7,321 \$28,461 \$3,102 \$3,102 \$3,102 Fed Rail Admin (FRA-PRIIA) \$10,800 \$10,800 \$10,800 Prop 1B - TCIF \$1,720 \$1,720 SB1 - LPP Formula \$1.720 \$10,500 \$10,500 \$10,500 SB1 - TCEP \$3,900 \$3,900 STIP-IIP PTA \$3,900 \$1,300 \$1,300 \$1,300 STIP-IIP State Cash **TOTAL** \$74,367 \$69,741 \$3,460 \$1,166 \$17,285 \$17,821 \$39,261

San Diego Association of Governments

MPO ID: SAN36										RTIP #:	23-05		
Project Title:	Bus/Rail Sign	al & Com	munications	s Equipme	nt				RTP REF: A-70 (2021) SANDAG ID: 1129200,				
	Countywide - bid display module, dispatch software, fixed guideway electrification/power distribution projects such as catenary replacement,												
				1145100, 1144000									
Oh D	Feeder Cable												
	Increase fund												
	ity Status:NC	Exem	pt Categor	y:Mass Tra	ansit - Ira	ck renabili	tation in	existing r	ight of way				
Est Total Cost: \$29,1	167												
	TOTAL	PRIOR	22/23	23/24	24/25	25/26	26/27	FUTURE	PE	RW	CON		
TransNet - MC	\$1,075	, , ,									\$1,075		
FTA 5307	\$18,510	\$18,316	\$194								\$18,510		
FTA 5309 (FG)	\$1,112	\$1,112									\$1,112		
Local Funds	\$2,353	\$2,353									\$2,353		
TDA	\$6,117	\$3,209		\$2,901	\$5	\$2					\$6,117		
TOTAL	\$29,167	\$26,065	\$194	\$2,901	\$5	\$2					\$29,167		
PROJECT LAST AM	ENDED 23-02	2											
	TOTAL	PRIOR	22/23	23/24	24/25	25/26	26/27	FUTURE	PE	RW	CON		
TransNet - MC	\$1,075	\$1,075									\$1,075		
FTA 5307	\$18,510	\$18,316	\$194								\$18,510		
FTA 5309 (FG)	\$1,112	\$1,112									\$1,112		
Local Funds	\$2,353	\$2,353									\$2,353		
TDA	\$5,083	\$3,209	\$1,575	\$299							\$5,083		
TOTAL	\$28,133	\$26,065	\$1,769	\$299							\$28,133		

TOTAL

\$83,667

\$59,523

\$8,170

\$8,020

\$7,954

MPO ID: SAN40										RTIP #:23	3-05		
Project Title:	Metropolitan F	Planning							ANDAG ID:				
Project Description:	Countywide - administrative Toll Credits w	oversigh	00-	020,33201,33203,23000,31 17,35040,33107									
Change Reason:	Increase fund city Status:NCI	ing			Non const			vities					
Est Total Cost: \$85,		LXOIII	pr outogo.	y	14011 001101	radiidii rdi		VICIOO					
	TOTAL	PRIOR	22/23	23/24	24/25	25/26	26/27	FUTURE	PE	RW	СО		
TransNet - BPNS	\$851	\$730	\$121						\$851				
TransNet - MC	\$395	\$395							\$395				
TransNet - SGIP	\$825	\$704	\$121						\$825				
TransNet - SS	\$679	\$579	\$100						\$679				
CBI	\$250	\$250							\$250				
FTA 5307	\$65,457	\$45,960	\$6,499	\$6,499	\$6,499				\$65,457				
FTA 5309TOD	\$239	\$239							\$239				
FTA 5310	\$442	\$442							\$442				
ITS	\$231	\$231							\$231				
RSTP	\$991	\$991							\$991				
Local Funds	\$14,133	\$10,407	\$1,242	\$1,242	\$1,242				\$14,133				
TDA	\$704		\$213	\$279	\$213				\$704				
TOTAL	\$85,197	\$60,928	\$8,296	\$8,020	\$7,954				\$85,197				
PROJECT LAST AN	MENDED 23-03												
	TOTAL	PRIOR	22/23	23/24	24/25	25/26	26/27	FUTURE	PE	RW	CON		
TransNet - BPNS	\$851	\$730	\$121						\$851				
TransNet - MC	\$395	\$395							\$395				
TransNet - SGIP	\$825	\$704	\$121						\$825				
TransNet - SS	\$679	\$579	\$100						\$679				
CBI	\$250	\$250							\$250				
FTA 5307	\$63,927	\$44,555	\$6,373	\$6,499	\$6,499				\$63,927				
FTA 5309TOD	\$239	\$239							\$239				
FTA 5310	\$442	\$442							\$442				
ITS	\$231	\$231							\$231				
RSTP	\$991	\$991							\$991				
Local Funds	\$14,133	\$10,407	\$1,242	\$1,242	\$1,242				\$14,133				

\$83,667

San Diego Association of Governments

MPO ID: SAN47										RTIP #:	23-05			
Project Title:	South Bay BF	RT							\$30,275 \$75,555					
Project Description:	125, Palomar I-805/Paloma including the around Otay	25, Palomar Street, I-805, and SR 94 - Rapid transit service from the 805/Palomar Direct Access Ramp (DAR) to the Otay Mesa Border, cluding the construction of a guideway on East Palomar over SR 125, round Otay Ranch Town Center Mall and through the new Millenia evelopment; construction of 7 new Rapid transit stations												
Change Reason:	Increase fund	ing												
Capa	city Status:CI	Exem	pt Category	:Non-Exe	empt									
Est Total Cost: \$127	,390	С	pen to Tra	ffic: Jan 2	019									
	TOTAL	PRIOR	22/23	23/24	24/25	25/26	26/27	FUTURE	PE	RW	CON			
TransNet - MC	\$105,830	\$103,499	\$2,332						\$30,275		\$75,555			
TransNet - Transit	\$148	\$148							\$148					
FTA 5307	\$545	\$545							\$545					
FTA 5309 (Bus)	\$1,827	\$1,827							\$1,827					
CAP-TRADE	\$11,000	\$11,000									\$11,000			
Other State - LCTOP	\$376	\$376									\$376			
Loc Funds - Toll Funds	\$6,500	\$6,500									\$6,500			
Local Funds	\$1,164	\$1,164							\$180		\$984			
TOTAL	\$127,390	\$125,059	\$2,332						\$32,975		\$94,415			
PROJECT LAST AM	ENDED 23-00)												
	TOTAL	PRIOR	22/23	23/24	24/25	25/26	26/27	FUTURE	PE	RW	CON			
TransNet - MC	\$104,631	\$103,788	\$842						\$29,897		\$74,734			
TransNet - Transit	\$148	\$148							\$148					
FTA 5307	\$545	\$545							\$545					
FTA 5309 (Bus)	\$1,827	\$1,827							\$1,827					
CAP-TRADE	\$11,000	\$11,000									\$11,000			
Other State - LCTOP	\$376	\$376									\$376			
Loc Funds - Toll Funds	\$6,500	\$6,500									\$6,500			
Local Funds	\$1,164	\$1,164							\$180		\$984			
TOTAL	\$126,191	\$125,348	\$842						\$32,597		\$93,594			

MPO ID: SAN54										RTIP #:23	3-05
Project Title:	ITS Operating							R	TP REF: A-68	3 (2021)	
Project Description	n: Regionwide - System (ITS) System (IMTM include data of	projects s MS), 511 /	such as Int Advanced	ermodal T Traveler Ir	ransportati nformation	on Manag System; a	ement	33	ANDAG ID: 3: 3110, 33312, <i>ransNet</i> - LSI:	1147700	807,
Change Reason:	Increase fund	ing									
Сар	acity Status:NCI	Exem	pt Catego	ry:Safety -	Non signa	lization tra	affic conti	rol and op	erating		
Est Total Cost: \$6,	,003										
	TOTAL	PRIOR	22/23	23/24	24/25	25/26	26/27	FUTURE	PE	RW	CON
TransNet - LSI	\$185			\$185					\$185		
TransNet - LSI TransNet - MC	\$185 \$5,818		\$1,910	\$185 \$1,998	\$1,910				\$185 \$5,818		
			\$1,910 \$1,910		\$1,910 \$1,910						
TransNet - MC	\$5,818 \$6,003		<u> </u>	\$1,998					\$5,818		
TransNet - MC TOTAL	\$5,818 \$6,003		<u> </u>	\$1,998		25/26	26/27	FUTURE	\$5,818	RW	CON
TransNet - MC TOTAL	\$5,818 \$6,003 MENDED 23-00)	\$1,910	\$1,998 \$2,183	\$1,910			FUTURE	\$5,818 \$6,003	RW	

MPO ID: SAN64										RTIP #:2	23-05
Project Title:	Eastbrook to	Shell Doub	ole Track					PI	PNO: 2074		
Project Description:	On coastal ra Drive to CP S new 0.6 mile San Luis Rey	Shell near section of	Surfrider W double tra	/ay - in Occck, add ne	eanside, o w signals	design to a	idd a		TP REF: T-3 Andag ID: 1	'	
Change Reason:	Increase fund	ling									
Capac	ity Status:NC	I Exem	pt Categor	y:Mass Tra	ansit - Tra	ck rehabili	tation in	existing ri	ght of way		
Est Total Cost: \$37,4	151										
	TOTAL	PRIOR	22/23	23/24	24/25	25/26	26/27	FUTURE	PE	RW	CON
TransNet - MC	\$4,825	\$4,157	\$620	\$48					\$4,777		\$48
Fed Rail Admin (FRA-PR	IIA) \$30,826	\$3,526		\$27,300					\$3,526		\$27,300
SB1 - LPP Formula	\$1,800	\$1,800							\$1,800		
TOTAL	\$37,451	\$9,483	\$620	\$27,348					\$10,103		\$27,348
PROJECT LAST AM	ENDED 23-0	1									
	TOTAL	PRIOR	22/23	23/24	24/25	25/26	26/27	FUTURE	PE	RW	CON
TransNet - MC	\$4,800	\$4,157	\$643						\$4,800		
Fed Rail Admin (FRA-PR	IIA) \$3,526	\$3,526							\$3,526		
SB1 - LPP Formula	\$2,000	\$2,000							\$2,000		
TOTAL	\$10.326	\$9,683	\$643						\$10,326		

MPO ID: SAN66										RTIP #:	23-05
Project Title:	Grouped Projection Track, and Track							·	ANDAG ID: 210040	1210021	,
Project Description: Change Reason: R	categories - r	ehabilitation trackbed in	on or recorn existing r	nstruction o	of track str	uctures, t	rack and				
Сара	city Status:NCI	Exem	ot Categor	y:Mass Tra	ansit - Red	construction	on or rend	ovation o	f transit stru	ctures	
Est Total Cost: \$30,	,288										
	TOTAL	PRIOR	22/23	23/24	24/25	25/26	26/27	FUTURE	PE PE	RW	СО
TransNet - MC	\$15,872	\$15,604	\$112	\$151	\$5						\$15,872
FTA Funds - AR-5307	\$2,432	\$2,432									\$2,432
Prop 1B - SLPP	\$4,658	\$4,658									\$4,658
Local Funds	\$7,326	\$7,326									\$7,326
TOTAL	\$30,288	\$30,020	\$112	\$151	\$5						\$30,288
PROJECT LAST AN	MENDED 23-01	1									
	TOTAL	PRIOR	22/23	23/24	24/25	25/26	26/27	FUTURE	PE	RW	CON
TransNet - MC	\$15,872	\$15,801	\$70	\$1							\$15,872
FTA Funds - AR-5307	\$2,432	\$2,432									\$2,432
Prop 1B - SLPP	\$4,658	\$4,658									\$4,658
Local Funds	\$7,326	\$7,326									\$7,326
		\$30,217	\$70	\$1							\$30,28

MPO ID: SAN73A										RTIP #:2	3-05
Project Title: Ch	esterfield D	Orive Cros	ssing Impro	vements				SAI	NDAG ID: 1	239817	
10 co	1 and San astal rail co ossing impr	Elijo Aver orridor - co ovements	in the City on nue, and in omplete fina s including b safety impro	the North al design a pike and p	County Tr and construed edestrian	ansit Distruct at-grad facilities, d	rict de double				
Change Reason: Re	duce fundir	ng									
Capacity	Status:NCI	Exen	npt Categor	y:Safety -	Railroad/h	ighway cr	ossing				
Est Total Cost: \$7,115											
	TOTAL	PRIOR	22/23	23/24	24/25	25/26	26/27	FUTURE	PE	RW	CON
TransNet - BPNS	\$486	\$486							\$124		\$362
TransNet - MC	\$4,391	\$4,377	\$14						\$50		\$4,341
Fed Rail Admin (FRA-PRIIA)	\$2,238	\$2,237							\$83		\$2,155
TOTAL	\$7,115	\$7,100	\$14						\$257		\$6,858
PROJECT LAST AMEN	IDED 23-00)									
	TOTAL	PRIOR	22/23	23/24	24/25	25/26	26/27	FUTURE	PE	RW	CON
TransNet - BPNS	\$486	\$486							\$124		\$362
TransNet - MC	\$4,392	\$4,377	\$15						\$50		\$4,342
Fed Rail Admin (FRA-PRIIA)	\$2,238	\$2,237							\$83		\$2,155
TOTAL	\$7,116	\$7,100	\$15						\$257		\$6,859

San Diego Association of Governments MPO ID: SAN78 RTIP #:23-05 Mid-City Rapid Bus SANDAG ID: 1240001 Project Title: Project Description: From San Diego State University to Downtown San Diego along El Cajon Boulevard, College Avenue, Park Boulevard, and Broadway - provide new Rapid Bus service including: consolidated transit stops, SR 15 transit plaza, synchronized traffic signals with extended green lights for buses, new low-floor vehicles, new shelters, improved waiting areas, real-time next-bus arrival signs, service frequency upgrade to every 10 minutes in the peak period, and every 15 minutes off-peak. Additional improvements include adding Traffic Signal Priority (TSP) along Park Boulevard, and TSP maintenance reporting for Rapid Fleet. Change Reason: Revise funding between fiscal years Capacity Status:CI **Exempt Category:Non-Exempt** Est Total Cost: \$44,527 Open to Traffic: Oct 2014 TOTAL PRIOR **FUTURE** PΕ RW CON 22/23 23/24 24/25 25/26 26/27 TransNet - MC \$21,655 \$21,447 \$122 \$86 \$3,663 \$214 \$17,778 \$173 \$173 \$173 TransNet - Transit \$320 \$320 \$320 FTA 5307 FTA 5309 (NS) \$22,379 \$22,379 \$729 \$21,650 \$122 **TOTAL** \$44,527 \$44,319 \$86 \$4,885 \$214 \$39,428 PROJECT LAST AMENDED 23-00 TOTAL **PRIOR FUTURE** RW CON 26/27 PΕ 22/23 23/24 24/25 25/26 TransNet - MC \$21,655 \$21,488 \$119 \$47 \$3,650 \$214 \$17,791 \$173 \$173 \$173 TransNet - Transit \$320 \$320 \$320

FTA 5307

FTA 5309 (NS) TOTAL

\$22,379

\$44,527

\$22,379

\$44,360

\$119

\$47

\$729

\$4,872

\$214

\$21,650

\$39,441

San Diego Association	of Govern	nments										
MPO ID: SAN114										F	RTIP #:	23-05
i roject ritie.		•	ehabilitation Exisiting F					1.	ANDAG 239810,	12398	13, 12	39822,
stru	oles 2 and uctures, tra reasing)- f	l 3 categor ack, and to from Ocea	ries: rehabi rackbed in inside to Sa	ilitation or existing riq an Diego a	reconstruc ght-of-way	tion of trad (non-capa	ck acity		239814, 239821	12398	115, 12	39816,
		_	mproveme	1115								
Change Reason: Included Capacity S	rease fund Status:NC		npt Catego	ry:Mass Tr	ransit - Tra	ck rehabil	itation in	existing r	ight of w	ay		
Est Total Cost: \$338,288	3											
	TOTAL	PRIOR	22/23	23/24	24/25	25/26	26/27	FUTURE		PE	RW	CON
TransNet - MC	\$54,671	\$46,991	\$4,824	\$1,791	\$1,064							\$54,671
TransNet - MC AC	\$0	\$500	\$(500)									
CMAQ	\$76,754	\$64,154		\$12,600								\$76,754
FTA 5307	\$24,266	\$5,766	\$5,500	\$6,736	\$6,264							\$24,266
FTA 5339	\$2,600	\$2,600										\$2,600
Fed Rail Admin (FRA-PRIIA)	\$7,085	\$7,085										\$7,085
Federal DiscCPF-TransInfra	\$1,000		\$1,000									\$1,000
RSTP	\$28,136	\$28,136										\$28,136
CAP-TRADE	\$4,017	\$4,017										\$4,017
Coastal Conservancy	\$104,000)	\$104,000									\$104,000
SB1 - LPP Formula	\$4,831	\$4,831										\$4,831
SB1 - TCEP	\$30,528	3	\$30,528									\$30,528
SB1 - TIRCP	\$200		\$200									\$200
Local Funds	\$200)		\$200								\$200
TOTAL	\$338,288	\$164,080	\$145,552	\$21,327	\$7,328							\$338,288
PROJECT LAST AMEN	DED 23-0	3							_			
	TOTAL	PRIOR	22/23	23/24	24/25	25/26	26/27	FUTURE		PE	RW	CON
TransNet - MC	\$51,290	\$45,691	\$4,448	\$1,151								\$51,290
TransNet - MC AC	\$0	\$500	\$(500)									
CMAQ	\$64,154	\$64,154										\$64,154
FTA 5307	\$24,266	\$5,766	\$5,500	\$6,736	\$6,264							\$24,266
FTA 5339	\$2,600	\$2,600										\$2,600
Fed Rail Admin (FRA-PRIIA)	\$6,705	\$6,705										\$6,705
Federal DiscCPF-TransInfra	\$1,000		\$1,000									\$1,000
RSTP	\$28,136	\$28,136										\$28,136
CAP-TRADE	\$4,017	\$4,017										\$4,017
SB1 - LPP Formula	\$4,950	\$4,750	\$200									\$4,950
SB1 - TCEP	\$30,528		\$30,528									\$30,528
Local Funds	\$25,772		\$25,772									\$25,772
TOTAL	\$243 418	\$162,319	\$66,948	\$7,887	\$6,264							\$243,418

San Diego Association of Governments

TOTAL

\$73,233 \$39,440 \$33,793

MPO ID: SAN115										RTIP #:	23-05
Project Title:	San Onofre to	o Pulgas [Double Trac	k				7.7	NO: 2190	4.4.000	
Project Description:	From CP at S passing track of second ma replacements add additiona	on the LO ain track a and a un	OSSAN Cor nd will inclu niversal cros	ridor; this de signals	project wi s, retaining	II provide s g walls and	5.8 miles d bridge	11	NDAG ID: 1 46600	144200,	
Change Reason:	Revise Fund	Source									
Capac	city Status:NC	I Exem	npt Category	y:Mass Tra	ansit - Tra	ck rehabili	tation in	existing rig	ght of way		
Est Total Cost: \$73,	233										
	TOTAL	PRIOR	22/23	23/24	24/25	25/26	26/27	FUTURE	PE	RW	CON
Other Fed - NHPP	\$28,863	3	\$28,863								\$28,863
RSTP	\$299	\$299							\$299		
Prop 1B - Intercity Rail	\$30,000	\$30,000							\$3,146		\$26,854
SB1 - TCEP	\$5,497	\$567	\$4,930						\$567		\$4,930
STIP-IIP AC	\$8,574	\$8,574							\$5,377		\$3,197
TOTAL	\$73,233	\$39,440	\$33,793						\$9,389		\$63,844
PROJECT LAST AM	MENDED 23-0	0									
	TOTAL	PRIOR	22/23	23/24	24/25	25/26	26/27	FUTURE	PE	RW	CON
RSTP	\$299	\$299							\$299		
Prop 1B - Intercity Rail	\$30,000	\$30,000							\$3,146		\$26,854
SB1 - TCEP	\$5,497	\$567	\$4,930						\$567		\$4,930
STIP-IIP AC	\$8,574	\$8,574							\$5,377		\$3,197
STIP-IIP Prior NHS	\$28,863		\$28,863								\$28,863

\$9,389

\$63,844

San Diego Association of Governments

MPO ID: SAN129										RTIP #:2	23-05
Project Title:	Downtown Mu	Itiuse and	Bus Stope	over Facilit	у				P REF: A-		
Project Description:	Downtown Sa Street and Un for bus stopov include office,	ion Street er facility	- environn and poten	nental certi tially a mul	fication ar ti-use faci	nd land ac	quisition		NDAG ID:	1201514	
Change Reason:	Revise funding	g between	fiscal yea	rs							
Capa	city Status:NCI	Exemp	ot Categor	y:All Projec	cts - Bus to	erminal an	d transfe	er points			
Est Total Cost: \$45,	975										
	TOTAL	PRIOR	22/23	23/24	24/25	25/26	26/27	FUTURE	PE	RW	CON
TransNet - MC	\$30,290	\$18,358	\$4,245	\$7,687					\$3,979	\$14,379	\$11,932
RSTP	\$14,285	\$12,837		\$1,448						\$14,285	
Local Funds	\$1,400	\$1,400								\$1,400	

^{*} Federal funding is matched with *TransNet*.

TOTAL

\$45,975

\$32,595

\$4,245

PROJECT LAST AMENDED 23-00											
	TOTAL	PRIOR	22/23	23/24	24/25	25/26	26/27	FUTURE	PE	RW	CON
TransNet - MC	\$30,290	\$27,181	\$3,108						\$4,208	\$26,082	
RSTP	\$14,285	\$12,837			\$1,448					\$14,285	
Local Funds	\$1,400	\$1,400								\$1,400	
TOTAL	\$45,975	\$41,418	\$3,108		\$1,448				\$4,208	\$41,767	

\$9,135

\$3,979

\$30,064

\$11,932

San Diego Association of Governments

TOTAL

\$188,811

\$186.128

\$1,608

\$1,076

MPO ID: SAN132 RTIP #:23-05 Elvira to Morena Double Track RTP REF: T-3 (2021) Project Title: SANDAG ID: 1146500, Project Description: On coastal rail corridor from Control Point (CP) Elvira near SR 52 to CP 1239811 Friar near Friars Road - convert 2.6 miles of single-track to double-track and install new signals. Replace 1 mile of double track. Construct new/replacement bridges at MP 260.4, 259.6, 259.1, 258.6, and 257.2. Construct new water/sewer facilities for the City of San Diego between Friars Road and SR 52 - does not add additional transit service Change Reason: Increase funding Capacity Status:NCI Exempt Category: Mass Transit - Track rehabilitation in existing right of way Est Total Cost: \$198,412 **PRIOR FUTURE TOTAL** 22/23 26/27 PΕ RW CON 23/24 24/25 25/26 \$969 \$39,334 \$36,688 \$754 \$490 \$42 \$15 \$7,310 \$987 \$31,037 TransNet - MC \$24,878 \$24,878 \$2,776 \$22,102 CMAQ FTA 5307 \$2,549 \$2.549 \$993 \$1,556 \$17.963 \$9,920 \$8,043 \$6,082 \$11,881 Fed Rail Admin (FRA-PRIIA) \$29,688 \$29,688 \$4,688 \$927 \$24,073 **RSTP** \$61,383 CAP-TRADE \$61,383 \$61.383 \$1,076 \$1.076 \$1.076 SB1 - TIRCP \$248 \$248 \$248 STA \$4,052 \$4,052 **TCRP** \$4,052 \$16.852 \$16,722 \$130 \$16,852 Local Funds \$389 \$389 TDA \$389 \$198,412 \$186,128 \$1,488 \$9,495 \$754 \$490 \$42 \$15 \$22,097 \$1,914 \$174,401 **TOTAL** PROJECT LAST AMENDED 23-03 TOTAL **PRIOR FUTURE** PΕ RW CON 22/23 23/24 24/25 25/26 26/27 TransNet - MC \$37,906 \$36,688 \$1,219 \$7,310 \$987 \$29,609 **CMAQ** \$24,878 \$24,878 \$2,776 \$22,102 \$2,549 \$2,549 \$993 \$1,556 FTA 5307 \$9.920 \$3,838 \$9,920 \$6,082 Fed Rail Admin (FRA-PRIIA) RSTP \$29,688 \$29,688 \$4,688 \$927 \$24,073 \$61,383 \$61,383 CAP-TRADE \$61,383 SB1 - TIRCP \$1,076 \$1,076 \$1,076 \$248 \$248 \$248 STA \$4,052 \$4,052 \$4,052 **TCRP** \$16,722 \$16,722 \$16,722 Local Funds \$389 \$389 \$389 TDA

\$22,097

\$1,914

\$164.800

MPO ID: SAN146										RTIP #:23	-05
Project Title:	I-805 Imperial	BRT Stat	ion					SA	NDAG ID: 1	280512	
Project Description:	On I-805, nor environmenta connection to	l assessm	ent for BR	T station a			-				
	Increase fund	🍑 .,									
Capac	city Status:NCI	Exem	pt Categor	y:Other - I	Engineerir	ng studies					
Est Total Cost: \$1,6	73										
	TOTAL	PRIOR	22/23	23/24	24/25	25/26	26/27	FUTURE	PE	RW	CON
TransNet - MC	\$1,673	\$1,404	\$269						\$1,673		
TOTAL	\$1,673	\$1,404	\$269						\$1,673		
PROJECT LAST AN	1ENDED 16-30)									
	TOTAL	PRIOR	22/23	23/24	24/25	25/26	26/27	FUTURE	PE	RW	CON
TransNet - MC	\$1,404	\$1,404							\$1,404		
TOTAL	\$1,404	\$1,404							\$1,404		

MPO ID: SAN147									I	RTIP #:	23-05
Project Title: Gi	rouped Proj	ects for Bi	icycle and	Pedestriar	n Facilities	- Bayshor	e Bikewa		DAG ID: 11 055, 12230		
	rojects are o able 3 categ on-motorize	jories - Bi									
Change Reason: In-	crease fund	ing									
Capacity	Status:NCI	Exem	pt Catego	ry:Air Qua	lity - Bicyc	le and peo	destrian fa	acilities			
Est Total Cost: \$75,00	5										
	TOTAL	PRIOR	22/23	23/24	24/25	25/26	26/27	FUTURE	PE	RW	CON
TransNet - BPNS	\$22,769	\$11,061	\$832	\$7,965	\$1,518	\$1,238	\$130	\$25			\$22,769
CRRSAA	\$10,895	\$10,895									\$10,895
Federal DiscCPF-HwyInfra	\$5,650		\$5,650								\$5,650
RSTP	\$11,683	\$11,683									\$11,683
ATP - R	\$15,165	\$15,165									\$15,165
Coastal Conservancy	\$350		\$350								\$350
STIP-RIP STP TE	\$287	\$287									\$287
STIP-RIP State Cash	\$37	\$37									\$37
CRP	\$5,425		\$5,425								\$5,425
Local Funds	\$80	\$80									\$80
TDA - Bicycles	\$2,664		\$2,664								\$2,664
TOTAL	\$75,005	\$49,208	\$14,921	\$7,965	\$1,518	\$1,238	\$130	\$25			\$75,005
PROJECT LAST AMEN	NDED 23-04	1									
TROSECT LACT AME	TOTAL	PRIOR	22/23	23/24	24/25	25/26	26/27	FUTURE	PE	RW	CON
TransNet - BPNS	\$22,770	\$11,199	\$14	\$9,999	\$1,225	\$328	\$5				\$22,770
CRRSAA	\$10,895	\$10,895									\$10,895
Federal DiscCPF-HwyInfra	\$2,150	. ,	\$2,150								\$2,150
RSTP	\$11,683	\$11,683	, ,								\$11,683
ATP - R	\$15,165	\$15,165									\$15,165
Coastal Conservancy	\$350	, ,, ,,	\$350								\$350
STIP-RIP STP TE	\$287	\$287	T								\$287
STIP-RIP State Cash	\$37	\$37									\$37
Local Funds	\$80	\$80									\$80
TDA - Bicycles	\$2,664	ΨΟΟ	\$2,664								\$2,664
							a -				
TOTAL	\$66,081	\$49,346	\$5,178	\$9,999	\$1,225	\$328	\$5				\$66,081

MPO ID: SAN148										RTIP #:	23-05
Project Title: G	rouped Proj	ects for Bi	cycle and F	Pedestrian	Facilities	- Coastal	Rail Trai		SANDAG ID 1223017, 33		,
C	Projects are o ategories - b on-motorize	icycle and				•					
Change Reason: Ir	crease fund	ing									
Capacit	y Status:NCI	Exem	pt Categor	y:Air Quali	ty - Bicyc	le and peo	destrian f	acilities			
Est Total Cost: \$37,64	3										
	TOTAL	PRIOR	22/23	23/24	24/25	25/26	26/27	FUTUR	E PE	RW	CON
TransNet - BPNS	\$31,644	\$30,920	\$512	\$212							\$31,644
ATP - R	\$1,025	\$1,025									\$1,025
STIP-RIP STP TE	\$587	\$587									\$587
STIP-RIP State Cash	\$47	\$47									\$47
Local Funds	\$219	\$219									\$219
TDA - Bicycles	\$4,121	\$4,121									\$4,121
TOTAL	\$37,643	\$36,919	\$512	\$212							\$37,643
PROJECT LAST AME	NDED 23-02	2									
	TOTAL	PRIOR	22/23	23/24	24/25	25/26	26/27	FUTUR	E PE	RW	CON
TransNet - BPNS	\$31,481	\$31,071	\$355	\$55							\$31,481
ATP - R	\$1,025	\$1,025									\$1,025
STIP-RIP STP TE	\$587	\$587									\$587
STIP-RIP State Cash	\$47	\$47									\$47
Local Funds	\$219	\$219									\$219
	C4 404	\$4,121									\$4,121
TDA - Bicycles	\$4,121	\$4,1∠1									φ4, 1∠ 1

San Diego Association of Governments

MPO ID: SAN153 RTIP #:23-05

PPNO: 7421W

RTP REF: AT003 (2021)

SANDAG ID: 1223023,

EARMARK NO: CA832

1223094, 1223095

Project Title: The Inland Rail Trail

Project Description: On and along the North County Transit District rail corridor from North

Melrose Drive in Oceanside to North Pacific Street in San Marcos - environmental clearance for 7.0 miles of new bike path. Construction of 4.0 miles of new bike path; and final design and construct one new mile of Class I bike path (Phase 3). Construction is funded through phase 3 (3.0 miles in Vista). Phase 4 (Oceanside) will be constructed when funding is identified.. Toll Credits will be used to match federal funds for

the CON phase

Change Reason: Increase funding

Capacity Status:NCI Exempt Category:Air Quality - Bicycle and pedestrian facilities

Est Total Cost: \$92,404

	TOTAL	PRIOR	22/23	23/24	24/25	25/26	26/27	FUTURE	PE	RW	CON
TransNet - BPNS	\$22,632	\$21,735	\$687	\$114	\$47		\$49		\$10,178	\$1,880	\$10,574
Earmark Repurposing	\$92	\$92									\$92
RSTP	\$6,940		\$6,940								\$6,940
ATP - R	\$17,660	\$500	\$6,339		\$10,821				\$1,736		\$15,924
SB1 - LPP Formula	\$5,451		\$5,451								\$5,451
STIP-RIP AC	\$16,322	\$16,322									\$16,322
STIP-RIP STP TE	\$1,414	\$1,414							\$1,414		
STIP-RIP State Cash	\$2,298	\$2,298							\$183		\$2,115
CRP	\$3,882		\$3,882								\$3,882
Local Funds	\$1,080	\$1,080							\$1,080		
TDA - Bicycles	\$10,279	\$10,279							\$2,025		\$8,254
TOTAL	\$88,050	\$53,720	\$23,299	\$114	\$10,868		\$49		\$16,616	\$1,880	\$69,554

* \$1.461M of BTA programmed under County of San Diego CNTY78; RSTP will be matched with SB1-LPP Funds when allocated by CTC

PROJECT LAST AMEND	DED 23-0	2									
	TOTAL	PRIOR	22/23	23/24	24/25	25/26	26/27	FUTURE	PE	RW	CON
TransNet - BPNS	\$25,550	\$24,635	\$705	\$114	\$47		\$49		\$2,757	\$1,880	\$20,913
Earmark Repurposing	\$92	\$92									\$92
RSTP	\$6,940		\$6,940								\$6,940
ATP - R	\$17,660	\$500	\$6,339		\$10,821				\$1,736		\$15,924
SB1 - LPP Formula	\$5,500		\$5,500								\$5,500
STIP-RIP AC	\$16,322	\$16,322									\$16,322
STIP-RIP STP TE	\$1,414	\$1,414							\$1,414		
STIP-RIP State Cash	\$2,298	\$2,298							\$183		\$2,115
Local Funds	\$1,080	\$1,080							\$1,080		
TDA - Bicycles	\$10,279	\$10,279							\$2,025		\$8,254
TOTAL	\$87,135	\$56,620	\$19,484	\$114	\$10,868		\$49		\$9,195	\$1,880	\$76,060

MPO ID: SAN163										RTIP #:	23-05
Project Title:	Los Penasqui	tos Lagoo	n Bridge R	eplacemer	nt			SANI	DAG ID: 1	145000	
Project Description:	Bridges 246.1 replace three compliance w support interconsultations to busiest rail consultations.	aging tim rith Federa city, comm	ber trestle i al Railroad nuter and fre	ailway brid Administra	dges in or ation (FRA	der to mai	intain ds and				
Change Reason:	Reduce fundir										
Capa	city Status:NCI	Exem	pt Category	y:Mass Tra	ansit - Red	construction	on or rend	ovation of tra	nsit structi	ıres	
Est Total Cost: \$48,	072										
	TOTAL	PRIOR	22/23	23/24	24/25	25/26	26/27	FUTURE	PE	RW	CON
TransNet - MC	\$5,366	\$5,366									\$5,366
FTA 5307	\$12,672	\$12,672									\$12,672
TIGER13	\$14,000	\$14,000									\$14,000
STA	\$3,049	\$3,049									\$3,049
TDA	\$12,985	\$10,917	\$2,034	\$34							\$12,985
TOTAL	\$48,072	\$46,004	\$2,034	\$34							\$48,072
PROJECT LAST AN	//ENDED 23-01	ĺ									
	TOTAL	PRIOR	22/23	23/24	24/25	25/26	26/27	FUTURE	PE	RW	CON
TransNet - MC	\$5,386	\$5,366	\$20								\$5,386
FTA 5307	\$12,672	\$12,672									\$12,672
TIGER13	\$14,000	\$14,000									\$14,000
STA	\$3,049	\$3,049									\$3,049
TDA	\$12,986	\$10,917	\$2,034	\$35							\$12,986
			\$2,054	\$35							\$48,093

MPO ID: SAN164										RTIP #:23	3-05
Project Title:	N. Green Bea	ch Bridge						SAN	NDAG ID: 1	144900	
	Bridge 208.7 a state of goo trains to use t	d repair, p	orovide saf	ety to ridin		-					
Change Reason: I	Increase fund	ing									
Capaci	ity Status:NCI	Exem	pt Categor	y:Mass Tra	ansit - Red	construction	n or reno	ovation of tr	ansit structi	ıres	
Est Total Cost: \$964											
	TOTAL	PRIOR	22/23	23/24	24/25	25/26	26/27	FUTURE	PE	RW	CON
TransNet - MC	\$56	\$25		\$22	\$9				\$56		_
FTA 5307	\$726	\$726							\$726		
TDA	\$182	\$182							\$182		
TOTAL	\$964	\$933		\$22	\$9				\$964		
PROJECT LAST AME	ENDED 21-30)									
	TOTAL	PRIOR	22/23	23/24	24/25	25/26	26/27	FUTURE	PE	RW	CON
TransNet - MC	\$25		\$25						\$25		
FTA 5307	\$726	\$726							\$726		
TDA	\$182	\$182							\$182		
TOTAL	\$933	\$908	\$25						\$933		

MPO ID: SAN196										RTIP #:2	23-05
Project Title:	Grouped Proj	ects for Bi	cycle and F	Pedestrian	Facilities	- San Die	go River	Trail SA	NDAG ID: 1	223053	
	Projects are c categories - b non-motorize	icycle and				•					
Change Reason:	Reduce fundir	ng									
Capaci	ty Status:NCI	Exem	pt Categor	y:Air Quali	ty - Bicyc	le and pe	destrian 1	acilities			
Est Total Cost: \$1,60	0										
	TOTAL	PRIOR	22/23	23/24	24/25	25/26	26/27	FUTURE	PE	RW	COI
TransNet - BPNS	\$1,268	\$906	\$70	\$292							\$1,268
Coastal Conservancy	\$332	\$332									\$332
TOTAL	\$1,600	\$1,238	\$70	\$292							\$1,600
PROJECT LAST AME	ENDED 23-00)									
	TOTAL	PRIOR	22/23	23/24	24/25	25/26	26/27	FUTURE	PE	RW	CON
TransNet - BPNS	\$1,368	\$1,020	\$348								\$1,368
Coastal Conservancy	\$332	\$332									\$332
TOTAL	\$1,700	\$1,352	\$348								\$1,700

MPO ID: SAN199										RTIP #:23	3-05
Project Title:	Rose Canyo	n Bridge R	eplacemer	nts				S	ANDAG ID: 1	145300	
Project Description:	Mileposts 25 railway bridg standards for freight rail secorridor.	es in order r state of g	to mainta ood repair	in compliar and suppo	nce with Fort intercity	RA bridge , commute	er and				
Change Reason:	Revise fundi	ng betweer	n fiscal yea	ars							
Capac	city Status:NO	I Exem	pt Catego	ry:Mass Tra	ansit - Red	construction	on or ren	ovation of	transit struct	ures	
Est Total Cost: \$14,	545										
	TOTA	L PRIOR	22/23	23/24	24/25	25/26	26/27	FUTURE	PE	RW	CON
TransNet - MC	\$2	2			\$22				\$22		
FTA 5307	\$4	0 \$40							\$40		
Local Funds	\$14	3 \$63	\$8	\$65	\$7				\$143		
TDA	\$1	5 \$10			\$5				\$15		
TOTAL	\$22	\$113	\$8	\$65	\$34				\$220		
PROJECT LAST AM	MENDED 23-0	00									
	TOTAL	PRIOR	22/23	23/24	24/25	25/26	26/27	FUTURE	PE	RW	CON
TransNet - MC	\$22			\$22					\$22		
FTA 5307	\$40	\$40							\$40		
Local Funds	\$142	\$142							\$142		
TDA	\$16	\$10	\$6						\$16		
TOTAL	\$220	\$192	\$6	\$22					\$220		

MPO ID: SAN224										RTIP #:	23-05
Project Title:	I-805/SR 94 B	us on Sho	ulder Den	nonstration	Project			SA	ANDAG ID: 1	280513	
Project Description	In Chula Vista I-805, on I-80 between I-805 freeway shou implement tec freeway bus of (CNG) buses.	5 between 5 and Dow der infrast chnology ir peration; p	East Palo ntown Sar ructure or nproveme orocureme	omar Stree n Diego o n East Palc nts within t ent of 16 ne	t and SR 9 design and mar, I-809 the corrido	94 and on d construc 5 and SR 9 or to suppo	SR 94 t new 94; ort				
Change Reason: Cap Est Total Cost: \$3(Revise funding acity Status:NCI	Exemp	ot Categor		ansit - Pur	chase nev		and rail ca	rs to replace	existing	
Est Total Oost. 40	0,500										
	TOTAL	DDIOD	22/22	22/24	24/25	25/26	26/27	LEUTURE	DE	DW	CON
TransNet - MC	**TOTAL	PRIOR \$13.123	22/23 \$1.270	23/24 \$1.402	24/25 \$1.009	25/26 \$13	26/27	FUTURE	PE \$2.159	RW	CON \$14.657
TransNet - MC FTA 5309 (Bus)	**TOTAL \$16,816 \$14,084	PRIOR \$13,123 \$14,084	22/23 \$1,270	23/24 \$1,402			26/27	FUTURE	PE \$2,159 \$1,455	RW	\$14,657 \$12,629
	\$16,816	\$13,123	_				26/27	FUTURE	\$2,159	RW	\$14,657
FTA 5309 (Bus)	\$16,816 \$14,084 \$30,900	\$13,123 \$14,084 \$27,207	\$1,270	\$1,402	\$1,009	\$13	26/27	FUTURE	\$2,159 \$1,455	RW	\$14,657 \$12,629
FTA 5309 (Bus)	\$16,816 \$14,084 \$30,900	\$13,123 \$14,084 \$27,207	\$1,270	\$1,402	\$1,009	\$13	26/27	FUTURE	\$2,159 \$1,455	RW	\$14,657 \$12,629
FTA 5309 (Bus) TOTAL	\$16,816 \$14,084 \$30,900 AMENDED 23-00	\$13,123 \$14,084 \$27,207	\$1,270 \$1,270	\$1,402 \$1,402	\$1,009 \$1,009	\$13 \$13			\$2,159 \$1,455 \$3,614		\$14,657 \$12,629 \$27,286
FTA 5309 (Bus) TOTAL PROJECT LAST A	\$16,816 \$14,084 \$30,900 MENDED 23-00 TOTAL	\$13,123 \$14,084 \$27,207 PRIOR	\$1,270 \$1,270	\$1,402 \$1,402 23/24	\$1,009 \$1,009 24/25	\$13 \$13 25 /26			\$2,159 \$1,455 \$3,614		\$14,657 \$12,629 \$27,286 CON

MPO ID: SAN227										RTIP #:	23-05
Project Title:	Grouped Proje Bikeways	ects for Bi	icycle and f	Pedestrian	Facilities	- North Pa	ark/Mid-C		SANDAG ID: 1 1223079, 1223	′	
Project Description:	Projects are of Table 3 categon Non-motorize	ories - Bi							1223087		
Change Reason:	Increase fund	ing									
Capac	city Status:NCI	Exem	pt Categor	y:Air Quali	ty - Bicy	cle and pe	destrian f	acilities			
Est Total Cost: \$72,	874										
	TOTAL	PRIOR	22/23	23/24	24/25	25/26	26/27	FUTUR	RE PE	RW	CON
TransNet - BPNS	\$36,113	\$32,454	\$1,490	\$1,531	\$196	\$200	\$242				\$36,113
RSTP	\$4,290		\$858		\$3,182	\$250					\$4,290
ATP - R	\$14,274		\$12,878		\$1,396						\$14,274
SB1 - TIRCP	\$9,990	\$5,763				\$4,227					\$9,990
CRP	\$5,600						\$5,600				\$5,600
TDA - Bicycles	\$2,607	\$2,607									\$2,607
TOTAL	\$72,874	\$40,824	\$15,226	\$1,531	\$4,774	\$4,677	\$5,842				\$72,874
PROJECT LAST AM	1ENDED 23-02	2									
	TOTAL	PRIOR	22/23	23/24	24/25	25/26	26/27	FUTUR	E PE	RW	CON
TransNet - BPNS	\$34,795	\$33,648	\$712	\$343	\$92						\$34,795
RSTP	\$4,290				\$858	\$3,432					\$4,290
ATP - R	\$12,878		\$12,878								\$12,878
SB1 - TIRCP	\$5,763	\$5,763									\$5,763
TDA - Bicycles	\$2,607	\$2,607									\$2,607
TOTAL	\$60,333	\$42,018	\$13,590	\$343	\$950	\$3,432					\$60,333

MPO ID: SAN228										RTIP #:2	23-05
Project Title: Gro	ouped Proj	ects for B	icycle and	Pedestriar	n Facilities	s - Uptown	Bikeway		NDAG ID: 12 23083, 1223	,	23085
Та	•	jories - Bi	t with 40 C cycle and p			•		I			
Change Reason: Inc	rease fund	ing									
Capacity	Status:NC	Exen	npt Catego	ry:Air Qual	lity - Bicy	cle and pe	destrian f	acilities			
Est Total Cost: \$64,699											
. ,	TOTAL	PRIOR	22/23	23/24	24/25	25/26	26/27	FUTURE	PE	RW	CON
TransNet - BPNS	\$28,328		\$1,478	\$243	\$74	\$51	\$1	\$127			\$28,328
TransNet - MC	\$6,156		\$136	\$3,092	\$2,543	\$275	\$111				\$6,156
TransNet - SGIP	\$648	\$648									\$648
SB1 - LPP Formula	\$7,000		\$7,000								\$7,000
STIP State Cash-Augmn RIP	\$7,000		\$7,000								\$7,000
Local Funds	\$14,317	\$1,856		\$5,818	\$6,008	\$600	\$35				\$14,317
TDA - Bicycles	\$1,250	\$1,250									\$1,250
TOTAL	\$64,699	\$30,108	\$15,614	\$9,153	\$8,625	\$926	\$147	\$127			\$64,699
PROJECT LAST AMEN	DFD 23-00)									
	TOTAL	PRIOR	22/23	23/24	24/25	25/26	26/27	FUTURE	PE	RW	CON
TransNet - BPNS	\$27,820	\$26,375	\$1,445								\$27,820
TransNet - MC	\$6,157		\$350	\$350	\$2,790	\$2,456	\$211				\$6,157
TransNet - SGIP	\$648	\$648									\$648
SB1 - LPP Formula	\$7,000		\$7,000								\$7,000
STIP State Cash-Augmn RIP	\$7,000		\$7,000								\$7,000
Local Funds	\$3,470	\$1,877		\$1,593							\$3,470
TDA - Bicycles	\$1,250	\$1,250									\$1,250
TOTAL	\$53,345	\$30,150	\$15,795	\$1,943	\$2,790	\$2,456	\$211				\$53,345

MPO ID: SAN258										RTIP #:23	-05
Project Title:	Central Mobili	ty Hub							P REF: MHL	A1; TL56	
Project Description:	In San Diego 12th and Imp Preliminary E Connectivity. phase	erial Trolle ngineering	ey Center g for Centi	- Environr ral Mobility	mental Anal y Station an	ysis and d Airport			021) INDAG ID: 1	149000	
Change Reason:	Reduce fundir	ng, Revise	e funding b	oetween fi	scal years						
Capac	city Status:NCI	Exem	pt Catego	ry:Other	- Engineerir	ng studies					
Est Total Cost: \$42,9	921										
	TOTAL	PRIOR	22/23	23/24	24/25	25/26	26/27	FUTURE	PE	RW	CON
TransNet - MC	\$2,035	\$2,035							\$2,035		
TransNet - MC AC	\$0	\$13,638	\$(2,669)	\$(10,969)							
CMAQ - Conversion	\$19,400		\$12,846	\$6,554					\$19,400		
RSTP	\$18,565	\$18,565							\$18,565		
Local Funds	\$2,921			\$2,921					\$2,921		
TOTAL	\$42,921	\$34,238	\$10,177	\$(1,494))				\$42,921		
PROJECT LAST AM	MENDED 23-00)							I.		
	TOTAL	PRIOR	22/23	23/24	24/25	25/26	26/27	FUTURE	PE	RW	CON
TransNet - MC	\$2,035	\$2,035							\$2,035		
TransNet - MC AC	\$0	\$13,638		\$(2,669)	\$(10,969)						
CMAQ - Conversion	\$19,400			\$8,156	\$11,244				\$19,400		
RSTP	\$18,565	\$18,565							\$18,565		
Local Funds	\$2,938		\$2,938						\$2,938		
TOTAL	\$42,938	\$34,238	\$2,938	\$5,487	\$275				\$42,938		
				. ,					. ,		

MPO ID: SAN261										RTIP #:23	3-05
Project Title: Pa	lomar Stre	et Rail Gra	ade Separa	ation					SANDAG ID:	1210091	
Project Description: In	the City of	Chula Vis	ta at Palor	nar and Inc	lustrial Bo	ulevard or	n the	F	RAS (M-39)		
Bl	ue Line Tro	lley - final	design for	Rail Grade	e Separati	on. Toll C	redits wil	I			
be	used to m	atch feder	al funds fo	r the PE pl	nase						
Change Reason: Re	vise fundin	g betwee	n fiscal yea	ars							
Capacity	Status:NC	I Exem	pt Catego	y:Safety -	Railroad/h	ighway cr	ossing				
Est Total Cost: \$7,000											
	TOTAL	PRIOR	22/23	23/24	24/25	25/26	26/27	FUTURI	E PE	RW	CON
TransNet - MC	\$70	\$45	\$2	\$4	\$20				\$70		
TransNet - MC AC	\$0	\$3,430		\$(3,430)							
CMAQ - Conversion	\$4,930	\$1,500		\$3,430					\$4,930		
Federal DiscCPF-TransInfra	\$2,000		\$2,000						\$2,000		
TOTAL	\$7,000	\$4,975	\$2,002	\$4	\$20				\$7,000		
PROJECT LAST AMEN	IDED 23-00	0									
	TOTAL	PRIOR	22/23	23/24	24/25	25/26	26/27	FUTURE	PE	RW	CON
TransNet - MC	\$50	\$13	\$25	\$12					\$50		
TransNet - MC AC	\$0	\$3,450	\$(3,450)								
CMAQ - Conversion	\$4,950	\$1,500	\$3,450						\$4,950		
Federal DiscCPF-TransInfra	\$2,000		\$2,000						\$2,000		
TOTAL	\$7,000	\$4,963	\$2,025	\$12					\$7,000		

MPO ID: SAN264										RTIP#:	23-05
Project Title:	Regional Elec	tric Vehic	le Chargin	g Incentive	e Program				TP REF: A-7	' '	
Project Description:	Region wide agencies to p complexes, o with the goal Diego region vehicles. Toll phase Toll of phase	rovide inc r local age of expand and reduc Credits w	entives to encies to ir ing the ne bing greenl ill be used		ANDAG ID: 3	502000					
Change Reason:	Increase fund	ing									
Capac	city Status:NCI	Exem	pt Catego	ry:Air Qual	ity - Ride-	sharing a	nd van-po	ooling pro	ogram		
Est Total Cost: \$14,	800										
	TOTAL	PRIOR	22/23	23/24	24/25	25/26	26/27	FUTURE	PE	RW	CON
TransNet - MC	\$8,300	\$2,735	\$2,000	\$1,968	\$1,597						\$8,300
CMAQ	\$6,000				\$3,000	\$1,000	\$1,000	\$1,00	00		\$6,000
Local Funds	\$500			\$500							\$500
TOTAL	\$14,800	\$2,735	\$2,000	\$2,468	\$4,597	\$1,000	\$1,000	\$1,000			\$14,800
PROJECT LAST AM	MENDED 23-00)									
	TOTAL	PRIOR	22/23	23/24	24/25	25/26	26/27	FUTURE	PE	RW	CON
TransNet - MC	\$5,000	\$3,000	\$2,000								\$5,000
CMAQ	\$3,000			\$1,500	\$1,500						\$3,000
TOTAL	\$8,000	\$3,000	\$2,000	\$1,500	\$1,500						\$8,000

MPO ID: SAN268										RTIP #:	23-05
Project Title: Del	Mar Bluffs	s V						SA	NDAG ID: 1	147100	
Co- eni 1.6 to r dra	ast Boulev vronmenta miles of c maintain st inage stru	rard to MF al docume oastal blu ability of to ctures, ar	245.7 at nt and desurt and stabilization of the trackboard repair o	ne City of de Carmel Vall sign to main ration measued, replacing flocalized a ds for the Pl	ey Road - tain stabil ures includ g/repairing treas of er	Complete ity of track ding soldie deteriora	e bed on er piles ting	;			
Change Reason: Rev	ise Fund	Source									
Capacity S	Status:NCI	Exem	pt Catego	ry:Mass Tra	ansit - Tra	ck rehabili	tation in	existing rig	ht of way		
Est Total Cost: \$77,999											
	TOTAL	PRIOR	22/23	23/24	24/25	25/26	26/27	FUTURE	PE	RW	CON
FTA 5307	\$3,320	\$3,320							\$3,320		
Fed Rail Admin (FRA-PRIIA)	\$11,570	\$11,570									\$11,570
Federal DiscCPF-TransInfra	\$10,000			\$10,000							\$10,000
CAP-TRADE	\$4,900	\$3,774	\$1,126						\$3,774		\$1,126
SB1 - TCEP	\$36,200		\$36,200								\$36,200
Local Funds	\$11,929	\$2,929		\$9,000					\$2,929		\$9,000
TDA	\$80	\$80							\$80		
TOTAL	\$77,999	\$21,673	\$37,326	\$19,000					\$10,103		\$67,896
PROJECT LAST AMENI	DED 23-00)							Į.		
	TOTAL	PRIOR	22/23	23/24	24/25	25/26	26/27	FUTURE	PE	RW	CON
FTA 5307	\$320	\$320							\$320		
Fed Rail Admin (FRA-PRIIA)	\$11,570	\$11,570									\$11,570
Federal DiscCPF-TransInfra	\$10,000			\$10,000							\$10,000
RSTP	\$3,000	\$3,000							\$3,000		
CAP-TRADE	\$4,900	\$3,774	\$1,126						\$3,774		\$1,126
SB1 - TCEP	\$36,200		\$36,200								\$36,200
Local Funds	\$11,929	\$2,929		\$9,000					\$2,929		\$9,000
TDA	\$80	\$80							\$80		
TOTAL	\$77,999	\$21,673	\$37,326	\$19,000					\$10,103		\$67,896

MPO ID: SAN275										RTIP #:23	3-05
Project Title:	Pacific Coast	Highway/C	Central Mo	bility Bike	way			RT	P REF: ATO	11 (2021))
Project Description:	In the City of construct bike Central Mobil the PE phase ROW phase	way along ity Hub. To	Pacific Co	oast High will be use	way adjac ed to matc	ent to futu ch federal f	re funds for	SA	NDAG ID: 1	223200	
Change Reason:	Increase fund	ing									
Сара	city Status:NCI	Exemp	ot Category	y:Air Qual	ity - Bicy	cle and pe	destrian f	acilities			
Est Total Cost: \$7,3	14										
	TOTAL	PRIOR	22/23	23/24	24/25	25/26	26/27	FUTURE	PE	RW	CON
RSTP	\$3,496					\$2,200	\$1,296		\$3,196	\$300	
ATP - R	\$3,818			\$3,818					\$3,818		
TOTAL	\$7,314			\$3,818		\$2,200	\$1,296		\$7,014	\$300	
PROJECT LAST AN	/IENDED 23-00)									
	TOTAL	PRIOR	22/23	23/24	24/25	25/26	26/27	FUTURE	PE	RW	CON
RSTP	\$3,496				\$2,200	\$1,296			\$3,196	\$300	
TOTAL	\$3,496				\$2,200	\$1,296			\$3,196	\$300	

MPO ID: SAN285										RTIP #:23	-05
Project Title:	lue Line and	San Ysid	ro Mobility	Hub				SA	NDAG ID: 3	322300,	
for Y	ean Ysidro Treasibility of in a solution of in a contraction of the solution o	mplement owntown s on of the f Strategy a	ing a Blue I San Diego a uture San \ and the 202	_ine Expre as as well /sidro Mob 1 Regiona	ss service as to adva pility Hub p I Plan To	between ance per the Re	San gional	332	2301		
	crease fund										
Capacit	y Status:NCI	Exem	pt Categor	y:Other - I	Engineerir	ng studies					
Est Total Cost: \$5,021											
	TOTAL	PRIOR	22/23	23/24	24/25	25/26	26/27	FUTURE	PE	RW	CON
FTA 5309TOD	\$405		\$405						\$405		
RSTP	\$2,717	\$1,000	\$1,717						\$2,717		
Local Funds	\$1,899	\$9	\$650	\$1,240					\$1,899		
TOTAL	\$5,021	\$1,009	\$2,772	\$1,240					\$5,021		
PROJECT LAST AME	NDED 23-02	2									
	TOTAL	PRIOR	22/23	23/24	24/25	25/26	26/27	FUTURE	PE	RW	CON
FTA 5309TOD	\$405		\$405						\$405		
RSTP	\$3,500	\$1,000	\$2,500						\$3,500		
Local Funds	\$1,250	\$985	\$265						\$1,250		
TOTAL	\$5,155	\$1,985	\$3,170						\$5,155		

San Diego Association of Governments

DELETED

MPO ID: SAN287										RTIP #:2	3-05
Project Title:	TDM Transit I	Equity Pilo	ot					S	ANDAG ID: 3	505000	
Project Description:	Across San E behavior in yealso includes routes 3,4,13 extended ser marketing an available and transit and plaseek funding Toll Credits w	outh 18 ar increased, ,906/907, vice to dis d outreach an analys anned futr to make p	nd under by d service or 929 and NO advantage h to educate sis of the piure travel cloermanent of	y providing in select but it is select b	free trans s routes ir s 304,355/ ons. This p et population rship, attituccessful a the trans	isit passes. In San Diee (357) to probilot will income about udes towal In the region In the region In the region In the restructure of the structure In the region In the region In the structure In the structur	Project go(MTS rovide clude coptions ards on will acture				
Change Reason:	Delete projec					0 0 1 1 p 1 10					
Capac	city Status:NC	Exem	pt Categor	y:Mass Tr	ansit - Tra	nsit opera	iting assi	stance			
Est Total Cost: \$0											
	TOTAL	PRIOR	22/23	23/24	24/25	25/26	26/27	FUTURE	PE	RW	CON
TOTAL											
PROJECT LAST AM	1ENDED 23-00)									
	TOTAL	PRIOR	22/23	23/24	24/25	25/26	26/27	FUTURE	PE	RW	CON
											COIV
CMAQ	\$8,000	\$8,000									\$8,000
CMAQ Local Funds	\$8,000 \$1,500	\$8,000	\$1,500								

MPO ID: SAN289										RTIP #:2	3-05
Project Title:	San Dieguito to	Sorrento	o Valley Do	uble-Tracl	k			SA	NDAG ID: 1	1239823	
Project Description:	Near tracks in Environmental corridor away the advancement	Docume from the I	nt (PA&ED Del Mar Blu) phase re uffs with a	-aligning t double tra	he LOSSA ck system					
Change Reason:	New Project										
Capac	city Status:NCI	Exem	ot Category	:Safety - H	Hazard eli	mination p	rogram				
Est Total Cost: \$155	5,218										
	TOTAL	PRIOR	22/23	23/24	24/25	25/26	26/27	FUTURE	PE	RW	CON
TransNet - MC	\$2,718			\$511	\$760	\$954	\$493		\$511	\$760	\$1,447
RSTP	\$500			\$500					\$500		
CAP-TRADE	\$152,000		\$152,000						\$152,000		
TOTAL	\$155,218		\$152,000	\$1,011	\$760	\$954	\$493		\$153,011	\$760	\$1,447

San Diego Association of Governments

DELETED

MPO ID: SAN291										RTIP #:23	3-05
Project Title:	lean Transit	Advancer	ment Camp	ous - CTAC	C Planning]					
1 f a	Point location ransit Advar acility for ele n administra naintenance	ncement C ctric buse ation and c	Campus, a s. The proj operation b	new bus n ect site ind uilding, an	naintenand cludes em d bus parl	ce and chaployee paking and c	arging rking and	ı			
Change Reason:	elete projec	t									
	y Status:NC		pt Categor	y:Other -	Engineeri	ng studies	;				
Est Total Cost: \$0											
	TOTAL	PRIOR	22/23	23/24	24/25	25/26	26/27	FUTURE	PE	RW	CON
TOTAL											
PROJECT LAST AME	NDED 23-03	3									
	TOTAL	PRIOR	22/23	23/24	24/25	25/26	26/27	FUTURE	PE	RW	CON
Federal DiscCPF-TransIn	fra \$1,000		\$1,000						\$1,000		
TOTAL	\$1,000		\$1,000						\$1,000		

MPO ID: SAN294										RTIP #:23	3-05
Project Title:	FACT Full Accordance		Coordinated	d Transpoi	tation - O	ne-call Or	ne-click				
Project Description:	Not Location S facilitate conta requests/client providers. The transportation	ctless pay informati platform	yments and ion among	l standard specialize	ize trip res d regional	servation I transport	ation				
Change Reason:	New Project										
Capac	city Status:NCI	Exemp	ot Category	:Other - E	Engineerir	ng studies					
Est Total Cost: \$240)										
	TOTAL	PRIOR	22/23	23/24	24/25	25/26	26/27	FUTURE	PE	RW	CON
FTA FTAAMPG	\$240		\$240						\$240		
TOTAL	\$240		\$240						\$240		

MPO ID: SAN298										RTIP #:23	3-05
Project Title:	Elfin Forest Re	creationa	Reserve \	Visitor Acc	ess I						
Project Description:	Construct appr scenic overlood Elfin Forest Re Diego County.	k, renovat	te and exp	and parkin	g lot with	restrooms	at the				
Change Reason:	New Project										
Сара	city Status:NCI	Exemp	t Category	:Air Qualit	y - Bicycl	e and ped	lestrian f	acilities			
Est Total Cost: \$969	5										
	TOTAL	PRIOR	22/23	23/24	24/25	25/26	26/27	FUTURE	PE	RW	CON
RTP	\$849			\$849							\$849
Local Funds	\$116			\$116							\$116
TOTAL	\$965			\$965							\$965

MPO ID: SAN299										RTIP #:23	-05
Project Title:	SR 76 Roadwa	ay Straigh	tening					SA	NDAG ID: 1	147800	
Project Description:	Preliminary de Toll Credits wi										
Change Reason:	New Project										
Capa	city Status:NCI	Exemp	ot Category	:Other - E	Engineerin	g studies					
Est Total Cost: \$2,0	00										
	TOTAL	PRIOR	22/23	23/24	24/25	25/26	26/27	FUTURE	PE	RW	CON
RSTP	\$2,000		\$2,000						\$2,000		
TOTAL	\$2,000		\$2,000						\$2,000		

MPO ID: SAN300										RTIP #:23	-05
Project Title:	I-8/Willows Ro	ad Interch	nange Impr	ovements				SAI	NDAG ID: 1	147900	
Project Description:	Preliminary de improvements PE phase	•				•	or the				
Change Reason:	New Project										
Capac	city Status:NCI	Exemp	ot Category	:Other - E	Engineerir	g studies					
Est Total Cost: \$3,0	00										
	TOTAL	PRIOR	22/23	23/24	24/25	25/26	26/27	FUTURE	PE	RW	CON
RSTP	\$3,000			\$3,000					\$3,000		
TOTAL	\$3,000			\$3,000					\$3,000		

MPO ID: SAN301										RTIP #:23	3-05
Project Title:	Central Mobility	/ Hub and	l Connectio	ns				SA	ANDAG ID: 3	322900	
Project Description:	Point location a Central Mobilit reduce car reliand enhancing in the regions a multi layered a priority, active and major stree from car centrifederal funds for	y Hub and ance, VM' quality of urban core nalysis in transporta et space i c to peopl	d multimoda T, and emis f life for eve e. Emphasi clusive of h ation, integr reallocation e serving	al connect ssions wh eryone livi s for FY 2 leavy and ration of a that is re	ing corrido ile advanc ng, workin 1024 will be light rail o n airport to quired to t	ors neede ing social ig, or sper e conduct connection ransit con ransform	d to equity nding tim ing a is, bus nection, them	e			
Change Reason:	New Project		<u>.</u>								
	city Status:NCI	Exemp	t Category	:All Projec	cts - Bus te	erminal an	nd transfe	er points			
Est Total Cost: \$1,0	00										
	TOTAL	PRIOR	22/23	23/24	24/25	25/26	26/27	FUTURE	PE	RW	CON
RSTP	\$1,000			\$1,000					\$1,000		
	\$1,000			\$1,000							

MPO ID: SAN302										RTIP #:23	3-05
Project Title:	Smart Corrido	s						SAN	IDAG ID: 3	430200	
Project Description:	Develop and s Managed Land be used to ma used to match	es networ tch federa	k envisione al funds for	ed in the R the PE ph	egional Pl nase. Toll (an. Toll C	redits wi	II			
Change Reason:	New Project										
Capa	city Status:NCI	Exemp	ot Category	:Other - E	Engineerin	g studies					
Est Total Cost: \$600)										
	TOTAL	PRIOR	22/23	23/24	24/25	25/26	26/27	FUTURE	PE	RW	CON
RSTP	\$600			\$600					\$600		
TOTAL	\$600			\$600					\$600		

MPO ID: SAN303										RTIP #:23	-05
Project Title:	Active Transpo	rtation Pla	anning and	l Programs	3			SAI	NDAG ID: 3	300200	
Project Description:	Support SAND coordinated ac activities. Toll Crephase. Toll Cre	ctive trans Credits wi	portation p	lanning ar to match f	nd project ederal fun	developm ds for the	ent PE				
Change Reason:	New Project										
Capa	city Status:NCI	Exemp	t Category	:Air Qualit	y - Bicycl	le and ped	lestrian f	acilities			
Est Total Cost: \$1,0	67										
	TOTAL	PRIOR	22/23	23/24	24/25	25/26	26/27	FUTURE	PE	RW	CON
RSTP	\$400			\$400					\$400		
TDA	\$667			\$667					\$667		
TOTAL	\$1,067			\$1,067					\$1,067		

MPO ID: SAN304										RTIP #:23	-05
Project Title:	FACT - Vehicle	e Purchas	se								
Project Description:	Not Location S Toll Credits wi										
Change Reason:	New Project										
Capac	city Status:NCI		ot Category es or minor				/ buses a	and rail car	s to replace	existing	
Est Total Cost: \$779)										
	TOTAL	PRIOR	22/23	23/24	24/25	25/26	26/27	FUTURE	PE	RW	CON
FTA 5339	\$779		\$779						\$779		
TOTAL	\$779		\$779						\$779		

San Diego County

MPO ID: CNTY102										RTIP #:	23-05
Project Title:	Riverford Road	Intersect	tion at SR	67							
Project Description:	Intersection or intersection at Woodside Ave operations, circ accessible for proposed project intercharacteristic project with Modifications to improve local improve trail, but to improve trail, but intersection or intercharacteristic project with the improvement of the intersection or	Riverford and N. W culation, a all users a ect will no ange inter all also pro the SR al and reg	Road and look foodside A and provide at the SR of tincrease rections of the side of the si	d SR 67 with Ave. The pee a more of 67 / Riverforthe number the vehical walk and be verford Redict, facilitate	th two round roject will be completed a co	ndabouts improve of treet that interchan lanes at ty of the r continuinge are n	t is at overall t is age. The the roadway. ty.	Э			
Change Reason:	New Project										
RT:67 Capac	city Status:NCI	Exemp	t Categor	y:All Proje	cts - Interd	hange re	econfigura	tion project	S		
Est Total Cost: \$22,	150										
	TOTAL	PRIOR	22/23	23/24	24/25	25/26	26/27	FUTURE	PE	RW	CON
Local Funds	\$22,150		\$400	\$1,500	\$1,500	\$500	\$17,500	\$750	\$3,400	\$500	\$18,250
TOTAL	\$22,150		\$400	\$1,500	\$1,500	\$500	\$17,500	\$750	\$3,400	\$500	\$18,250

San Diego Metropolitan Transit System

\$80,123

\$9,913

\$8,427

\$15,883

\$12,880

\$16,185

\$16,835

MPO ID: MTS31 RTIP #:23-05 Bus & Rail Electrification and Power Project Title: Project Description: Along Blue Line Right-Of-Way (ROW) - Within MTS Service Area - FY24 Projects Include: - Zero Emission Charging Infrastructure Design, Construction, and Equipment: - IAD and KMD Overhead Charging Infrastructure - IAD Tire storage design - ECD Battery Storage - ECD Overhead Charging Master Plan - Rail Electrification, Replacements, and Design: - Downtown Parallel Feeder Cables - Catenary and Substation Replacements - Sicas S7 System Wide Replacement Change Reason: Revise Fund Source, Revise funding between fiscal years Capacity Status:NCI Exempt Category: Mass Transit - Track rehabilitation in existing right of way Est Total Cost: \$80,123 PRIOR TOTAL FUTURE PΕ RW CON 22/23 23/24 26/27 24/25 25/26 \$1,600 \$1,600 \$1,600 FTA 5307 \$42,137 \$42,137 FTA 5337 \$3,492 \$12,880 \$12,965 \$12,800 \$750 \$1,880 \$2,630 \$2,630 Federal Disc.-CPF-TransInfra SB1 - SGR \$4,462 \$4,462 \$4,462 \$8,064 \$8,064 SB1 - TIRCP \$8,064 STA \$1.746 \$1,746 \$1,746 \$19,484 \$1,355 \$3,555 \$7,319 \$3,220 \$4,035 \$19,484 TDA **TOTAL** \$80.123 \$9.913 \$8,927 \$15,383 \$12,880 \$16.185 \$16,835 \$80,123 PROJECT LAST AMENDED 23-03 TOTAL **PRIOR FUTURE** PΕ RW CON 22/23 26/27 23/24 24/25 25/26 \$1,600 \$1,600 FTA 5307 \$1,600 \$41,637 \$41,637 FTA 5337 \$2.992 \$12,880 \$12,965 \$12,800 \$750 \$1,880 \$2,630 \$2,630 Federal Disc.-CPF-TransInfra \$4,462 \$4,462 \$4,462 SB1 - SGR SB1 - TIRCP \$8,064 \$8,064 \$8,064 \$1,746 \$1,746 \$1,746 STA TDA \$19,984 \$1,355 \$3,555 \$7,819 \$3,220 \$4,035 \$19,984 TOTAL

\$80,123

San Diego Metropolitan Transit System

MPO ID: MTS35										RTIP #:	23-05
Project Title: Fix	ed Guidew	ay Transi	itways/Line	es							
Ra Im Re Re Ric infi crc rep	S service il Infrastruo provement placement placement o Vista Platastructure essing replacement.	cture Mair s - Orang - Street T - Fletche form Des maintena acement,	ntenance/F e Line Imp Frackage F r - Beyer T ign Phase ance and u	Replacement Pavement Frack and Fill - Green	ents/Design Project - S Replacem Slope - S8 Line IMT ojects, incl	n: - Blue L Special Tra ent - Rail f 5 Retainin Double Tra uding grad	ine Fence ackwork Fastener ig Wall - acks Rail de				
	duce fundi										
Capacity	Status:NCI	Exem	npt Catego	ry:Mass T	ransit - Tra	ack rehabi	litation in	existing rig	ht of way		
Est Total Cost: \$131,30	1										
	TOTAL	PRIOR	22/23	23/24	24/25	25/26	26/27	FUTURE	PE	RW	CON
FTA 5307	\$622	\$622									\$622
FTA 5337	\$7,670	\$921	\$3,276	\$57	\$366		\$3,049				\$7,670
Prop 1B - PTMISEA	\$464	\$464									\$464
Prop 1B Transit Sec Grant Pr	g \$800	\$800									\$800
SB1 - TIRCP	\$49,089	\$31,579	\$2,950	\$1,040	\$13,520						\$49,089
STA	\$5,831	\$5,831									\$5,831
Local Funds	\$8,236	\$4,000	\$3,932	\$304							\$8,236
TDA	\$58,589	\$25,817	\$10,712	\$4,475	\$10,268	\$3,457	\$3,860				\$58,589
TOTAL	\$131,301	\$70,034	\$20,870	\$5,876	\$24,154	\$3,457	\$6,909				\$131,301
PROJECT LAST AMEN	DED 23-03	3									
	TOTAL	PRIOR	22/23	23/24	24/25	25/26	26/27	FUTURE	PE	RW	CON
FTA 5307	\$622	\$622									\$622
FTA 5337	\$8,170	\$921	\$3,776	\$57	\$366		\$3,049				\$8,170
Prop 1B - PTMISEA	\$464	\$464									\$464
Prop 1B Transit Sec Grant Pr	g \$800	\$800									\$800
SB1 - TIRCP	\$49,089	\$31,579	\$2,950	\$1,040	\$13,520						\$49,089
STA	\$17,331	\$5,831		\$11,500							\$17,331
Local Funds	\$8,236	\$4,000	\$3,932	\$304							\$8,236
200011 01100											
TDA	\$58,089	\$25,817	\$10,712	\$3,975	\$10,268	\$3,457	\$3,860				\$58,089

San Diego Metropolitan Transit System

MPO ID: MTS45										RTIP #:23	3-05
Project Title:	MTS Orange	Line Corr	idor Improv	ement Stu	dy						
Project Description:	Baltimore Jur Transit Syste Study with the for two differe corridor: 1) Fe infrastructure Planning Stud Euclid Avenu- transit service	m (MTS) e support ent plannir easibility s at the Ba dy); and 2 e assist ir	is leading the of a consulting and enging and enging study of state altimore June?) Study of gothernitying	ne Orange tant. This neering st tions, conr ction (Balt grade sepa	Line Corr grant will pudies alor necting tra imore Jun aration opp	ridor Impro provide the orang the Orang ck, and of ction Area portunities	ovement e funding nge Line ther a near				
Change Reason:	Revise Fund		illelits								
	city Status:NCI	Exem	npt Category	y:Other - I	Engineerir	ng studies					
Est Total Cost: \$750)										
	TOTAL	PRIOR	22/23	23/24	24/25	25/26	26/27	FUTURE	PE	RW	CON
Other Fed-ARPA 2021	\$750		\$750						\$750		
TOTAL	\$750		\$750						\$750		
PROJECT LAST AN	MENDED 23-03	3									
	TOTAL	PRIOR	22/23	23/24	24/25	25/26	26/27	FUTURE	PE	RW	CON
ARPA 2021	\$750		\$750						\$750		

MPO ID: SAN262										RTIP #:	23-05
Project Title:	Low-Floor Lig	ht Rail Tra	ansit Vehic	cles				S	ANDAG ID: 1	210090	
Project Description:	In the San Di 47 LRVs to re enhancemen	eplace exi			•						
Change Reason:	Revise fundin	g betweei	n fiscal ye	ars							
Capac	city Status:NC			ry:Mass Tr or expansion			v buses a	and rail ca	ars to replace	existing]
Est Total Cost: \$72,2	260										
	TOTAL	PRIOR	22/23	23/24	24/25	25/26	26/27	FUTURE	PE	RW	CON
TransNet - MC	\$260	\$1	\$60	\$125	\$74						\$260
RSTP	\$72,000	\$30,000	\$12,000	\$15,000	\$15,000						\$72,000
TOTAL	\$72,260	\$30,001	\$12,060	\$15,125	\$15,074						\$72,260
PROJECT LAST AM	IENDED 23-00)									
	TOTAL	PRIOR	22/23	23/24	24/25	25/26	26/27	FUTURE	PE	RW	CON
TransNet - MC	\$260	\$50	\$60	\$125	\$25						\$260
RSTP	\$72,000	\$30,000	\$12,000	\$25,000	\$5,000						\$72,000
TOTAL	\$72,260	\$30,050	\$12,060	\$25,125	\$5,025						\$72,260

MPO ID: SM22										RTIP #:2	23-05
Project Title:	South Santa	Fe from B	osstick to S	Smilax #88	179				ΓP REF: A-2	28 (2019)	
Project Description:	Intersection the intersection project will a Improvement intersection	ion located ilso widen s its will inclu	l at S. Sant S. Santa Fe ude the cor	ta Fe Road e in the we estruction o	I and Smil stbound d of new pav	ax Road. irection.	This		AS (T2-11) ansNet - LS	I: CR	
Change Reason:	Increase fun	ding									
Сара	city Status:C	l Exem	pt Categor	y:Non-Exe	empt						
Est Total Cost: \$7,42	24	(Open to Tra	affic: Dec 2	020						
	TOTA	L PRIOR	22/23	23/24	24/25	25/26	26/27	FUTURE	PE	RW	CON
TransNet - H (78)	\$58	0 \$580								\$580	
TransNet - LSI	\$3	9 \$39							\$39		
TransNet - LSI Carry Ove	er \$26	9 \$132	\$137						\$101		\$168
Local Funds	\$6,53	6 \$6,312		\$225					\$263	\$3,308	\$2,965
TOTAL	\$7,42	4 \$7,063	\$137	\$225					\$403	\$3,888	\$3,133
PROJECT LAST AM	1ENDED 23-0	00							.1		
	TOTAL	PRIOR	22/23	23/24	24/25	25/26	26/27	FUTURE	PE	RW	CON
TransNet - H (78)	\$580	\$580								\$580	
TransNet - LSI	\$39	\$39							\$39		
TransNet - LSI Carry Ove	er \$269	\$268	\$1						\$101		\$168
Local Funds	\$6,311	\$6,312							\$263	\$3,308	\$2,740
TOTAL	\$7,199	\$7,199	\$1						\$403	\$3,888	\$2,908

MPO ID: SM31										RTIP #:	23-05
i rojoot ritio.	San Marcos (mprovement		cific Plan -	Discovery	St. Wider	ning and F	lood Cor	F	RTP REF: A-6 RAS (T2-11)		(2021)
(From Via Ver Creek Specif secondary ar include const	ic Plan gro terial betw	oup of proje veen Via Ve	cts to widera Cruz a	en Discovend Bent A	ery St. to f ve. Improv	our lane rements	7	ransNet - LSI	l: CR	
Change Reason: I	ncrease fund	ling									
Capac	ity Status:CI	Exem	pt Category	:Non-Exe	mpt						
Est Total Cost: \$13,5	29	(open to Tra	ffic: Sep 2	022						
	TOTAL	PRIOR	22/23	23/24	24/25	25/26	26/27	FUTURI	E PE	RW	CON
TransNet - Bond	\$1,997	\$1,998							\$1,457	\$40	\$500
TransNet - LSI Carry Over	\$1,957	\$1,957							\$537	\$450	\$970
Local Funds	\$4,593	\$2,674	\$1,918						\$147	\$215	\$4,231
Local RTCIP	\$4,982	\$4,982									\$4,982
TOTAL	\$13,529	\$11,611	\$1,918						\$2,141	\$705	\$10,683
PROJECT LAST AME	ENDED 23-00)									
	TOTAL	PRIOR	22/23	23/24	24/25	25/26	26/27	FUTURE	PE	RW	CON
TransNet - Bond	\$1,997	\$1,998							\$1,457	\$40	\$500
TransNet - LSI Carry Over	\$1,957	\$1,957							\$537	\$450	\$970
Local Funds	\$3,411	\$2,674	\$736						\$147	\$215	\$3,049
Local RTCIP	\$4,982	\$4,982									\$4,982
TOTAL	\$12,347	\$11,611	\$736						\$2,141	\$705	\$9,501

MPO ID: SM32										RTIP #:	23-05
Project Title: V	ia Vera Cruz	z Bridge a	nd Street Ir	mproveme	nts #8826	4			TP REF: A-6		(2021)
р	ridge 57C08 rojects to wi an Marcos (den to fou				0 1			ransNet - LSI	: CR	
Change Reason: In	crease fund	ing									
Capaci	ty Status:CI	Exem	pt Categor	y:Non-Exe	mpt						
Est Total Cost: \$41,46	7	(Open to Tra	ıffic: Jan 20	022						
	TOTAL	PRIOR	22/23	23/24	24/25	25/26	26/27	FUTURE	PE	RW	CON
TransNet - LSI	\$175	\$175									\$175
TransNet - LSI Carry Over	\$4,579	\$2,830	\$1,749						\$241	\$11	\$4,327
HBP	\$24,522	\$20,539	\$3,983						\$2,390	\$443	\$21,689
Local Funds	\$12,191	\$172	\$10,766	\$1,253					\$115	\$57	\$12,019
Local Funds AC	\$0	\$3,983	\$(3,983)								
TOTAL	\$41,467	\$27,699	\$12,515	\$1,253					\$2,746	\$511	\$38,210
PROJECT LAST AME	NDED 23-00)									
	TOTAL	PRIOR	22/23	23/24	24/25	25/26	26/27	FUTURE	PE	RW	CON
TransNet - LSI	\$175	\$175									\$175
TransNet - LSI Carry Over	\$4,579	\$2,830	\$1,749						\$241	\$11	\$4,327
HBP	\$24,522	\$20,539	\$3,983						\$2,390	\$443	\$21,689
Local Funds	\$10,938	\$172	\$10,766						\$115	\$57	\$10,766
Local Funds AC	\$0	\$3,983	\$(3,983)								
TOTAL	\$40,214	\$27,699	\$12,515						\$2,746	\$511	\$36,957

<u>San</u>	Marcos,	City	of

MPO ID: SM48										RTIP #:	23-05
Project Title: Sa	n Marcos (Creek Spe	cific Plan:	Creekside I	Orive and	Pad Grad	ling #885		TP REF: A-6: ransNet - LSI		(2021)
ap to di si	reekside Dr oproximately Grand Ave agonal park de; the projouth side	y 3,000 fe nue in the king on the ect will als	et of a two City of Sa north side	lane collect n Marcos; v e, and paral	tor road f will includ lel parkin	rom Via V e two 12' l g on the s	era Cruz anes, outh				
	educe fundi	ng									
Capacit	y Status:CI	Exem	pt Categor	y:Non-Exe	mpt						
Est Total Cost: \$10,492	2	(Open to Tra	affic: Apr 20	23						
	TOTAL	PRIOR	22/23	23/24	24/25	25/26	26/27	FUTURE	PE	RW	CON
TransNet - Bond	\$1,384	\$1,384							\$929	\$455	
TransNet - LSI (Cash)	\$473	\$473							\$473		
TransNet - LSI Carry Over	\$914	\$914									\$914
Local Funds	\$7,721	\$9,693	\$2,149	\$(4,121)						\$170	\$7,551
TOTAL	\$10,492	\$12,464	\$2,149	\$(4,121)					\$1,402	\$625	\$8,465
PROJECT LAST AMEN	NDED 23-00)									
	TOTAL	PRIOR	22/23	23/24	24/25	25/26	26/27	FUTURE	PE	RW	CON
TransNet - Bond	\$1,384	\$1,384							\$929	\$455	
TransNet - LSI (Cash)	\$473	\$473							\$473		
TransNet - LSI Carry Over	\$914	\$914									\$914
Local Funds	\$11,842	\$9,693	\$2,149							\$170	\$11,672
											\$12,586

MPO ID: SM56										RTIP #:	23-05
Project Title: B	ent Ave. Brid	dge and In	nprovemen	ts #88263				Tr	ansNet - LSI:	CR	
to	Bridge 00L00 o construct n rossing- Loc art of CAL44	ew two la al and <i>Tra</i>	ne bridge to ansNet fund	replace e	existing tw	o lane low	water				
Change Reason: In	crease fund	ing									
Capacity	y Status:NCI	Exem	pt Category	:Safety - I	Non capa	city wideni	ng or bri	dge recon	struction		
Est Total Cost: \$12,82	3										
	TOTAL	PRIOR	22/23	23/24	24/25	25/26	26/27	FUTURE	PE	RW	CON
TransNet - LSI	\$103	\$103							\$103		
TransNet - LSI Carry Over	\$1,222	\$1,222							\$63		\$1,159
Local Funds	\$11,498	\$7,148	\$4,350						\$122		\$11,376
TOTAL	\$12,823	\$8,473	\$4,350						\$288		\$12,535
PROJECT LAST AME	NDED 23-00)							1		
	TOTAL	PRIOR	22/23	23/24	24/25	25/26	26/27	FUTURE	PE	RW	CON
TransNet - LSI	\$103	\$103							\$103		
TransNet - LSI Carry Over	\$1,222	\$1,222							\$63		\$1,159
Local Funds	\$8,229	\$7,148	\$1,081						\$122		\$8,107
TOTAL	\$9,554	\$8,473	\$1,081						\$288		\$9,266

Wednesday, June 28, 2023

MPO ID: SM62										RTIP #:23	3-05
Project Title:	Annual Surfac	e Seal Pro	oject #ST00)1				Trar	nsNet - LSI:	Maint	
Project Description:	Various roadw overlays unde Improvements restriping to co possible and p	r 1 inch at include tl urrent City	various loc ne applicati standards	cations throns of bitute to provide	oughout to ninous so bike facil	he city. urface sea ities wher	als,				
Change Reason:	Increase fundi	ng									
Capac	city Status:NCI	Exemp	ot Category	:Safety - F	Pavement	resurfacir	ig and/or	rehabilitati	on		
Est Total Cost: \$680)										
	TOTAL	PRIOR	22/23	23/24	24/25	25/26	26/27	FUTURE	PE	RW	CON
TransNet - LSI Carry Ov	er \$250		\$250								\$250
Local Funds	\$430		\$100	\$330					\$100		\$330
TOTAL	\$680		\$350	\$330					\$100		\$580
Future fund source ha	as not been identifie	ed						- 1			
PROJECT LAST AM	MENDED 23-00										

PROJECT LAST AMEND	DED 23-0	0									
	TOTAL	PRIOR	22/23	23/24	24/25	25/26	26/27	FUTURE	PE	RW	CON
TransNet - LSI Carry Over	\$250		\$250								\$250
Local Funds	\$100		\$100						\$100		
TOTAL	\$350		\$350						\$100		\$250

MPO ID: SM64									I	RTIP #:	23-05
Project Title: Sa	n Marcos E	Ivd. Reco	nstruction	#ST005					AS (T2-11)		
m fro re th po da In	an Marcos E iles) - This p om Grand A placement of e installation edestrian rai amaged and provements evise fundin	oroject incove. to Rar of deterior of new somps for All uplifted costs also incl	ludes the lacho Santa ated pave signals through complications, gutte ude buffer	reconstructaness. Fe Rd., in ment, remonstrate the bughout the ance, and ers and uped bike lar	tion of Sar ncluding the oval of pave e corridor, the repair lifted sidev	n Marcos E ne removal vers at inte updated and replac valks.	Blvd. and rsections	5,	ransNet - LSI:	CR	
	Status:NCI	×,			Pavemen	t resurfacir	ng and/or	rehabilita	ation		
Est Total Cost: \$11,60	I										
	TOTAL	PRIOR	22/23	23/24	24/25	25/26	26/27	FUTURE	PE	RW	CON
TransNet - LSI	\$2,376		\$1,541	\$316	\$519						\$2,376
TransNet - LSI Carry Over	\$2,766		\$2,378	\$388							\$2,766
Local Funds	\$4,603	\$1,200		\$1,199	\$2,204				\$600		\$4,003
Local RTCIP	\$1,856				\$1,856						\$1,856
TOTAL	\$11,601	\$1,200	\$3,919	\$1,903	\$4,579				\$600		\$11,001
PROJECT LAST AME	NDED 23-00)									
	TOTAL	PRIOR	22/23	23/24	24/25	25/26	26/27	FUTURE	PE	RW	CON
TransNet - LSI	\$1,825	\$1,825									\$1,825
TransNet - LSI Carry Over	\$6,719	\$108	\$1,986	\$1,903	\$2,723						\$6,719
Local Funds	\$1,200	\$1,200							\$600		\$600
Local RTCIP	\$1,856				\$1,856						\$1,856
TOTAL	\$11,600	\$3,133	\$1,986	\$1,903	\$4,579				\$600		\$11,000

MPO ID: SM67										RTIP #:2	23-05
Project Title:	San Marcos B	Blvd. at Dis	scovery Stre	eet Interse	ection Imp	rovements	#86002		S (T2-11) nsNet - LSI:	CR	
6 6 8	ntersection a adjust the inte eliminate the signal. The pr direction, for a providing a rig	ersection a free-right oject will a approxima	at San Marc turn, constr also widen ately 900 fe	cos Blvd. a uct bike la San Marco et approac	and Discovanes and incommendation and incommendatio	very Streenstall a ne the westlentersection	t to w traffic oound				
Change Reason: In	ncrease fund	ing, Revis	e funding b	etween fis	scal years						
Canacit	ty Status:NCI	Exem	pt Category	∵Other - I	ntersection	n channel	ization n	rojects			
Capaon	.,	LACITI	pr ourogor)	.Ouici i	TILCI SCOLIC	ii onaniio	12ation p	rojeoto			
Est Total Cost: \$3,525		LXOIII	pr outogor)		THE SCOUL	TI OHAIIIO	ization p	i Ojeoto			
		PRIOR	22/23	23/24	24/25	25/26	26/27	FUTURE	PE	RW	CON
	5 TOTAL								PE	RW	CON \$350
Est Total Cost: \$3,525	5 TOTAL		22/23						PE \$995	RW	
Est Total Cost: \$3,528	5 TOTAL \$350		22/23 \$350							RW	\$350
Est Total Cost: \$3,528 TransNet - LSI Carry Over Local Funds TOTAL	5 TOTAL \$350 \$3,175 \$3,525	PRIOR	22/23 \$350 \$3,175						\$995	RW	\$350 \$2,180
Est Total Cost: \$3,528 TransNet - LSI Carry Over Local Funds TOTAL	5 TOTAL \$350 \$3,175 \$3,525	PRIOR	22/23 \$350 \$3,175						\$995	RW	\$350 \$2,180
Est Total Cost: \$3,528 TransNet - LSI Carry Over Local Funds TOTAL	\$350 \$350 \$3,175 \$3,525	PRIOR	22/23 \$350 \$3,175 \$3,525	23/24	24/25	25/26	26/27	FUTURE	\$995 \$995		\$350 \$2,180 \$2,530
Est Total Cost: \$3,528 TransNet - LSI Carry Over Local Funds TOTAL PROJECT LAST AME	\$350 \$3,175 \$3,525 \$3,000 \$3,525	PRIOR	22/23 \$350 \$3,175 \$3,525	23/24	24/25	25/26	26/27	FUTURE	\$995 \$995		\$350 \$2,180 \$2,530 CON

MPO ID: SM68										RTIP #:2	23-05
Project Title:	Traffic Manag	ement Sys	tem Enhar	ncement #	88532			Trai	nsNet - LSI:	CR	
Project Description:	Various locatic construction of technologies. for the TMC ir various location	of a new Th This proje ncluding th	MC bringin ct will also e installatio	g it up to o install new on of new	late with o	current ng infrastr	ucture				
	Increase fundicity Status:NCI	🍑 ,	ot Category	⁄∵Other -∃	Fraffic sign	nal synchr	onization	projects			
	,		or ourogor,		ramo oigi	iai oyiioiii	0111241101	, projecto			
Est Total Cost: \$2,74	46										
Est Total Cost: \$2,74	46 TOTAL	PRIOR	22/23	23/24	24/25	25/26	26/27	FUTURE	PE	RW	CON
Est Total Cost: \$2,74 TransNet - LSI Carry Ove	TOTAL	PRIOR \$808	22/23 \$436	23/24	24/25	25/26	26/27	FUTURE	PE \$244	RW	CON \$1,000
	TOTAL			23/24 \$120	24/25	25/26	26/27	FUTURE		RW	\$1,000 \$1,258
TransNet - LSI Carry Ove	TOTAL er \$1,244	\$808	\$436		24/25	25/26	26/27	FUTURE	\$244	RW	\$1,000
TransNet - LSI Carry Ove Local Funds	TOTAL er \$1,244 \$1,502 \$2,746	\$808 \$882 \$1,690	\$436 \$500	\$120	24/25	25/26	26/27	FUTURE	\$244 \$244	RW	\$1,000 \$1,258
TransNet - LSI Carry Ove Local Funds	TOTAL er \$1,244 \$1,502 \$2,746	\$808 \$882 \$1,690	\$436 \$500	\$120	24/25	25/26	26/27	FUTURE	\$244 \$244	RW	\$1,000 \$1,258
TransNet - LSI Carry Ove Local Funds	**TOTAL ** **1,244 ** **1,502 ** **2,746 **IENDED 23-00 **TOTAL ** ** **TOTAL ** **TOTAL ** **TOTAL ** **TOTAL ** **TOTAL ** ** **TOTAL ** ** **TOTAL ** ** **TOTAL ** ** ** ** ** ** ** ** ** **	\$808 \$882 \$1,690	\$436 \$500 \$936	\$120 \$120					\$244 \$244 \$488		\$1,000 \$1,258 \$2,258 CON
TransNet - LSI Carry Ove Local Funds TOTAL PROJECT LAST AM	**TOTAL ** **1,244 ** **1,502 ** **2,746 **IENDED 23-00 **TOTAL ** ** **TOTAL ** **TOTAL ** **TOTAL ** **TOTAL ** **TOTAL ** ** **TOTAL ** ** **TOTAL ** ** **TOTAL ** ** ** ** ** ** ** ** ** **	\$808 \$882 \$1,690 PRIOR	\$436 \$500 \$936	\$120 \$120					\$244 \$244 \$488 PE		\$1,000 \$1,258 \$2,258

San Marcos, City of

MPO ID: SM72									I	RTIP #:2	23-05
Project Title:	Annual Surfac	ce Seal Pr	oject FY24	1-FY27 #S	T011			Tra	nsNet - LSI:	Maint	
Project Description:	Various locati City will be su standards and	ırface sea	led. Impro	vements ir	nclude res	triping to					
Change Reason:	Revise fundin	g betweer	n fiscal yea	ars							
Capac	ity Status:NCI	Exem	pt Categoi	ry:Safety -	Pavemen	t resurfac	ing and/o	rehabilitat	ion		
Est Total Cost: \$10,0	000										
	TOTAL	PRIOR	22/23	23/24	24/25	25/26	26/27	FUTURE	PE	RW	CON
TransNet - LSI	\$4,365			\$1,643		\$722	\$2,000				\$4,365
TransNet - LSI Carry Ove	er \$3,529		\$2,000		\$251	\$1,278			\$200		\$3,329
Local Funds	\$2,106			\$357	\$1,749						\$2,106
TOTAL	\$10,000		\$2,000	\$2,000	\$2,000	\$2,000	\$2,000		\$200		\$9,800
PROJECT LAST AM	ENDED 23-00)									
	TOTAL	PRIOR	22/23	23/24	24/25	25/26	26/27	FUTURE	PE	RW	CON
TransNet - LSI	\$5,906		\$1,541	\$1,643		\$722	\$2,000		\$200		\$5,706
TransNet - LSI Carry Ove	er \$1,988		\$459		\$251	\$1,278					\$1,988
Local Funds	\$2,106			\$357	\$1,749						\$2,106
TOTAL	\$10,000		\$2,000	\$2,000	\$2,000	\$2,000	\$2,000		\$200		\$9,800

MPO ID: SM74										RTIP #:2	3-05
Project Title:	Olive Street B	ridge #ST	012					Tra	nsNet - LSI:	Maint	
Project Description:	Bridge 57C05 project will als				0	_	je. This				
Change Reason:	Revise funding	g between	fiscal year	s							
Capac	city Status:NCI	Exem	ot Category	:Safety - I	Non capa	city wideni	ng or brid	dge recons	truction		
Est Total Cost: \$2,5	00										
	TOTAL	PRIOR	22/23	23/24	24/25	25/26	26/27	FUTURE	PE	RW	CON
TransNet - LSI	\$1,032				\$2	\$1,023	\$7				\$1,032
TransNet - LSI Carry Ove	er \$1,468		\$659	\$241	\$143	\$425			\$600		\$868
TOTAL	\$2,500		\$659	\$241	\$145	\$1,448	\$7		\$600		\$1,900

* Remaining funding not yet identified

PROJECT LAST AMEND	DED 23-00	0									
	TOTAL	PRIOR	22/23	23/24	24/25	25/26	26/27	FUTURE	PE	RW	CON
TransNet - LSI	\$1,841			\$241	\$145	\$1,448	\$7				\$1,841
TransNet - LSI Carry Over	\$659	\$600	\$59						\$600		\$59
TOTAL	\$2,500	\$600	\$59	\$241	\$145	\$1,448	\$7		\$600		\$1,900

Solana Beach, City of

MPO ID: SB22											RTIP #:2	23-05
Project Title:	Loma	s Santa F	e Drive F	Roadway a	nd Corrido	r Improve	ments					
Project Description: Change Reason:	On Lo Highl north Reco accor east o	omas Sar and Drive erly side on nfigure and mmodate of Las Ba	nta Fe Dri e, construct of the exist and restriped the mult	ve, east of ct new curl sting roadv e the existi ti-use trail.	Helena to I-5 between the sand a manager and the sand a manager and	en Santa I nulti-use tr ruct plante anes and I valk along	Helena an ail along the dependent of the delance of the lanes the south	d he s. to side,				
		atus:NCI	Exemp	ot Category	y:Air Qualit	y - Bicycl	e and ped	lestrian f	acilities			
Est Total Cost: \$8,4	00											
		TOTAL	PRIOR	22/23	23/24	24/25	25/26	26/27	FUTURE	PE	RW	CON
Federal DiscCPF-Hw	yInfra	\$7,000			\$7,000							\$7,000
Local Funds		\$1,400			\$1,400							\$1,400
TOTAL		\$8,400			\$8,400							\$8,400

Various Agencies

MPO ID: V07										RTIP #:	23-05
Project Title: Bio	logical Mit	igation Pr	ogram					SA	NDAG ID:	1200200	
ma rec Pro Co	nagement quirements ogram proj nstrained	and mon ; mitigatio ects, then projects	itoring ned	essary fo	meeting In <i>TransN</i>	n, enhancer project mitig let Early Act n (RTP) Rev	gation ion				
	rease fund Status:NC		nt Catago	n:Othor	Advance	e land acqui	nitiono				
		LXEII	ipi Calego	ry.Otriei	- Auvance	ariu acqui	SILIONS				
Est Total Cost: \$462,00											
	TOTAL		22/23	23/24	24/25	25/26	26/27	FUTURE	PE	RW	CON
TransNet - REMP	' '	\$359,072	\$20,437	\$12,095	\$7,459	0(40, 500)			\$63,141	\$131,547	\$204,375
TransNet - Regional EMP (AC	1	' '			\$(10,700)	\$(10,500)					007.004
CMAQ - Conversion	\$37,284				040 700	0.40 =00					\$37,284
RSTP - Conversion	\$21,200				\$10,700	\$10,500					\$21,200
Local Funds	\$4,453	\$453	\$4,000								\$4,453
TOTAL	\$462,000	\$418,009	\$24,437	\$12,095	\$7,459				\$63,141	\$131,547	\$267,312
PROJECT LAST AMEN	DED 23-00)									
	TOTAL	PRIOR	22/23	23/24	24/25	25/26	26/27	FUTURE	PE	RW	CON
TransNet - REMP	\$399,063	\$364,766	\$18,000	\$10,095	\$6,202				\$29,583	\$135,856	\$233,624
TransNet - Regional EMP (AG	s) \$0	\$21,200			\$(10,700)	\$(10,500)					
CMAQ - Conversion	\$37,284	\$37,284									\$37,284
RSTP - Conversion	\$21,200				\$10,700	\$10,500					\$21,200
Local Funds	\$453	\$453									\$453
TOTAL	\$458,000	\$423,703	\$18,000	\$10,095	\$6,202				\$20.583	\$135,856	\$292,561

MPO ID: V08										RTIP #:	23-05
Project Title: Reg	ional Hab	itat Conse	ervation Fu	ınd				SAI	NDAG ID: 1	200300	
Project Description: Cou	ıntywide -	regional h	nabitat mai	nagement	and moni	toring					
Change Reason: Rev	ise fundin	g betweer	n fiscal yea	ars							
Capacity S	tatus:NCI	Exem	pt Categor	ry:Other -	Plantings	, landscap	ing, etc				
Est Total Cost: \$77,961											
	TOTAL	PRIOR	22/23	23/24	24/25	25/26	26/27	FUTURE	PE	RW	CON
TransNet - LEMP	\$28,814	\$4,282	\$3,457	\$4,769	\$4,306	\$4,000	\$4,000	\$4,000	\$28,814		
TransNet - REMP	\$48,804	\$48,803							\$29,632		\$19,172
Local Funds	\$343	\$343									\$343
TOTAL	\$77,961	\$53,428	\$3,457	\$4,769	\$4,306	\$4,000	\$4,000	\$4,000	\$58,446		\$19,515
PROJECT LAST AMEND	ED 23-00)									
	TOTAL	PRIOR	22/23	23/24	24/25	25/26	26/27	FUTURE	PE	RW	CON
TransNet - LEMP	\$28,412	\$4,678	\$4,135	\$4,000	\$4,000	\$4,000	\$4,000	\$3,599	\$28,312		\$100
TransNet - REMP	\$49,206	\$49,205							\$30,034		\$19,172
Local Funds	\$343	\$343									\$343
TOTAL	\$77,961	\$54,226	\$4,135	\$4,000	\$4,000	\$4,000	\$4,000	\$3,599	\$58,346		\$19,615

V	ar	io	us	Ag	en	ci	es

MPO ID: V10											
MIPO ID: VIO									ı	RTIP #:2	3-05
Project Title:	Grouped Proj	ects for Ti	ransNet Sr	nart Growth	n Incentive	e Program			DAG ID: 12	,	4050,
Project Description:	Projects are of Table 3 categorehabilitation structures, or	ories - Tra and opera facilities)	ansportatio	n enhance	ment activ	· vities (exce		1224 1224 1224	052, 12240 055, 12240 060, 12240 064, 12240 068, 12240 900	056, 122 061, 122 065, 122	4058, 4062, 4067,
	Reduce funding ity Status:NCI		nt Cotogo	nuOthor -	Francost	tion onbo	noomont				
		Exem	pt Categor	y:Other -	ransporta	ation enna	ncement	activities			
Est Total Cost: \$39,2											
	TOTAL	PRIOR	22/23	23/24	24/25	25/26	26/27	FUTURE	PE	RW	CON
TransNet - LSI	\$3,588	\$185		\$1,153	\$750	\$500	\$500	\$500			\$3,588
TransNet - LSI Carry Ove	er \$653	\$653									\$653
TransNet - SGIP	\$18,643	\$5,995	\$10,938	\$1,410	\$150	\$150					\$18,643
Local Funds	\$16,401	\$7,987	\$8,114								,
	Ψ10,401	ψ1,001	φο, 114	\$100	\$100	\$100					\$16,401
TOTAL	\$39,285	\$14,820	\$19,052	\$100 \$2,663	\$100 \$1,000	\$100 \$750	\$500	\$500			
	\$39,285	\$14,820	-			•	\$500	\$500			\$16,401
TOTAL	\$39,285	\$14,820	-			•	\$500	\$500	PE	RW	\$16,401
TOTAL	\$39,285 IENDED 23-01	\$14,820	\$19,052	\$2,663	\$1,000	\$750			PE	RW	\$16,401 \$39,285 CON
TOTAL PROJECT LAST AM	\$39,285 IENDED 23-0 ⁻¹ TOTAL \$597	\$14,820 PRIOR	\$19,052	\$2,663 23/24	\$1,000	\$750			PE	RW	\$16,401 \$39,285 CON \$597
PROJECT LAST AN	\$39,285 IENDED 23-0 ⁻¹ TOTAL \$597	\$14,820 PRIOR \$185	\$19,052	\$2,663 23/24	\$1,000	\$750			PE	RW	\$16,401 \$39,285 CON \$597 \$653
TOTAL PROJECT LAST AM TransNet - LSI TransNet - LSI Carry Ove	\$39,285 IENDED 23-01 TOTAL \$597 er \$653	\$14,820 PRIOR \$185 \$653	\$19,052 22/23	\$2,663 23/24 \$412	\$1,000 24/25	\$750 25/26			PE	RW	\$16,401 \$39,285

Various Agencies

MPO ID: V11										RTIP #:	23-05
Project Title:	State Route 11	I						EA	NO: 0563	31,	
	On new alignmof four-lane to Segment 1: SI Fermi to Siem Border. Toll Cithe ROW phase federal funds for the Company of the Sound of the	II highway R-11/905 t pre Viva; S redits will t se, and the for the PE	facility, Cook Enrico Segment on the Used to CON phase, To	VEF and I Fermi; Seo 3: POE fro to match feo mase Toll	POE in thre gment 2: SF om Siempre deral funds Credits will	e segmer R-11 from Viva to N for the P be used	nts: Enrico lexico E phase, to match	R ⁻ S/ 12	PNO: 0999 FP REF: A- ANDAG ID: 201102, 120 ARMARK N	1201101 01103, 12	, 01105
	Increase funding phases	,				between	fiscal yea	ars, Revis	e funding b	etween	
RT:11 Capac	city Status:CI	Exemp	t Categor	y:Non-Exe	empt						
Est Total Cost: \$1,05	52,770	Op	oen to Tra	affic: Phas	e 1: Mar 20	16 Ph	ase 2: Se	ep 2021	Phase 3:	Nov 2022	2
	TOTAL	PRIOR	22/23	23/24	24/25	25/26	26/27	FUTURE	PE	RW	CON
TransNet - Border	\$33,475	\$5,150		\$28,325					\$30,686	\$2,789	
TransNet - MC	\$9,317	\$5,018	\$4,298						\$7,788	\$1,354	\$175
CBI	\$195,287	\$195,287							\$52,139	\$104,091	\$39,057
HPP	\$800	\$800							\$800		
INFRA	\$199,278	\$49,278		\$150,000							\$199,278
ITS	\$439	\$439							\$439		
Other Fed -TIFIA	\$243,000				\$243,000						\$243,000
RSTP	\$2,500		\$2,500						\$2,500		
Prop 1B - TCIF	\$73,385	\$73,385									\$73,385
SB1 - TCEP	\$224,688	\$84,688		\$140,000					\$14,610	\$37,770	\$172,308
STIP-IIP NHS	\$6,882	\$6,882							\$6,882		
STIP-IIP Prior State Cash	\$5,200	\$5,200							\$5,200		
STIP-IIP State Cash	\$919	\$919							\$919		
Local Funds	\$57,600	\$2,600			\$55,000				\$2,600		\$55,000
Local Funds AC	\$0			\$243,000	\$(243,000)						

* Environmental Document funded from STIP-IPP prior to CIP

DED 23-0	1									
TOTAL	PRIOR	22/23	23/24	24/25	25/26	26/27	FUTURE	PE	RW	CON
\$8,475	\$5,130	\$3,345						\$3,004	\$5,471	
\$9,316	\$5,018	\$4,298						\$4,315	\$4,826	\$175
\$195,287	\$195,287							\$52,139	\$104,091	\$39,057
\$800	\$800							\$800		
\$199,278	\$49,278		\$150,000							\$199,278
\$439	\$439							\$439		
\$213,200							\$213,200			\$213,200
\$2,500		\$2,500						\$2,500		
\$73,385	\$73,385									\$73,385
\$84,688	\$84,688							\$14,610	\$37,770	\$32,308
\$6,882	\$6,882							\$6,882		
\$5,200	\$5,200							\$5,200		
\$919	\$919							\$919		
\$197,600	\$2,600	\$195,000						\$2,600		\$195,000
\$0		\$213,200					\$-213,200			
\$997,969	\$429,626	\$418,343	\$150,000					\$93,408	\$152,158	\$752,403
	TOTAL \$8,475 \$9,316 \$195,287 \$800 \$199,278 \$439 \$213,200 \$2,500 \$73,385 \$84,688 \$6,882 \$5,200 \$919 \$197,600 \$0	\$8,475 \$9,316 \$195,287 \$800 \$199,278 \$439 \$213,200 \$2,500 \$73,385 \$84,688 \$6,882 \$5,200 \$919 \$197,600 \$0	TOTAL PRIOR 22/23 \$8,475 \$5,130 \$3,345 \$9,316 \$5,018 \$4,298 \$195,287 \$800 \$800 \$199,278 \$49,278 \$439 \$213,200 \$2,500 \$2,500 \$73,385 \$73,385 \$84,688 \$6,882 \$6,882 \$5,200 \$919 \$919 \$195,000 \$0 \$213,200	TOTAL PRIOR 22/23 23/24 \$8,475 \$5,130 \$3,345 \$9,316 \$5,018 \$4,298 \$195,287 \$800 \$49,278 \$800 \$49,278 \$150,000 \$439 \$439 \$213,200 \$2,500 \$2,500 \$2,500 \$73,385 \$73,385 \$84,688 \$6,882 \$6,882 \$5,200 \$919 \$919 \$197,600 \$2,600 \$195,000 \$0 \$213,200	TOTAL PRIOR 22/23 23/24 24/25 \$8,475 \$5,130 \$3,345 \$9,316 \$5,018 \$4,298 \$195,287 \$195,287 \$800 \$800 \$199,278 \$49,278 \$439 \$439 \$213,200 \$2,500 \$73,385 \$73,385 \$84,688 \$6,882 \$5,200 \$5,200 \$919 \$919 \$197,600 \$2,600 \$195,000 \$0 \$213,200	TOTAL PRIOR 22/23 23/24 24/25 25/26 \$8,475 \$5,130 \$3,345 \$9,316 \$5,018 \$4,298 \$195,287 \$195,287 \$49,278 \$150,000 \$199,278 \$439 \$439 \$213,200 \$2,500 \$2,500 \$73,385 \$73,385 \$84,688 \$6,882 \$6,882 \$5,200 \$919 \$919 \$197,600 \$2,600 \$195,000 \$0 \$213,200	TOTAL PRIOR 22/23 23/24 24/25 25/26 26/27 \$8,475 \$5,130 \$3,345 \$9,316 \$5,018 \$4,298 \$195,287 \$195,287 \$195,287 \$800 \$199,278 \$49,278 \$150,000 \$199,278 \$44,278 \$150,000 \$213,200 \$2,500 \$2,500 \$2,500 \$2,500 \$3,385 \$4,688 \$6,882 \$6,882 \$6,882 \$5,200 \$919 \$919 \$919 \$195,000 \$2,600 \$2,600 \$213,200	TOTAL PRIOR 22/23 23/24 24/25 25/26 26/27 FUTURE \$8,475 \$5,130 \$3,345 \$9,316 \$5,018 \$4,298 \$2,13,200 \$2,13,200 \$2,13,200 \$2,13,200 \$2,13,200 \$2,13,200 \$2,13,200 \$2,13,200 \$2,13,200 \$2,13,200 \$2,13,200 \$2,13,200<	TOTAL PRIOR 22/23 23/24 24/25 25/26 26/27 FUTURE PE \$8,475 \$5,130 \$3,345 \$3,004 \$9,316 \$5,018 \$4,298 \$4,315 \$195,287 \$195,287 \$52,139 \$800 \$800 \$800 \$199,278 \$49,278 \$150,000 \$213,200 \$2,500 \$2,500 \$73,385 \$73,385 \$2,500 \$84,688 \$84,688 \$14,610 \$6,882 \$6,882 \$5,200 \$919 \$919 \$919 \$197,600 \$2,600 \$195,000 \$0 \$213,200 \$-213,200	TOTAL PRIOR 22/23 23/24 24/25 25/26 26/27 FUTURE PE RW \$8,475 \$5,130 \$3,345 \$3,004 \$5,471 \$9,316 \$5,018 \$4,298 \$4,298 \$52,139 \$104,091 \$800 \$800 \$800 \$800 \$199,278 \$49,278 \$150,000 \$213,200 \$2,500 \$2,500 \$73,385 \$73,385 \$84,688 \$84,688 \$84,688 \$84,688 \$84,688 \$84,688 \$85,200 \$5,200 \$919 \$919 \$919 \$197,600 \$2,600 \$195,000 \$2,13,200 \$2,6

MPO ID: V12 RTIP #:23-05 Grouped Projects for Bicycle and Pedestrian Facilities. SANDAG ID: 1223054, Project Title: 1223057, 1223058 Project Description: Projects are consistent with 40 CFR Part 93.126 Exempt Table 2 categories - bicycle and pedestrian facilities (both motorized and non-motorized) Change Reason: Increase funding Capacity Status:NCI Exempt Category: Air Quality - Bicycle and pedestrian facilities Est Total Cost: \$46,902 PRIOR FUTURE TOTAL 22/23 PΕ RW CON 23/24 24/25 25/26 26/27 TransNet - BPNS \$27,410 \$11,702 \$6,383 \$6,855 \$1,216 \$1,050 \$205 \$27,410 CRRSAA \$4,100 \$4,100 \$4,100 \$1,863 \$1,863 \$1,863 **RSTP** \$7,284 \$4,450 \$2,834 \$7,284 ATP - R \$2,593 **CRP** \$2,593 \$266 \$2,327 \$799 \$799 \$799 Local Funds \$2,853 \$2,853 \$2,853 TDA - Bicycles TOTAL \$46,902 \$11,968 \$21,976 \$10,488 \$1,216 \$1,050 \$205 \$46,902 PROJECT LAST AMENDED 23-01 TOTAL **PRIOR** CON **FUTURE** PΕ RW 22/23 23/24 24/25 25/26 26/27 \$28,403 \$12,634 \$9,452 \$5,606 \$640 \$70 \$1 \$28,403 TransNet - BPNS CRRSAA \$4,100 \$4,100 \$4,100 \$1,863 **RSTP** \$1,863 \$1,863 \$4,450 \$4,450 ATP - R \$4,450 CRP \$2,593 \$2,593 \$2,593 Local Funds \$790 \$790 \$790 TOTAL \$42,199 \$12,634 \$22,458 \$70 \$42,199 \$6,396 \$640 \$1

Various Agencies

TOTAL

\$86,324

\$25,911

\$21,324

\$10,272

\$4,172

MPO ID: V14										RTIP #:	23-05
	Grouped Proj Program (ATI		icycle and	pedestriar	n facilities -	Active Ti	ransporta		ANDAG ID: 223093	1223014,	,
	Projects are of Table 3 cated Non-motorize	gories - Bi									
Change Reason:	Increase fund	ling									
Capac	ity Status:NC	l Exen	npt Catego	ry:Air Qual	lity - Bicyc	le and pe	destrian f	acilities			
Est Total Cost: \$108,	709										
	TOTAL	PRIOR	22/23	23/24	24/25	25/26	26/27	FUTURE	PE	RW	CON
TransNet - BPNS	\$3,845	\$3,501	\$157	\$129	\$58						\$3,845
TransNet - LSI	\$4,533	\$4,283	\$250								\$4,533
TransNet - LSI (Cash)	\$50	\$50									\$50
TransNet - LSI Carry Ove	r \$3,618	\$2,613	\$1,005								\$3,618
Federal DiscCPF-HwyIn	fra \$300		\$300								\$300
ATP - R	\$21,330	\$16,145	\$5,185								\$21,330
ATP - S	\$62,705	\$10,224	\$12,802	\$13,369	\$1,665		\$24,645				\$62,705
Local Funds	\$11,368	\$5,871	\$372	\$3,125	\$1,000	\$1,000					\$11,368
Local RTCIP	\$960		\$960								\$960
TOTAL	\$108,709	\$42,687	\$21,031	\$16,623	\$2,723	\$1,000	\$24,645				\$108,709
PROJECT LAST AM	ENDED 23-02	2							'		
	TOTAL	PRIOR	22/23	23/24	24/25	25/26	26/27	FUTURE	PE	RW	CON
TransNet - BPNS	\$586	\$225	\$174	\$100	\$87						\$586
TransNet - LSI	\$7,648	\$4,283	\$250	\$695	\$2,420						\$7,648
TransNet - LSI (Cash)	\$50	\$50									\$50
TransNet - LSI Carry Ove	r \$3,618	\$2,613	\$1,005								\$3,618
Federal DiscCPF-Hwyln	fra \$300		\$300								\$300
ATP - R	\$8,945	\$3,760	\$5,185								\$8,945
ATP - S	\$55,964	\$10,224	\$12,802	\$6,628	\$1,665		\$24,645				\$55,964
Local Funds	\$8,253	\$4,756	\$648	\$2,849							\$8,253
Local RTCIP	\$960		\$960								\$960

\$24,645

\$86,324

Various Agencies

MPO ID: V17											RTIP #:2	23-05
Project Title:	Grouped Proje Active Transp		,			unded with	n <i>Trans</i> ∧		SANDAG 19011004		,	
Project Description:	Projects are of Table 3 categon Non-motorize	ories - Bio				'			19011009			
Change Reason:	Reduce fundir	ng										
Сара	city Status:NCI	Exem	pt Categor	y:Air Quali	ty - Bicyc	le and peo	destrian f	acilities				
Est Total Cost: \$4,6	16											
	TOTAL	PRIOR	22/23	23/24	24/25	25/26	26/27	FUTUR	RE	PE	RW	CON
TransNet - BPNS	\$1,054	\$116	\$938									\$1,054
Local Funds	\$2,789	\$608	\$1,480		\$700							\$2,789
TDA	\$701	\$188	\$513									\$701
TDA - Bicycles	\$72	\$72										\$72
TOTAL	\$4,616	\$984	\$2,931		\$700							\$4,616
PROJECT LAST AN	/FNDFD 23-00)										
	TOTAL	PRIOR	22/23	23/24	24/25	25/26	26/27	FUTUR	E	PE	RW	CON
TransNet - BPNS	\$1,054	\$116	\$938									\$1,054
Local Funds	\$2,828	\$623	\$1,504		\$700							\$2,828
TDA	\$824	\$198	\$626									\$824
TDA - Bicycles	\$72	\$72										\$72
TOTAL	\$4,778	\$1,009	\$3,068		\$700							\$4,778

MPO ID: V18									ı	RTIP #:2	23-05
Project Title:	5/Voigt Drive	Improven	nents					EA	NO: 2T215		
Ir	etween La Jo terstate 5, c oigt Drive be	onstruction	n of the re	alignment	of both Ca		0 /	(20	P REF: CC1 19) NDAG ID: 12	,)
Change Reason: In	crease fundi	ng, Revise	e funding l	oetween fis	scal years						
RT:5 Capacit	y Status:Cl	Exemp	ot Categor	y:Non-Exe	mpt						
Est Total Cost: \$43,38	0	0	pen to Tra	affic: Dec 2	021						
	TOTAL	PRIOR	22/23	23/24	24/25	25/26	26/27	FUTURE	PE	RW	CON
TransNet - MC	\$26,370	\$22,465	\$994	\$2,906	\$5				\$7,496		\$18,874
SB1 - LPP Formula	\$16,130	\$16,130									\$16,130
Local Funds	\$880	\$880							\$880		
TOTAL	\$43,380	\$39,475	\$994	\$2,906	\$5				\$8,376		\$35,004

* Local funds on related Major Capital projects not programmed

PROJECT LAST AMEND	DED 23-00	0									
	TOTAL	PRIOR	22/23	23/24	24/25	25/26	26/27	FUTURE	PE	RW	CON
TransNet - MC	\$25,801	\$23,679	\$1,467	\$656					\$6,489		\$19,312
SB1 - LPP Formula	\$16,130	\$16,130									\$16,130
Local Funds	\$880	\$880							\$880		
TOTAL	\$42,811	\$40,689	\$1,467	\$656					\$7,369		\$35,442

V	ar	io	us	Ag	en	ci	es

MPO ID: V20									I	RTIP #:2	3-05
Project Title: G	rouped Proj	ects for E	ngineering	- Complet	e Corrido	r Studies			NDAG ID: 16	,	
T e n	Projects are of able 3 cated nvironmenta on-capacity Phase.	ories - Er Il effects c	ngineering for	to assess osed action	social, econ n or altern	onomic, and atives to t	nd hat action	160 , 160	00101, 1600° 00503, 16008 01501, 16052 06701, 16078 12501, 16858	504, 160 201, 160 301, 160	0801, 5601,
Change Reason: R	educe fundi	ng									
Capacity	y Status:NCI	Exem	pt Categor	y:Other -	Engineeri	ng studies	3				
Est Total Cost: \$34,24	9										
	TOTAL	PRIOR	22/23	23/24	24/25	25/26	26/27	FUTURE	PE	RW	CON
TransNet - MC	\$8,076	\$5,553	\$2,008	\$265	\$150	\$50	\$50				\$8,076
RSTP	\$25,775	\$16,406	\$6,269			\$2,000	\$1,100				\$25,775
TDA	\$98	\$82	\$16								\$98
Toll - Managed Lanes	\$300		\$300								\$300
TOTAL	\$34,249	\$22,041	\$8,593	\$265	\$150	\$2,050	\$1,150				\$34,249
PROJECT LAST AME	NDED 23-02	2									
	TOTAL	PRIOR	22/23	23/24	24/25	25/26	26/27	FUTURE	PE	RW	CON
TransNet - MC	\$7,079	\$6,428	\$650	\$1							\$7,079
RSTP	\$35,790	\$16,236	\$4,012	\$5,042	\$2,250	\$5,750	\$2,500				\$35,790
TDA	\$98	\$82	\$16								\$98
Toll - Managed Lanes	\$300		\$300								\$300
TOTAL	\$43,267	\$22,746	\$4,978	\$5,043	\$2,250	\$5,750	\$2,500				\$43,267

RTIP Fund Types

ederal Funding	
BIP/CBI	Border Infrastructure Program/Corridors and Borders Infrastructure Program
CMAQ	Congestion Mitigation and Air Quality
CPF	Community Project Funding
CRP	Carbon Reduction Program
DEMO - TEA 21	High Priority Demonstration Program under TEA-21
DEMO-Sec 115	High Priority Demonstration Program under FY 2004 Appropriations
DEMO-Sec 117/STP	Surface Transportation Program under FHWA Administrative Program (congressionally directed appropriations)
EARREPU	Earmark Repurposing
INFRA/FASTLANE	Infrastructure for Rebuilding America (INFRA) Grant
FRA-PRIIA	Federal Railroad Administration Passenger Rail Investment and Improvement Act of 2008
FTA Section 5307	Federal Transit Administration Urbanized Area Formula Program
FTA Section 5309 (Bus)	Federal Transit Administration Discretionary Program
FTA Section 5309 (FG)	Federal Transit Administration Fixed Guideway Modernization Formula Program
FTA Section 5309 (NS)	Federal Transit Administration Discretionary - New Starts Program
FTA Section 5310	Federal Transit Administration Elderly & Disabled Program
FTA Section 5311	Federal Transit Administration Rural Program
FTA Section 5337	Federal Transit Administration State of Good Repair Grant Program
FTA Section 5339	Federal Transit Administration Bus and Bus Facilities Formula Grant Program
HBP	Highway Bridge Program under SAFETEA-LU
HPP	High Priority Program under SAFETEA-LU
HSIP	Highway Safety Improvement Program
ITS	Intelligent Transportation System
CRRSAA	Other Fed - Coronavirus Response and Relief Supplemental Appropriations Act
NHS	National Highway System (administered by Caltrans)
RSTP	Regional Surface Transportation Program
RTP	Recreational Trails Program
TCSP	Transportation, Community & System Preservation
TE	Transportation Enhancement Program
TIFIA	Transportation Infrastructure Finance and Innovation Act (Federal Loan Program)
TIGER	Transportation Investment Generating Economic Recovery (Federal Stimulus)
TSGP	Transit Security Grant Program (Federal Discretionary)
CMAQ/RSTP Conversion	Reimbursement of advanced federal funds which have been advanced with local funds in earlier years
tate Funding	
ATP	Active Transportation Program (Statewide and Regional)
CMIA	Corridor Mobility Improvement Account (State Prop. 1B)
Coastal Conservancy	California Coastal Conservancy Fund

PTA	Public Transportation Account
PTMISEA	Public Transportation Modernization, Improvement, and Service Enhancement Account (State Prop 1B)
SB1 - TCEP	Senate Bill 1 - Trade Corridor Enhancement Program
SB1 - LPP Formula	Senate Bill 1 - Local Parternship Formula Program
SB1 - SGR	Senate Bill 1 - State Transit Assitance State of Good Repair
SB1 - TIRCP	Senate Bill 1 - Transit and Intercity Rail Program
SB1 - SRA Commuter	Senate Bill 1 - State Rail Assistance Commuter Rail
STA	State Transit Assistance
STIP-IIP	State Transportation Improvement Program - Interregional Program
STIP-RIP	State Transportation Improvement Program - Regional Improvement Program
TCIF	Trade Corridor Improvement Fund (State Prop. 1B)
TIRCP	Transit and Intercity Rail Capital Program
TCRP	Traffic Congestion Relief Program
TSGP	Transit Security Grant Program (State Prop. 1B)
Local Funding	
Local Funds AC	Local Funds - Advanced Construction; mechanism to advance local funds to be reimbursed at a later fiscal year with federal/state funds
RTCIP	Regional Transportation Congestion Improvement Program
TDA	Transportation Development Act
TransNet-Border	Prop. A Extension Local Transportation Sales Tax - Border
TransNet-BPNS	Prop. A Extension Local Transportation Sales Tax - Bicycle, Pedestrian and Neighborhood Safety Program
TransNet-CP	Prop. A Local Transportation Sales Tax - Commercial Paper
TransNet-H	Prop. A Local Transportation Sales Tax - Highway
TransNet-L	Prop. A Local Transportation Sales Tax - Local Streets & Roads
TransNet-L (Cash)	TransNet - L funds which agencies have received payment, but have not spent
TransNet-LSI	Prop. A Extension Local Transportation Sales Tax - Local System Improvements
TransNet-LSI Carry Over	TransNet - LSI funds previously programmed but not requested/paid in year of allocation
TransNet-LSI (Cash)	TransNet - LSI funds which agencies have received payment, but have not spent
TransNet-MC	Prop. A Extension Local Transportation Sales Tax - Major Corridors
TransNet-MC AC	TransNet - Major Corridors - Advanced Construction; mechanism to advance TransNet funds to be reimbursed at a later fiscal year with federal/state funds
TransNet-REMP	Prop. A Extension Local Transportation Sales Tax - Regional Environmental Mitigation Program
TransNet-SGIP	Prop. A Extension Local Transportation Sales Tax - Regional Smart Growth Incentive Program
TransNet-SS	Prop. A Extension Local Transportation Sales Tax - Senior Services
TransNet-TSI	Prop. A Extension Local Transportation Sales Tax- Transit System Improvements

Indicates change from prior amendment

San Diego Association of Governments (SANDAG) 2023 Regional Transportation Improvement Program (in \$000s) - Amendment No. 5

		Prior Years	2022/	2023	2023/2	024	2024,	/2025	2025/:	2026	2026/2	2027	TOTA	\L
			Prior	Current	Prior	Current	Prior	Current	Prior	Current	Prior	Current	Prior	Current
	Sales Tax	\$4,321,918	\$565,568	\$578,174	\$367,072	\$406,007	\$277,609	\$276,518	\$212,656	\$222,549	\$237,821	\$245,868	\$5,995,480	\$6,051,034
	County	\$4,321,918	\$565,568	\$578,174	\$367,072	\$406,007	\$277,609	\$276,518	\$212,656	\$222,549	\$237,821	\$245,868	\$5,995,480	\$6,051,034
	Other Local Funds	\$811,400	\$566,939	\$356,129	\$181,422	\$188,953	\$103,193	\$172,857	\$33,533	\$35,493	\$39,740	\$58,047	\$1,737,146	\$1,622,880
OCAL	City General Funds	\$778,726	\$361,636	\$345,756	\$176,422	\$183,953	\$83,255	\$97,919	\$33,533	\$35,493	\$39,740	\$58,047	\$1,474,307	\$1,499,895
ĕ	Street Taxes and Developer Fees	\$32,674	\$205,303	\$10,373	\$5,000	\$5,000	\$19,938	\$74,938					\$262,839	\$122,985
	RSTP Exchange funds			-										
	Other	\$1,034,641	\$150,076	\$164,309	\$104,327	\$108,151	\$104,964	\$105,009	\$105,378	\$105,380	\$108,805	\$108,805	\$1,620,665	\$1,626,296
	Local Total	\$6,167,960	\$1,282,583	\$1,098,612	\$652,821	\$703,112	\$485,766	\$554,384	\$351,567	\$363,423	\$386,367	\$412,720	\$9,353,290	\$9,300,210
	State Highway Operations and Protection Program	\$126,604	\$341,835	\$341,835	\$105,305	\$105,305	\$113,133	\$113,133	\$86,420	\$86,420			\$773,297	\$773,297
	SHOPP (Including Augmentation)	\$126,604	\$341,835	\$341.835	\$105.305	\$105,305	\$113.133	\$113.133	\$86,420	\$86,420			\$773,297	\$773,297
	SHOPP Prior	. ,		, ,				. ,	, ,				*****	*****
	State Transportation Improvement Program	\$712,311	\$86.910	\$58.047	\$20.010	\$20,010	\$1,193	\$1,193	\$1,183	\$1,183	\$82,082	\$82,082	\$903,689	\$874,826
	STIP (Including Augmentation)	\$670,562	\$58,047	\$58,047	\$20,010	\$20,010	\$1,193	\$1.193	\$1,183	\$1,183	\$82,082	\$82,082	\$833,077	\$833,077
	STIP Prior	\$41,749	\$28,863	+,	4,	77	+ 1,1-2	7.1	Ţ.,	+1,122	T,	7,	\$70,612	\$41,749
	Proposition 1 A	\$41,843	Ψ20,000										\$41,843	\$41,843
ш	Proposition 1 B	\$653,252									\$2,214	\$2.214	\$590,033	\$655,466
STATE	Active Transportation Program	\$45,287	\$43,430	\$43,430	\$6,628	\$20,021	\$12,486	\$13.882			\$24,645	\$24,645	\$120,091	\$147,265
S	Highway Maintenance (HM)			. ,	1 1								*	•
	Highway Bridge Program (HBP)	\$131,987	\$38.675	\$38,921	\$44.988	\$14,904	\$14.361	\$19,354	\$15.290	\$30,199	\$161,484	\$167.650	\$406,784	\$403,015
	Road Repair and Accountability Act of 2017 (SB1)	\$521,721	\$132,064	\$128,015	\$30,950	\$189,450	\$39,573	\$37,967	\$14,281	\$27,054	\$13,129	\$13,129	\$754,838	\$917,337
	Traffic Congestion Relief Program (TCRP)	\$95,298	+ :, :	+,	+,	4.22,.22	+,-·-	4,	Ţ::, <u>=</u> =:	+=-,-=-	4 1-,1	+1-,1	\$95,298	\$95,298
	State Transit Assistance (e.g., population/revenue based, Prop		¢71.77.6	¢73.07.6	¢50.707	* (0 00 (¢70.10F	¢70165	¢170.000	¢170.000	¢70.16F	¢70.100		
	42)	\$225,279	\$31,746	\$31,746	\$52,484	\$40,984	\$39,167	\$39,167	\$132,667	\$132,667	\$39,167	\$39,167	\$520,511	\$509,011
	Other	\$136,582	\$8,213	\$264,213	\$22,369	\$22,369	\$16,925	\$16,925	\$22,094	\$22,094	\$9,467	\$9,467	\$215,650	\$471,650
	State Total	\$2,690,163	\$682,872	\$906,207	\$282,734	\$413,043	\$236,838	\$241,622	\$271,936	\$299,618	\$332,188	\$338,354	\$4,422,033	\$4,889,007
	5307 - Urbanized Area Formula Program	\$930,663	\$99,194	\$99,194	\$94,746	\$94,746	\$96,726	\$96,726	\$98,748	\$98,748	\$100,811	\$100,811	\$1,415,757	\$1,420,887
—	5309a - Fixed Guideway Modernization	\$97,086											\$97,086	\$97,086
FEDERAL TRANSIT	5309b - New and Small Starts (Capital Investment Grants)	\$824,980	\$100,000	\$100,000	\$100,000	\$100,000	\$41,396	\$41,396					\$1,066,376	\$1,066,376
₹	5309c - Bus and Bus Related Grants	\$57,734											\$57,734	\$57,734
Ë	5310 - Mobility of Seniors and Individuals with Disabilities	\$13,820	\$105	\$105	\$4,316	\$3,920	\$854	\$1,250					\$18,510	\$19,095
ਡੂ	5311 - Nonurbanized Area Formula Program	\$12,690	\$488	\$488	\$904	\$904	\$1,112	\$1,112	\$1,112	\$1,112	\$1,112	\$1,112	\$17,418	\$17,418
描	5337 - State of Good Repair	\$398,012	\$62,944	\$62,944	\$62,946	\$62,946	\$63,965	\$63,965	\$65,000	\$65,000	\$66,052	\$66,052	\$718,919	\$718,919
岸	5339 - Bus and Bus Facilites Program	\$49,334	\$10,967	\$11,690	\$6,175	\$6,175	\$6,240	\$6,240	\$6,305	\$6,305	\$6,371	\$6,371	\$85,392	\$86,116
ш.	Other	\$100,306	\$9,243	\$8,483	\$10,000	\$17,000							\$119,549	\$125,789
	Federal Transit Total	\$2,484,623	\$282,941	\$282,905	\$279,088	\$285,692	\$210,294	\$210,689	\$171,165	\$171,165	\$174,346	\$174,346	\$3,596,741	\$3,609,420
	Congestion Mitigation and Air Quality (CMAQ)	\$463,728	\$44,843	\$44,843	\$40,153	\$40,153	\$40,140	\$36,140	\$40,128	\$40,128	\$40,128	\$40,128	\$669,119	\$665,119
	Coordinated Border Infrastructure (SAFETEA-LU Sec.1303)	\$312,606			\$5,000	\$5,000							\$313,206	\$317,606
~	GARVEE Bonds (Includes Debt Service Payments)													
	Highway Infrastructure Program (HIP)	\$38,730		\$19,716									\$38,730	\$58, 446
₹	High Priority Projects (HPP) and Demo	\$88,662	\$1,080	\$1,080									\$80,746	\$89,742
皇	Highway Safety Improvement Program (HSIP)	\$2,475	\$4,043	\$5,471	\$2,005	\$2,757	\$3,381	\$3,381	\$7,783	\$7,783			\$19,687	\$21,868
FEDERAL HIGHWAY	National Significant Freight & Highway Projects	\$49,278			\$150,000	\$150,000							\$199,278	\$199,278
_ ₹	(FASTLANE/INFRA)				\$150,000	\$150,000								
	Public Lands Highway	\$8,152	\$816	\$816									\$8,968	\$8,968
- W	Recreational Trails					\$849								\$849
	Surface Transportation Program (Regional)	\$536,540	\$49,325	\$49,325	\$44,939	\$44,939	\$44,926	\$44,926	\$44,913	\$44,913	\$44,913	\$44,913	\$768,385	\$765,555
	Other	\$174,660	\$18,336	\$58,990		\$15,544							\$192,655	\$249,194
	Federal Highway Total	\$1,674,831	\$118,442	\$180,240	\$242,097	\$259,242	\$88,448	\$84,448	\$92,823	\$92,823	\$85,041	\$85,041	\$2,290,775	\$2,376,625
	Passenger Rail Investment and Improvement Act of 2008	\$37,440				\$35,343							\$37,060	\$72,783
₽₽	(PRIIA)													
<u> </u>	Other													
	Federal Railroad Administration Total	\$37,440				\$35,343							\$37,060	\$72,783
	Federal Total	\$4,196,894	\$401,383	\$463,145	\$521,184	\$580,277	\$298,742	\$295,137	\$263,988	\$263,988	\$259,387	\$259,387	\$5,924,576	\$6,058,828
ш														
INNOVATIVE														
NOVATIV	TIFIA (Transportation Infrastructure Finance and Innovation Act)	\$537,484						\$243,000					\$537,484	\$780,484
ÓΣ														
ŽΨ	Innovative Financing Total							\$243,000					\$537,484	\$780,484
	Innovative Financing Total JES TOTAL	¢17 F02 F01	\$2.766.070	¢2.467.067	¢1.450740	¢1 600 (71	\$1,021,346	\$243,000	¢007.703	¢027.020	¢077.073	¢1,010,761		\$780,484
KEVEIN	JES TOTAL	\$15,59Z,5UI	⊅∠, 300,838	\$2,467,963	\$1,456,740	\$1,696,431	⊅1,∪∠1,54 6	\$1,554,145	ФОО7,49 1	\$927,029	\$9/7,94I	\$1,010,461	\$20,237,383	\$21,028,550

	Prior Ye	ars	2022/:		2023/2			/2025		/2026	2026		TOTA	
			Prior	Current	Prior	Current	Prior	Current	Prior	Current	Prior	Current	Prior	Curren
Sales Tax		,321,918	\$565,568	\$578,174	\$367,072	\$406,007	\$277,609	\$276,518	\$212,656		\$237,821		\$5,995,480	\$6,051,
County		,321,918	\$565,568	\$578,174	\$367,072	\$406,007	\$277,609	\$276,518	\$212,656	\$222,549	\$237,821	\$245,868	\$5,995,480	\$6,051,
Other Local Funds	\$8	311,400	\$566,939	\$356,129	\$181,422	\$188,953	\$103,193	\$172,857	\$33,533	\$35,493	\$39,740	\$58,047	\$1,737,146	\$1,622,
City General Funds Street Taxes and Developer Fees	\$7	778,726	\$361,636	\$345,756	\$176,422	\$183,953	\$83,255	\$97,919	\$33,533	\$35,493	\$39,740	\$58,047	\$1,474,307	\$1,499
Street Taxes and Developer Fees	\$	32,674	\$205,303	\$10,373	\$5,000	\$5,000	\$19,938	\$74,938					\$262,839	\$122,
RSTP Exchange funds														
Other	\$1,0	34,641	\$150,076	\$164,309	\$104,327	\$108,151	\$104,964	\$105,009	\$105,378	\$105,380	\$108,805	\$108,805	\$1,620,665	\$1,626
Local Total	\$6.1	67,960	\$1,282,583	\$1,098,612	\$652,821	\$703,112	\$485,766	\$554,384	\$351,567	\$363,423	\$386,367	\$412,720	\$9,353,290	\$9,300
State Highway Operations and Protection		26,604	\$341.835	\$341.835	\$105,305	\$105.305	\$113 133	\$113.133		\$86,420			\$773,297	\$773
SHOPP (Including Augmentation)	ů .	26,604	\$341,835	\$341,835	\$105,305	\$105,305	\$113,133	\$113,133	\$86,420	\$86,420			\$773,297	\$773
SHOPP Prior	4.	20,00	φο 11,000	φο 11,000	Ψ100,000	φ100,000	Ψ110,100	Ψ110,100	400, 120	ψου, 120			Ψ,,ο,Σο,	Ψ,,,
State Transportation Improvement Progra	m :	\$712.311	\$86,910	\$58,047	\$20,010	\$20.010	\$1,193	\$1,193	\$1 183	\$1,183	\$82,082	\$82,082	\$903,689	\$874
STIP (Including Augmentation)		570,562	\$58,047	\$58,047	\$20,010	\$20,010	\$1,193	\$1,193	\$1,183	\$1,183	\$82,082	\$82,082	\$833,077	\$833
STIP (including Augmentation)	-	\$41,749	\$28,863	\$30,047	\$20,010	\$20,010	\$1,155	Φ1,123	\$1,100	\$1,100	\$02,002	\$02,002		\$4
			\$28,863										\$70,612	
Proposition 1 A		\$41,843									¢2.23.7	¢2.21./	\$41,843	\$4
Proposition 1 B Active Transportation Program		653,252	A (7 (70	A (7 (70	¢c.coo	¢20.001	#10 / OC	¢17.000			\$2,214	\$2,214	\$590,033	\$65!
Active Transportation Program	4	45,287	\$43,430	\$43,430	\$6,628	\$20,021	\$12,486	\$13,882			\$24,645	\$24,645	\$120,091	\$14
nigriway Mairiteriarice (nivi)										4				
Highway Bridge Program (HBP)		131,987	\$38,675	\$38,921	\$44,988	\$14,904	\$14,361	\$19,354	\$15,290	\$30,199	\$161,484	\$167,650	\$406,784	\$40
Road Repair and Accountability Act of 2017		5521,721	\$132,064	\$128,015	\$30,950	\$189,450	\$39,573	\$37,967	\$14,281	\$27,054	\$13,129	\$13,129	\$754,838	\$91
Traffic Congestion Relief Program (TCRP)		95,298											\$95,298	\$9
State Transit Assistance (e.g., population/rev	enue based, Prop \$2	225,279	\$31,746	\$31.746	\$52,484	\$40.984	\$39,167	\$39.167	\$132.667	\$132,667	\$39,167	\$39.167	\$520,511	\$50
42)				****	****	400.000		*****				40.40		
Other		136,582	\$8,213	\$264,213	\$22,369	\$22,369	\$16,925	\$16,925	\$22,094	\$22,094	\$9,467	\$9,467	\$215,650	\$47
State Total		590,163	\$682,872	\$906,207	\$282,734	\$413,043	\$236,838	\$241,622	\$271,936		\$332,188		\$4,422,033	\$4,88
5307 - Urbanized Area Formula Program	-	930,663	\$99,194	\$99,194	\$94,746	\$94,746	\$96,726	\$96,726	\$98,748	\$98,748	\$100,811	\$100,811	\$1,415,757	\$1,42
5309a - Fixed Guideway Modernization		97,086											\$97,086	\$9'
5309b - New and Small Starts (Capital Inves		24,980	\$100,000	\$100,000	\$100,000	\$100,000	\$41,396	\$41,396					\$1,066,376	\$1,06
5309c - Bus and Bus Related Grants	9	57,734											\$57,734	\$5
5310 - Mobility of Seniors and Individuals wit	h Disabilities	\$13,820	\$105	\$105	\$4,316	\$3,920	\$854	\$1,250					\$18,510	\$1
5311 - Nonurbanized Area Formula Program		\$12,690	\$488	\$488	\$904	\$904	\$1,112	\$1,112	\$1,112	\$1,112	\$1,112	\$1,112	\$17,418	\$1
5309b - New and Small Starts (Capital Inves 5309c - Bus and Bus Related Grants 5310 - Mobility of Seniors and Individuals wit 5311 - Nonurbanized Area Formula Program 5337 - State of Good Repair 5339 - Bus and Bus Facilites Program	\$	398,012	\$62,944	\$62,944	\$62,946	\$62,946	\$63,965	\$63,965	\$65,000	\$65,000	\$66,052	\$66,052	\$718,919	\$71
5339 - Bus and Bus Facilites Program	\$	49,334	\$10,967	\$11,690	\$6,175	\$6,175	\$6,240	\$6,240	\$6,305	\$6,305	\$6,371	\$6,371	\$85,392	\$
Other	\$1	00,306	\$9,243	\$8,483	\$10,000	\$17,000							\$119,549	\$12
Federal Transit Total	\$2,4	84,623	\$282,941	\$282,905	\$279,088	\$285,692	\$210,294	\$210,689	\$171,165	\$171,165	\$174,346	\$174,346	\$3,596,741	\$3,60
Congestion Mitigation and Air Quality (CMA	AQ) \$2	63,728	\$44,843	\$44,843	\$40,153	\$40,153	\$40,140	\$36,140	\$40,128	\$40,128	\$40,128	\$40,128	\$669,119	\$6
Coordinated Border Infrastructure (SAFETE		312,606			\$5,000	\$5,000							\$313,206	\$31
GARVEE Bonds (Includes Debt Service Payr					. ,	. ,							, ,	
Highway Infrastructure Program (HIP)		38,730		\$19,716									\$38.730	\$5
High Priority Projects (HPP) and Demo		88,662	\$1,080	\$1,080									\$80,746	\$8
Highway Safety Improvement Program (HS		\$2,475	\$4,043	\$5,471	\$2,005	\$2,757	\$3,381	\$3,381	\$7,783	\$7,783			\$19,687	\$2
National Significant Freight & Highway Proj	octs		ψ-1,0-13	ΨΟ, 471	. ,		ψυ,υυ ι	Ψ0,001	\$7,700	\$7,700				
(FASTLANE/INFRA)	9	49,278			\$150,000	\$150,000							\$199,278	\$19
Public Lands Highway		\$8,152	\$816	\$816									\$8,968	\$
		φ0,132	\$010	\$010		\$849							\$0,508	1
Recreational Trails Surface Transportation Program (Regional)	, c	36.540	\$49.325	\$49.325	\$44.939	\$44.939	\$44.926	\$44,926	\$44.913	\$44.913	\$44.913	\$44.913	\$768,385	\$7
Other	-	74,660	\$18,336	\$58,990	\$44,939		\$44,926	\$44,920	\$44,513	\$44,913	\$44,913	\$44,513		
		74,660 574,831	\$18,336	\$180,240	\$242,097	\$15,544 \$259,242	\$88,448	\$84.448	\$92.823	\$92,823	\$85.041	\$85.041	\$192,655 \$2,290,775	\$2,3'
Federal Highway Total		0/4,031	\$110, 44 2	\$180,240	\$242,097	\$259,242	\$00,440	304,440	\$9Z,6Z3	\$92,623	\$65,041	\$65,041	\$2,290,775	42,3
Passenger Rail Investment and Improvement	\$ STIL ACT 01 2000	37,440				\$35,343							\$37,060	\$7
(PRIIA)														
Other														
Federal Railroad Administration Total	\$	37,440				\$35,343							\$37,060	\$7
Federal Total	\$4.1	96,894	\$401,383	\$463,145	\$521,184	\$580,277	\$298,742	\$295,137	\$263,988	\$263,988	\$259,387	\$259,387	\$5,924,576	\$6,05
	Ψ 1,1		Ţ . J . J . J	4 100,110	, J.	7555,277	, , , , , , , , ,	7.55,57	-,255,550	,200,500	, , <u>, , , , , , , , , , , , , , , , , </u>	7200,007	JOJUL 1,07 0	
TIFIA (Transportation Infrastructure Finance	and Innovation Act) \$5	37,484						\$243,000					\$537,484	\$78
TIFIA (Transportation Infrastructure Finance														
Innovative Financing Total								\$243,000					\$537,484	\$78
NUES TOTAL				\$2,467,963	\$1,456,740	\$1,696,431	\$1,021,346	\$1,334,143		\$927,029		\$1,010,461	\$20,237,383	\$21,0

2023 Regional Transportation Improvement Program (in \$000s) - Amendment No. 5



	Friendling Course	Prior Years	2022/	2023	2023/	2024	2024	/2025	2025/2	2026	2026/2	2027	TOT	`AL
	Funding Source		Prior	Current	Prior	Current	Prior	Current	Prior	Current	Prior	Current	Prior	Current
	Sales Tax	\$4,321,918	\$540,516	\$552,330	\$334,469	\$372,844	\$277,036	\$274,341	\$147,466	\$157,357	\$146,874	\$155,289	\$5,781,115	\$5,834,080
	TransNet	\$4,321,918	\$540,516	\$552,330	\$334,469	\$372,844	\$277,036	\$274,341	\$147,466	\$157,357	\$146,874	\$155,289	\$5,781,115	\$5,834,080
CAL	Other Local Funds	\$811,400	\$566,939	\$356,129	\$181,422	\$188,953	\$103,193	\$172,857	\$33,533	\$35,493	\$39,740	\$58,047	\$1,737,146	\$1,622,880
Ŏ	City General Funds	\$778,726	\$361,636	\$345,756	\$176,422	\$183,953	\$83,255	\$97,919	\$33,533	\$35,493	\$39,740	\$58,047	\$1,474,307	\$1,499,895
2	Street Taxes and Developer Fees Other	\$32,674 \$1,034,641	\$205,303 \$150.076	\$10,373 \$164,309	\$5,000 \$104,327	\$5,000 \$108.151	\$19,938 \$104.964	\$74,938 \$105,009	\$105.378	\$105.380	\$108.805	\$108.805	\$262,839 \$1,620,665	\$122,985 \$1,626,296
						+		+		T				
	Local Total	\$6,167,960	\$1,257,531	\$1,072,768	\$620,218	\$669,948	\$485,192	\$552,207	\$286,378	\$298,230	\$295,420	\$322,142	\$9,138,926	\$9,083,255
	State Highway Operations and Protection Program	\$126,604	\$341.835	\$341.835	\$105,305	\$105,305	\$113,133	\$113,133	\$86,420	\$86,420			\$773,297	\$773,297
				7-11/1-1-1										
	SHOPP (Including Augmentation)	\$126,604	\$341,835	\$341,835	\$105,305	\$105,305	\$113,133	\$113,133	\$86,420	\$86,420			\$773,297	\$773,297
	State Transportation Improvement Program	\$712,311	\$86,910	\$58,047	\$20,010	\$20,010	\$1,193	\$1,193	\$1,183	\$1,183	\$82,082	\$82,082	\$903,689	\$874,826
	STIP (Including Augmentation)	\$670,562	\$58,047	\$58,047	\$20,010	\$20,010	\$1,193	\$1,193	\$1,183	\$1,183	\$82,082	\$82,082	\$833,077	\$833,077
	STIP Prior	\$41,749	\$28,863										\$70,612	\$41,749
	Proposition 1 A	\$41,843											\$41,843	\$41,843
	Proposition 1 B	\$653,252									\$2,214	\$2,214	\$590,033	\$655,466
STATE	Active Transportation Program	\$45,287	\$43,430	\$43,430	\$6,628	\$20,021	\$12,486	\$13,882			\$24,645	\$24,645	\$120,091	\$147,265
) Ls	Highway Maintenance (HM)													
٠,	Highway Bridge Program (HBP)	\$131,987	\$38,675	\$38,921	\$44,988	\$14,904	\$14,361	\$19,354	\$15,290	\$30,199	\$161,484	\$167,650	\$406,784	\$403,015
	Road Repair and Accountability Act of 2017 (SB1)	\$521,721	\$132,064	\$128,015	\$30,950	\$189,450	\$39,573	\$37,967	\$14,281	\$27,054	\$13,129	\$13,129	\$754,838	\$917,337
	Traffic Congestion Relief Program (TCRP)	\$95,298											\$95,298	\$95,298
	State Transit Assistance (STA)(e.g., population/revenue based,	\$225,279	\$31,746	\$31,746	\$52,484	\$40,984	\$39,167	\$39,167	\$132,667	\$132,667	\$39,167	\$39,167	\$520,511	\$509,011
	Prop 42)	ΨΖΖΟ,Ζ/ Ͻ	ψ51,740	\$51,740	\$52,404	Ψ-0,50+	Ψ00,107	Ψ33,107	\$132,007	Ψ132,007	Ψ0,107	\$55,107	Ψ320,311	\$303,011
	State Emergency Repair Program													
	Other	\$136,582	\$8,213	\$264,213	\$22,369	\$22,369	\$16,925	\$16,925	\$22,094	\$22,094	\$9,467	\$9,467	\$215,650	\$471,650
	State Total	\$2,690,163	\$682,872	\$906,207	\$282,734	\$413,043	\$236,838	\$241,622	\$271,936	\$299,618	\$332,188	\$338,354	\$4,422,033	\$4,889,007
	5307 - Urbanized Area Formula Program	\$930,663	\$99,194	\$99,000	\$94,610	\$94,610	\$96,451	\$96,451	\$91,832	\$91,832	\$93,752	\$93,752	\$1,401,371	\$1,406,309
E	5309a - Fixed Guideway Modernization	\$97,086											\$97,086	\$97,086
S	5309b - New and Small Starts (Capital Investment Grants)	\$824,980	\$100,000	\$100,000	\$100,000	\$100,000	\$41,396	\$41,396					\$1,066,376	\$1,066,376
₹	5309c - Bus and Bus Related Grants	\$57,734											\$57,734	\$57,734
FEDERAL TRANSIT	5310 - Elderly & Persons with Disabilities Formula Program	\$13,820	\$105	\$105	\$4,316	\$3,920	\$854	\$1,250					\$18,510	\$19,095
₹	5311 - Nonurbanized Area Formula Program	\$12,690	\$488	\$488	\$904	\$904	\$1,112	\$1,112	\$1,112	\$1,112	\$1,112	\$1,112	\$17,418	\$17,418
Ä	5337 - State of Good Repair	\$398,012	\$62,944	\$61,944	\$62,946	\$62,946	\$63,965	\$63,965	\$65,000	\$65,000	\$65,670	\$65,670	\$718,537	\$717,537
品	5339 - Bus and Bus Facilites Program	\$49,334	\$10,967	\$11,690	\$6,175	\$6,175	\$6,240	\$6,240	\$6,305	\$6,305	\$6,371	\$6,371	\$85,392	\$86,116
	Other	\$100,306	\$9,243	\$8,483	\$10,000	\$17,000							\$119,549	\$125,789
	Federal Transit Total	\$2,484,623	\$282,941	\$281,711	\$278,952	\$285,556	\$210,019	\$210,415	\$164,249	\$164,249	\$166,904	\$166,904	\$3,581,974	\$3,593,459
	Congestion Mitigation and Air Quality (CMAQ)	\$463,728	\$39,783	\$44,843	\$24,656	\$35,584	\$24,744	\$15,000	\$23,521	\$38,611	\$7,000	\$10,000	\$583,432	\$607,765
	Coordinated Border Infrastructure (SAFETEA-LU Sec.1303)	\$312,606			\$5,000	\$5,000							\$313,206	\$317,606
>	GARVEE Bonds (Includes Debt Service Payments)													
\ \	Highway Infrastructure Program (HIP)	\$38,730		\$19,716									\$38,730	\$58,446
主	High Priority Projects (HPP) and Demo	\$88,662	\$1,080	\$1,080									\$80,746	\$89,742
₽	Highway Safety Improvement Program (HSIP)	\$2,475	\$4,043	\$5,471	\$2,005	\$2,757	\$3,381	\$3,381	\$7,783	\$7,783			\$19,687	\$21,868
FEDERAL HIGHWAY	Public Lands Highway	\$8,152	\$816	\$816									\$8,968	\$8,968
- ₹	National Significant Freight & Highway Projects	\$49,278			\$150,000	\$150,000							\$199,278	\$199,278
	(FASTLANE/INFRA)	\$45,Z/8			\$130,000	\$130,000							۵۱۶۶,۷/8	\$155,278
H	Recreational Trails					\$849								\$849
	Surface Transportation Program (Regional)	\$536,540	\$48,940	\$49,229	\$44,454	\$44,903	\$44,896	\$44,912	\$44,178	\$44,829	\$47,450	\$46,031	\$769,288	\$766,443
	Other	\$174,660	\$18,336	\$58,990		\$15,544						\$5,600	\$192,655	\$254,794
	Federal Highway Total	\$1,674,831	\$112,998	\$180,144	\$226,116	\$254,637	\$73,021	\$63,293	\$75,482	\$91,223	\$54,450	\$61,631	\$2,205,990	\$2,325,759
	Passenger Rail Investment and Improvement Act of 2008	\$37.440				\$35.343							\$37.060	\$72,783
- 4	(PRIIA)	фJ7,44U				و43روو							\$37,080	Ψ/2,/63
HA A	Other													
	Federal Railroad Administration Total	\$37,440				\$35,343							\$37,060	\$72,783
	Federal Total	\$4,196,894	\$395,939	\$461,855	\$505,067	\$575,536	\$283,040	\$273,708	\$239,731	\$255,472	\$221,354	\$228,535	\$5,825,024	\$5,992,001
Ψ														
JOVATIVE INANCE	TIFIA (Transportation Infrastructure Finance and Innovation	\$537,484						\$243.000					\$537,484	¢700.404
IOVA	Act)	\$357,484						\$243,000					\$337,484	\$780,484
\	Innovative Financing Total	\$537,484						\$243,000					\$537,484	\$780,484
PROGR	AM TOTAL		\$2,336,342	\$2,440,830	\$1,408,019	\$1,658,528	\$1,005,071	\$1,310,537	\$798,045	\$853,320	\$848,963	\$889,032		\$20,744,748

San Diego Association of Governments (SANDAG)

2023 Regional Transportation Improvement Program (in \$000s) - Amendment No. 5



	Funding Course	2022	2/2023	2023	/2024	2024	/2025	2025	/2026	2026	5/2027	TOT	ΔL
	Funding Source	Prior	Current	Prior	Current	Prior	Current	Prior	Current	Prior	Current	Prior	Current
LOCAL	Local Total	\$25,052	\$25,844	\$32,604	\$33,163	\$574	\$2,177	\$65,189	\$65,192	\$90,946	\$90,578	\$214,365	\$216,954
STATE	State Highway Operations and Protection Program SHOPP (Including Augmentation) SHOPP Prior State Transportation Improvement Program STIP (Including Augmentation) STIP Prior Proposition 1 A Proposition 1 B Active Transportation Program Highway Maintenance (HM) Highway Bridge Program (HBP) Road Repair and Accountability Act of 2017 (SB1) Traffic Congestion Relief Program (TCRP) State Transit Assistance (STA)(e.g., population/revenue based, Prop												
FEDERAL TRANSIT	State Total 5307 - Urbanized Area Formula Program 5309a - Fixed Guideway Modernization 5309b - New and Small Starts (Capital Investment Grants) 5309c - Bus and Bus Related Grants 5310 - Elderly & Persons with Disabilities Formula Program 5311 - Nonurbanized Area Formula Program 5337 - State of Good Repair 5339 - Bus and Bus Facilites Program Other		\$194 \$1,000	\$136	\$136	\$275	\$275	\$6,915	\$6,915	\$7,060 \$382	\$7,060 \$382	\$14,385 \$382	\$14,579 \$1,382
FEDERAL HIGHWAY	Federal Transit Total Congestion Mitigation and Air Quality (CMAQ) Coordinated Border Infrastructure (SAFETEA-LU Sec.1303) GARVEE Bonds (Includes Debt Service Payments) Highway Infrastructure Program (HIP) High Priority Projects (HPP) and Demo Highway Safety Improvement Program (HSIP) National Significant Freight & Highway Projects (FASTLANE/INFR/Surface Transportation Program (Regional) Other	\$5,060 \$385	\$1,194 \$96	\$136 \$15,497 \$485	\$136 \$4,569 \$35	\$275 \$15,397 \$30	\$275 \$21,140 \$14	\$6,915 \$16,607 \$735	\$6,915 \$1,517 \$84	\$7,442 \$33,128	\$7,442 \$30,128 -\$1,118	\$14,767 \$85,687 -\$902	\$15,961 \$57,354 -\$888
FRA	Passenger Rail Investment and Improvement Act of 2008 (PRIIA) Other Federal Railroad Administration Total Federal Total	\$5,444 \$5,444	\$96 \$1,290	\$15,981 \$16,117	\$4,605 \$4,741	\$15,427 \$15,701	\$21,154 \$21,429	\$17,342 \$24,257	\$1,601 \$8,516	\$30,591 \$38,032	\$29,010 \$36,451	\$84,785 \$99,552	\$56,466 \$72,427
INNOVATIVE FINANCE	TIFIA (Transportation Infrastructure Finance and Innovation Act) Innovative Financing Total IUES - PROGRAM TOTAL	\$30,496	\$27,134	\$48,721	\$37,904	\$16,275	\$23,606	\$89,447	\$73,709	\$128,979	\$127,030	\$313,917	\$289,381

FY26/27 includes programming for future years and is included here for reference only

2023 RTIP - Amendment No. 5 Changes During Public Comment Period

Agency	Project ID	Project Title	INC/(DEC) (\$000)		LEGEND: ↑ Increase ↓ Reduce ↔ Revise + Add new	Change Description
Caltrans	CAL78C	I-805 HOV/Managed Lanes - South	\$235	↑ TransNet	- MC	
San Diego Association of Governments	SAN153	The Inland Rail Trail	\$915	↓ TransNet	- BPNS; + CRP	
Various Agencies	V07	Biological Mitigation Program	\$4,000	↑ Local Fun	ds; ↔ TransNet	- REMP between fiscal years

Federal Requirements Analysis for 2023 RTIP Amendment No. 5

Metropolitan Planning and Transportation Conformity

The U.S. Department of Transportation (U.S. DOT) Metropolitan Planning Regulations¹ and U.S. Environmental Protection Agency (U.S. EPA) Transportation Conformity Regulations² establish six criteria requirements which the RTIP must satisfy. The metropolitan planning regulations require that: (1) the RTIP be financially constrained and (2) make progress toward achieving federal performance targets. The transportation conformity regulations state that the RTIP must: (3) be consistent with San Diego Forward: The Regional Plan (Regional Plan); (4) meet regional emissions tests; (5) include timely implementation of transportation control measures (TCMs); and 6) include inter-agency consultation and public involvement.

The 2023 RTIP meets all six tests required under federal metropolitan planning and transportation conformity regulations. SANDAG made these findings for the 2023 RTIP under the required federal tests on September 23, 2022. On December 16, 2022, Federal Highways and the Federal Transit Administration found that the 2023 RTIP conforms with the provisions of 40 CFR Parts 51 and 93. Amendment No. 5 continues to meet all federal requirements.

Financial Constraint Test

Federal regulations 23 CFR Section 450.326(j) require the 2023 RTIP to be a revenue-constrained document with programmed projects based upon available or committed funding and/or reasonable estimates of future funding. Chapter 4 of the 2023 RTIP discusses in detail the financial capacity analysis of major program areas, including a discussion of available revenues.

Finding: The projects contained within the 2023 RTIP, including Amendment No. 5, are reasonable when considering available funding sources as demonstrated in Tables 4a through 4c, including a comparison from the prior approved version (changes are highlighted in yellow.)

Performance Management Test

Federal regulations 23 CFR Section 450.326(c) require the 2023 RTIP to be designed such that once implemented, it makes progress toward achieving the performance targets established under 450.306(d) and shall include, to the maximum extent practicable, a description of the anticipated effect of the RTIP toward achieving the performance targets identified in the transportation plan, linking investment priorities to those performance targets. Appendix H of the 2023 RTIP provides information on the projects which support safety and transit asset management performance management requirements.

Finding: The projects contained within the 2023 RTIP, including Amendment No. 5, make progress toward achieving the performance targets for all performance-based planning requirements established by the Board of Directors.

Consistency with San Diego Forward: The Regional Plan Test

Finding: The 2023 RTIP, through Amendment No. 5, is consistent with San Diego Forward: The 2021 Regional Transportation Plan (2021 Regional Plan) adopted on December 10, 2021 (policies, programs, and projects). All projects conform to the scope, cost, and schedule included in the 2021 Regional Plan.

Regional Emissions Tests

These findings are based on the regional emissions analyses' tests shown in Table 5-2 in Chapter 5 of the 2023 RTIP.

Finding: The regional emissions analyses for the 2023 RTIP through Amendment No. 5 are consistent with the emissions analyses for the 2023 Regional Plan.

Finding: The proposed amendment does not reflect a change in the design, concept, or scope of the projects or the conformity analysis years as modeled for the regional emissions analysis of the 2021 Regional Plan and the 2023 RTIP, as amended.

Finding: The 2023 RTIP, including Amendment No. 5, remains in conformance with the applicable State Implementation Plan³ (SIP).

Timely Implementation of TCM Test

Finding: The TCMs, established as Transportation Tactics in the 1982 SIP, have been fully implemented and Amendment No. 5 continues to fund the four TCMs, which include: (1) ridesharing; (2) transit improvements; (3) traffic flow improvements; and (4) bicycle facilities and programs.

Inter-Agency Consultation and Public Involvement Test

Finding: The 2023 RTIP complies with all federal and state requirements for public involvement by following the strategies described in Board Policy No. 025: Public Participation Plan Policy. Amendment No. 5 was posted for a 15-day public comment period from June 20, 2023, through July 10, 2023.

Finding: The SANDAG Conformity Working Group (CWG), including members from the San Diego County Air Pollution Control District, Caltrans, California Air Resources Board, SANDAG, U.S. DOT, and U.S. EPA, serve as a forum to meet the federal and state requirements for interagency consultation for the 2023 RTIP. All exempt projects in Amendment No. 5 were submitted to the CWG on June 22, 2023, for its review and members concurred with the exempt categorization.

¹ 23 Code of Federal Regulation (CFR) Part 450, subpart C

² 40 CFR part 93, subpart A

³ 2020 Plan for Attaining the National Ozone Standards Plan for San Diego County, which were found adequate for transportation conformity purposes by the U.S. Environmental Protection Agency effective October 2021



Reporting each CSTIP that meets the filter.

Entity Name J54570 - CAMPO BAND OF DIEGUENO MISSION INDIANS Program Class Code 6V1

Fiscal Year 2022 CSTIP Type FHWA Approved Date 18-AUG-22 Funding Amount 179,987 REPORT FILTERS:

= J-**-** Location

program class code = 6V1 CSTIP Type = TIP



1.1.	g 10-A00-22 Tullding Amount							
State (Location	06 - California J54570 - Campo Indian			Projects on th			d and subtotaled ervation within the	
PCAS	J54EQ570	Phase	FY 2022 (\$)	FY 2023 (\$)	FY 2024 (\$)	FY 2025 (\$)	FY 2026 (\$)	Total
Class	0	PE	0	0	0	0	0	0
Name	Campo Equipment Acquisition (RM)	CONS	0	0	0	0	0	0
County	073 - San Diego	CE	35,000	35,000	35,000	35,000	35,000	175,000
Project Type	RDMA INT	Z	0	0	0	0	0	0
Work Type	T1	Total	35,000	35,000	35,000	35,000	35,000	175,000
PCAS	J54RM570	Phase	FY 2022 (\$)	FY 2023 (\$)	FY 2024 (\$)	FY 2025 (\$)	FY 2026 (\$)	Total
Class	0	PE	0	0	0	0	0	0
Name	Campo Road Maintenance	CONS	0	0	0	0	0	0
County	073 - San Diego	CE	0	0	0	0	0	0
Project Type	RDMA INT	Z	90,946	90,946	90,946	90,946	90,946	454,730
Work Type	RM	Total	90,946	90,946	90,946	90,946	90,946	454,730
PCAS	J54TP570	Phase	FY 2022 (\$)	FY 2023 (\$)	FY 2024 (\$)	FY 2025 (\$)	FY 2026 (\$)	Total
Class	0	PE	0	0	0	0	0	0
Name	O Campo TTP Mgmt & Planning	CONS	0	0	0	0	0	0
Name County	073 - San Diego	CONS CE	0 0 0	0 0 0	0 0 0	0 0 0	0 0 0	0 0 0
Name County Project Type	073 - San Diego PLANING	CONS CE Z	0 0 0 50,000	0 0 0 50,000	0 0 0 50,000	0 0 0 50,000	0 0 0 50,000	0 0 0 250,000
Name County	073 - San Diego	CONS CE	0 0 0	0 0 0	0 0 0 50,000 50,000	0 0 0 50,000 50,000	0 0 0	0 0 0 250,000 250,000
Name County Project Type	073 - San Diego PLANING	CONS CE Z Total Phase	0 0 0 50,000	0 0 0 50,000			0 0 0 50,000	
Name County Project Type Work Type	073 - San Diego PLANING P9	CONS CE Z Total Phase PE	0 0 0 50,000 50,000	0 0 0 50,000 50,000	50,000	50,000	0 0 0 50,000 50,000	250,000
Name County Project Type Work Type PCAS	073 - San Diego PLANING P9 J54TR570 O Campo Transit	CONS CE Z Total Phase PE CONS	0 0 0 50,000 50,000 FY 2022 (\$) 0	0 0 50,000 50,000 FY 2023 (\$) 0	50,000 FY 2024 (\$) 0 0	50,000 FY 2025 (\$) 0 0	0 0 50,000 50,000 FY 2026 (\$)	250,000
Name County Project Type Work Type PCAS Class Name County	073 - San Diego PLANING P9 J54TR570 O Campo Transit 073 - San Diego	CONS CE Z Total Phase PE CONS CE	0 0 0 50,000 50,000	0 0 0 50,000 50,000	50,000	50,000	0 0 0 50,000 50,000	250,000
Name County Project Type Work Type PCAS Class Name County Project Type	073 - San Diego PLANING P9 J54TR570 O Campo Transit 073 - San Diego TRANSIT	CONS CE Z Total Phase PE CONS CE Z	0 0 50,000 50,000 FY 2022 (\$) 0 0 4,041	0 0 50,000 50,000 FY 2023 (\$) 0 0 4,041	50,000 FY 2024 (\$) 0 4,041 0	50,000 FY 2025 (\$) 0 0 4,041 0	50,000 50,000 50,000 FY 2026 (\$) 0 4,041 0	250,000 Total 0 0 20,205 0
Name County Project Type Work Type PCAS Class Name County	073 - San Diego PLANING P9 J54TR570 O Campo Transit 073 - San Diego	CONS CE Z Total Phase PE CONS CE	0 0 0 50,000 50,000 FY 2022 (\$) 0	0 0 50,000 50,000 FY 2023 (\$) 0	50,000 FY 2024 (\$) 0 0	50,000 FY 2025 (\$) 0 0	0 0 50,000 50,000 FY 2026 (\$)	250,000
Name County Project Type Work Type PCAS Class Name County Project Type	073 - San Diego PLANING P9 J54TR570 O Campo Transit 073 - San Diego TRANSIT T4	CONS CE Z Total Phase PE CONS CE Z	0 0 50,000 50,000 FY 2022 (\$) 0 0 4,041	0 0 50,000 50,000 FY 2023 (\$) 0 0 4,041	50,000 FY 2024 (\$) 0 4,041 0	50,000 FY 2025 (\$) 0 0 4,041 0	50,000 50,000 50,000 FY 2026 (\$) 0 4,041 0	250,000 Total 0 0 20,205 0
Name County Project Type Work Type PCAS Class Name County Project Type Work Type	073 - San Diego PLANING P9 J54TR570 O Campo Transit 073 - San Diego TRANSIT T4	CONS CE Z Total Phase PE CONS CE Z	0 0 50,000 50,000 FY 2022 (\$) 0 4,041	0 0 50,000 50,000 FY 2023 (\$) 0 4,041 0 4,041	50,000 FY 2024 (\$) 0 4,041 0 4,041	50,000 FY 2025 (\$) 0 0 4,041 0 4,041	0 0 0 50,000 50,000 FY 2026 (\$) 0 4,041 0 4,041	250,000 Total 0 0 20,205 0 20,205



REPORT FILTERS:

Location = J-**-**

program class code = 6V1 CSTIP Type = TIP



Reporting each CSTIP that meets the filter.

Entity Name J54571 - CAPITAN GRANDE (UNASSOCIATED)

Program Class Code 6V1 Fiscal Year


CSTIP Type 2022 FHWA Approved Date 07-SEP-22 12,683 Funding Amount

State Location	06 - California J54571 - Capitan Grande			Projects on th			d and subtotaled ervation within th	
PCAS Class Name County Project Type Work Type	J54RM571 O Capitan Grande Road Maintenance 073 - San Diego e RDMAINT RM	Phase PE CONS CE Z Total	FY 2022 (\$) 0 0 12.683 12.683	FY 2023 (\$) 0 0 12.683 12.683	FY 2024 (\$) 0 0 12.683 12.683	FY 2025 (\$) 0 0 12.683 12.683	FY 2026 (\$) 0 0 12.683 12.683	Total 0 0 0 63,415 63,415
Location Subt		i otai	12,683	12,683	12,683	12,683	12,683	63,415
State Subtotal			12,683	12,683	12,683	12,683	12,683	63,415
CSTIP Subtotal			12,683	12,683	12,683	12,683	12,683	63,415



REPORT FILTERS:

Location = J-**-**





Reporting each CSTIP that meets the filter.

Entity Name J54572 - BARONA GROUP OF CAPITAN GRANDE BAND OF MISSION INC

Program Class Code 6V1 CSTIP Type

FHWA Approved Date 07-SEP-22

Fiscal Year Funding Amount 552,391

2022

	- California J54572 - Barona			Projects on th			ed and subtotaled ervation within th	
PCAS Class	J54EQ572 O	Phase PE	FY 2022 (\$)	FY 2023 (\$)	FY 2024 (\$)	FY 2025 (\$)	FY 2026 (\$)	Tota
Name County	Barona Equipment Acquisition (RM) 073 - San Diego	CONS CE	0 50,000	50,000	0 50,000	50,000	0 50,000	250,000
Project Type Work Type	RDMAINT T1	Z Total	50,000	50,000	50,000	50,000	<u>0</u> 50,000	250,000
PCAS Class	J54RM572 O	Phase PE	FY 2022 (\$)	FY 2023 (\$)	FY 2024 (\$)	FY 2025 (\$)	FY 2026 (\$)	Tota l
Name County	Barona Road Maintenance 073 - San Diego	CONS CE	0	0	0	0	0	0
Project Type Work Type	RDMAINT RM	Z Total	329,071 329,071	329,071 329,071	329,071 329,071	329,071 329,071	329,071 329,071	1,645,355 1,645,355
PCAS Class	J54TP572 O	Phase PE	FY 2022 (\$)	FY 2023 (\$)	FY 2024 (\$)	FY 2025 (\$)	FY 2026 (\$)	Tota
Name County	Barona Transportation Planning 073 - San Diego	CONS CE	0	0	0	0	0	(
Project Type Work Type	PLANING P9	Z Total	160,000 160,000	160,000 160,000	160,000 160,000	160,000 160,000	160,000 160,000	800,000 800,000
PCAS Class	J54TR572 O	Phase PE	FY 2022 (\$)	FY 2023 (\$)	FY 2024 (\$)	FY 2025 (\$)	FY 2026 (\$)	Tota
Name County	Barona Transit 073 - San Diego	CONS CE	0 13,320	0 13,320	0 13,320	0 13,320	0 13,320	66,600
Project Type Work Type	TRANSIT T4	Z Total	13,320	13,320	13,320	13,320	13,320	66,600
Location Subtotal			552,391	552,391	552,391	552,391	552,391	2,761,955
State Subtotal			552,391	552,391	552,391	552,391	552,391	2,761,955
TIP Subtotal			552,391	552,391	552,391	552,391	552,391	2,761,955



Entity Name

Indian Reservation Roads Programs Federal Lands Highway Any level TIP/EIP Report

REPORT FILTERS:

Location = J-**-**

program class code = 6V1 CSTIP Type = TIP



Reporting each CSTIP that meets the filter.

J54574 - INAJA BAND OF DIEGUENO MISSION INDIANS

Program Class Code 6V1 CSTIP Type Fiscal Year

2022 FHWA Approved Date 30-AUG-22 **Funding Amount** 9,534

State Location	06 - California J54574 - Inaja And Cosmit			Projects on th			ed and subtotaled ervation within th	
PCAS Class Name	J54EQ001 O Inaja Equipment Acquisition (RM)	Phase PE CONS	FY 2022 (\$) 0 0	FY 2023 (\$) 0 0	FY 2024 (\$) 0 0	FY 2025 (\$) 0 0	FY 2026 (\$) 0 0	
County Project Type Work Type	073 - San Diego RDMAINT T1	CE Z Total	1,000 0 1,000	1,000 0 1,000	1,000 0 1,000	1,000 0 1,000	1,000 0 1,000	5,000 0 5,000
PCAS Class	J54RM001 O	PE	FY 2022 (\$)	FY 2023 (\$)	FY 2024 (\$)	FY 2025 (\$)	FY 2026 (\$)	Total 0
Name County Project Type	Inaja Road Maintenance 073 - San Diego RDMAINT RM	CONS CE Z Total	6,204	6,204	6,204	6,204	0 0 6,204	0 0 31,020
Work Type PCAS Class	им J54TP001 O	Total Phase PE	6,204 FY 2022 (\$)	6,204 FY 2023 (\$) 0	6,204 FY 2024 (\$) 0	6,204 FY 2025 (\$)	6,204 FY 2026 (\$)	31,020
Name County Project Type	Inaja TTP Mgmt & Planning 073 - San Diego PLANING	CONS CE Z	0 0 2,000	0 0 2,000	0 0 2,000	0 0 2,000	0 0 2,000	0 0 10,000
Work Type PCAS	P9 J54TR001	Total Phase	2,000 FY 2022 (\$)	2,000 FY 2023 (\$)	2,000 FY 2024 (\$)	2,000 FY 2025 (\$)	2,000 FY 2026 (\$)	10,000 Total
Class Name County Project Type	O Inaja Transit 073 - San Diego TRANSIT	PE CONS CE Z	0 0 330	0 0 330	0 0 330	0 0 330	0 0 330	0 0 1,650
Work Type	T4	Total	330	330	330	330	330	1,650
Location Subto State Subtotal	tai	_	9,534 9,534	9,534 9,534	9,534 9,534	9,534 9,534	9,534	47,670 47,670
CSTIP Subtotal			9,534	9,534	9,534	9,534	9,534	47,670



REPORT FILTERS:

Location = J-**-**

program class code = 6V1 CSTIP Type = TIP



Reporting each CSTIP that meets the filter.

Entity Name J54575 - Jamul Indian Village

Program Class Code 6V1 CSTIP Type

FHWA Approved Date 18-AUG-22

Fiscal Year **Funding Amount**

2022 352,210

	- California J54575 - Jamul Indian Village			Projects on the			ed and subtotaled ervation within th	
PCAS Class	J54EQ575	Phase PE	FY 2022 (\$)	FY 2023 (\$)	FY 2024 (\$)	FY 2025 (\$)	FY 2026 (\$)	Tot
Name County	Jamul Equipment Acquisition (RM) 073 - San Diego	CONS	100.000	100,000	100,000	100,000	0 100.000	500.00
Project Type Work Type	RDMA INT T1	Z Total	100,000	100,000	100,000	100,000	100,000	500,00
PCAS Class	J54RM575 O	Phase PE	FY 2022 (\$)	FY 2023 (\$)	FY 2024 (\$)	FY 2025 (\$)	FY 2026 (\$)	Tot
Name County	Jamul Road Maintenance 073 - San Diego	CONS	0	0	0	0	0	
Project Type Work Type	RDMA INT RM	Z Total	<u>173,090</u> 173,090	173,090 173,090	173,090 173,090	173,090 173,090	173,090 173,090	865,45 865,45
PCAS Class	J54TP575	Phase PE	FY 2022 (\$)	FY 2023 (\$)	FY 2024 (\$)	FY 2025 (\$)	FY 2026 (\$)	Tot
Name County	Jamul TTP Mgmt & Planning 073 - San Diego	CONS	0	0	0	0	0	
Project Type Work Type	PLANING P9	Z Total	75,000 75.000	75,000 75,000	75,000 75.000	75,000 75,000	75,000 75,000	<u>375,0</u>
PCAS	J54TR575	Phase	FY 2022 (\$)	FY 2023 (\$)	FY 2024 (\$)	FY 2025 (\$)	FY 2026 (\$)	To
Class Name Countv	O Jamul transit 073 - San Diego	PE CONS CE	0 0 4.120	0 0 4,120	0 0 4,120	0 0 4.120	0 0 4,120	20,6
Project Type Work Type	TRANSIT T4	Z Total	4,120	4,120	4,120	4,120	4,120	20,6
Location Subtotal			352,210	352,210	352,210	352,210	352,210	1,761,0
ate Subtotal			352,210	352,210	352,210	352,210	352,210	1,761,0
IP Subtotal			352,210	352,210	352,210	352,210	352,210	1,761,0



REPORT FILTERS:

Location = J-**-**

program class code = 6V1 CSTIP Type = TIP



Reporting each CSTIP that meets the filter.

Entity Name J54576 - LA JOLLA BAND OF LUISENO INDIANS

Program Class Code 6V1 CSTIP Type

FHWA Approved Date 25-AUG-22

Fiscal Year **Funding Amount**

2022 135,043

Location	J54576 - La Jolla				Covers tha	it part of the res	ervation within the	current state.
PCAS	J54EQ576	Phase	FY 2022 (\$)	FY 2023 (\$)	FY 2024 (\$)	FY 2025 (\$)	FY 2026 (\$)	То
Class	0	PE	0	0	0	0	0	
Name	La Jolla Equipment Acquisition (RM)	CONS	10.000	10.000	10.000	10.000	10.000	50
County Project Type	073 - San Diego RDMAINT	CE	10,000	10,000	10,000	10,000	10,000	50,
Work Type	T1	Z Total	10.000	10.000	10.000	10.000	10.000	50
PCAS	J54RM576	Phase	FY 2022 (\$)	FY 2023 (\$)	FY 2024 (\$)	FY 2025 (\$)	FY 2026 (\$)	T
Class	0	PE	Γ 1 2022 (Φ)	F 1 2023 (\$)	Γ1 2024 (Φ)	F1 2025 (\$)	F 1 2020 (\$)	
Name	La Jolla Road Maintenance	CONS	0	0	0	0	0	
County	073 - San Diego	CE	0	0	0	0	0	
Project Type	RDMA INT	Z	70,000	70,000	70,000	70,000	70,000	350
Work Type	RM	Total	70,000	70,000	70,000	70,000	70,000	350
PCAS	J54TP576	Phase	FY 2022 (\$)	FY 2023 (\$)	FY 2024 (\$)	FY 2025 (\$)	FY 2026 (\$)	Т
Class	0	PE	0	0	0	0	0	
Name	La Jolla TTP Mgmt & Planning	CONS	0	0	0	0	0	
County	073 - San Diego	CE	0	0	0	0	0	
Project Type	PLANING	Z	50,000	50,000	50,000	50,000	50,000	250
Work Type	P9	Total	50,000	50,000	50,000	50,000	50,000	250
PCAS	J54TR576	Phase	FY 2022 (\$)	FY 2023 (\$)	FY 2024 (\$)	FY 2025 (\$)	FY 2026 (\$)	T
Class	0	PE	0	0	0	0	0	
Name	La Jolla Transit	CONS	0	0	0	0	0	
County	073 - San Diego	ÇE	5,043	5,043	5,043	5,043	5,043	25
Project Type Work Type	TRANSIT T4	Z Total	5,043	5,043	5.043	<u>0</u> 5,043	5,043	25
work Type	14	Total	5,043	5,043	5,043	5,043	5,043	25
Location Subtotal			135,043	135,043	135,043	135,043	135,043	675
ate Subtotal			135,043	135,043	135,043	135,043	135,043	675
P Subtotal			135.043	135,043	135.043	135.043	135,043	675



REPORT FILTERS:

Location = J-**-**

program class code = 6V1 CSTIP Type = TIP



Reporting each CSTIP that meets the filter.

Entity Name J54577 - LA POSTA BAND OF DIEGUENO MISSION INDIANS

Program Class Code 6V1 CSTIP Type Fiscal Year

2022 FHWA Approved Date 20-SEP-22 Funding Amount 21,048

State	06 - California			Projects on th	e CSTIP withn th	nis state are liste	d and subtotaled	l in this section
Location	J54577 - La Posta				Covers that	at part of the res	ervation within th	e current state.
PCAS	J54RM577	Phase	FY 2022 (\$)	FY 2023 (\$)	FY 2024 (\$)	FY 2025 (\$)	FY 2026 (\$)	Total
Class	0	PE	0	0	0	0	0	0
Name	La Posta Road Maintenance	CONS	0	0	0	0	0	0
County	073 - San Diego	CE	0	0	0	0	0	0
Project Type	RDMA INT	Z	16,048	16,048	16,048	16,048	16,048	80,240
Work Type	RM	Total	16,048	16,048	16,048	16,048	16,048	80,240
PCAS	J54TP577	Phase	FY 2022 (\$)	FY 2023 (\$)	FY 2024 (\$)	FY 2025 (\$)	FY 2026 (\$)	Total
Class	0	PE	0	0	0	0	0	0
Name	La Posta TTP Mgmt & Planning	CONS	0	0	0	0	0	0
County	073 - San Diego	CE	0	0	0	0	0	0
Project Type	PLANING	Z	5,000	5,000	5,000	5,000	5,000	25,000
Work Type	P9	Total	5,000	5,000	5,000	5,000	5,000	25,000
Location Subto	tal		21,048	21,048	21,048	21,048	21,048	105,240
State Subtotal			21,048	21,048	21,048	21,048	21,048	105,240
CSTIP Subtotal			21,048	21,048	21,048	21,048	21,048	105,240



REPORT FILTERS:

Location = J-**-**

program class code = 6V1 CSTIP Type = TIP



Reporting each CSTIP that meets the filter.

Entity Name J54578 - LOS COYOTES BAND OF CAHUILLA AND CUPENO INDIANS

Program Class Code 6V1 CSTIP Type

Fiscal Year FHWA Approved Date 25-AUG-22

2022 Funding Amount 116,664

PCAS	J54EQ578	Phase	FY 2022 (\$)	FY 2023 (\$)	FY 2024 (\$)	FY 2025 (\$)	FY 2026 (\$)	Т
Class	0	PE	0	0	0	0	Π 2020 (Ψ)	
Name	Los Coyotes Equipment Acquisition (RM	CONS	0	0	0	0	0	
County	073 - San Diego	CE	13,000	13,000	13,000	13,000	13,000	6
Project Type	RDMA INT	Z	0	0	0	0	0	
Work Type	T1	Total	13,000	13,000	13,000	13,000	13,000	6
PCAS	J54RM578	Phase	FY 2022 (\$)	FY 2023 (\$)	FY 2024 (\$)	FY 2025 (\$)	FY 2026 (\$)	
Class	0	PE	0	0	0	0	0	
Name	Los Coyotes Road Maintenance	CONS	0	0	0	0	0	
County	073 - San Diego	CE	0	0	0	0	0	
Project Type	RDMA INT	_ Z	55,970	55,970	55,970	55,970	55,970	27
Work Type	RM	Total	55,970	55,970	55,970	55,970	55,970	27
PCAS	J54TP578	Phase	FY 2022 (\$)	FY 2023 (\$)	FY 2024 (\$)	FY 2025 (\$)	FY 2026 (\$)	
Class	0	PE	0	0	0	0	0	
Name	Los Coyotes TTP Mgmt & Planning	CONS	0	0	0	0	0	
County	073 - San Diego	CE	0	0	0	0	0	
Project Type	PLANING	Z	45,000	45,000	45,000	45,000	45,000	22
Work Type	P9	Total	45,000	45,000	45,000	45,000	45,000	22
PCAS	J54TR578	Phase	FY 2022 (\$)	FY 2023 (\$)	FY 2024 (\$)	FY 2025 (\$)	FY 2026 (\$)	
Class	0	PE	0	0	0	0	0	
Name	Los Coyotes Transit	CONS	0	0	0	0	0	
County	073 - San Diego	CE	2,694	2,694	2,694	2,694	2,694	1:
Project Type	TRANSIT	_ Z	0	0	0	0	0	
Work Type	T4	Total	2,694	2,694	2,694	2,694	2,694	1
ocation Subtotal			116,664	116,664	116,664	116,664	116,664	58
te Subtotal			116,664	116,664	116,664	116,664	116,664	58
P Subtotal			116.664	116.664	116.664	116.664	116.664	583




Entity Name

Indian Reservation Roads Programs Federal Lands Highway Any level TIP/EIP Report

REPORT FILTERS:

Location = J-**-**





Reporting each CSTIP that meets the filter.

J54580 - MESA GRANDE BAND OF DIEGUENO MISSION INDIANS

Program Class Code 6V1 Fiscal Year

CSTIP Type 2022 FHWA Approved Date 25-AUG-22 Funding Amount 87,740

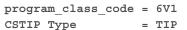
Tima Approved Bu								
State Location	06 - California J54580 - Mesa Grande			Projects on th			d and subtotaled ervation within th	
PCAS Class Name County Project Type Work Type PCAS Class Name	T1 J54RM580 O Mesa Grande Road Maintenance	Phase PE CONS CE Z Total Phase PE CONS	FY 2022 (\$) 0 12,000 0 12,000 FY 2022 (\$) 0 0	FY 2023 (\$) 0 12,000 0 12,000 FY 2023 (\$) 0 0	FY 2024 (\$) 0 0 12,000 0 12,000 FY 2024 (\$) 0 0	FY 2025 (\$) 0 0 12,000 0 12,000 FY 2025 (\$) 0 0	FY 2026 (\$) 0 12,000 12,000 12,000 FY 2026 (\$) 0 0	Total 0 0 60,000 0 60,000 Total 0 0
County Project Type Work Type	073 - San Diego RDMAINT RM	CE Z Total	0 32,698 32,698	0 32,698 32,698	0 32,698 32,698	0 32,698 32,698	0 32,698 32,698	0 163,490 163,490
PCAS Class Name County Project Type Work Type	J54TP580 O Mesa Grande TTP Mgmt & Planning 073 - San Diego PLANING P9	Phase PE CONS CE Z Total	FY 2022 (\$) 0 0 0 40,000 40,000	FY 2023 (\$) 0 0 40,000 40,000	FY 2024 (\$) 0 0 0 40,000 40,000	FY 2025 (\$) 0 0 0 40,000 40,000	FY 2026 (\$) 0 0 0 40,000 40,000	Total 0 0 0 200,000 200,000
PCAS Class Name County Project Type Work Type	J54TR580 O Meas Grande Transit 073 - San Diego TRANSIT T4	Phase PE CONS CE Z Total	FY 2022 (\$) 0 3,042 0 3,042	FY 2023 (\$) 0 0 3,042 0 3,042	FY 2024 (\$) 0 0 3,042 0 3,042	FY 2025 (\$) 0 0 3,042 0 3,042	FY 2026 (\$) 0 0 3,042 0 3,042	Total 0 0 15,210 0 15,210
Location Subto	otal		87,740 87,740	87,740 87,740	87,740 87,740	87,740 87,740	87,740 87,740	438,700 438,700
CSTIP Subtotal			87,740	87,740	87,740	87,740	87,740	438,700



REPORT FILTERS:

Location = J-**-**

FIRST PAGE FOR CSTIP





Reporting each CSTIP that meets the filter.

Entity Name J54583 - PALA BAND OF MISSION INDIANS Program Class Code 6V1

CSTIP Type Fiscal Year 2022

FHWA Approved Date 25-AUG-22 Funding Amount 118,766

State Location	06 - California J54583 - Pala			Projects on the			ed and subtotaled ervation within th	
PCAS Class Name County Project Type Work Type PCAS	J54EQ583 O Pala Equipment Acquisition (RM) 073 - San Diego RDMAINT T1 J54RM583	Phase PE CONS CE Z Total Phase	FY 2022 (\$) 0 0 10,000 0 10,000 FY 2022 (\$)	FY 2023 (\$) 0 0 10,000 0 10,000 FY 2023 (\$)	FY 2024 (\$) 0 10,000 0 10,000 FY 2024 (\$)	FY 2025 (\$) 0 0 10,000 0 10,000 FY 2025 (\$)	FY 2026 (\$) 0 10,000 0 10,000 FY 2026 (\$)	Total 0 50,000 50,000 Total
Class Name County Project Type Work Type	O Pala Road Maintenance 073 - San Diego RDMAINT RM	PE CONS CE Z Total	0 0 0 73,766 73,766	0 0 0 73,766 73,766	0 0 0 73,766 73,766	0 0 0 73,766 73,766	0 0 0 73,766 73,766	0 0 0 368,830 368,830
PCAS Class Name County Project Type Work Type	J54TP583 O Pala TTP Mgmt & Planning 073 - San Diego PLANING P9	Phase PE CONS CE Z Total	FY 2022 (\$) 0 0 0 30,000 30,000	FY 2023 (\$) 0 0 0 30,000 30,000	FY 2024 (\$) 0 0 0 30,000 30,000	FY 2025 (\$) 0 0 0 30,000 30,000	FY 2026 (\$) 0 0 0 30,000 30,000	Total 0 0 0 150,000 150,000
PCAS Class Name County Project Type Work Type	J54TR583 O Pala Transit 073 - San Diego TRANSIT T4	Phase PE CONS CE Z Total	FY 2022 (\$) 0 0 5,000 0 5,000	FY 2023 (\$) 0 0 5,000 0 5,000	FY 2024 (\$) 0 0 5,000 0 5,000	FY 2025 (\$) 0 0 5,000 0 5,000	FY 2026 (\$) 0 5,000 0 5,000	Total 0 0 25,000 0 25,000
Location Subtotal	al		118,766	118,766 118,766	118,766 118,766	118,766 118,766	118,766 118,766	593,830 593,830
CSTIP Subtotal			118,766	118,766	118,766	118,766	118,766	593,830



REPORT FILTERS:

Location = J-**-**

program class code = 6V1 CSTIP Type = TIP



Reporting each CSTIP that meets the filter.

Entity Name J54585 - PAUMA BAND OF LUISENO MISSION INDIANS Program Class Code 6V1

CSTIP Type Fiscal Year 2022 FHWA Approved Date 14-SEP-22 328,235 Funding Amount

State Location	06 - California J54585 - Pauma & Yuima			Projects on th	e CSTIP withn th Covers tha	nis state are liste at part of the rese		
PCAS Class Name County Project Type Work Type	J54CITTA O Pauma Inter-Tribal Coordination. 073 - San Diego RDMAINT 4	Phase PE CONS CE Z Total	FY 2022 (\$) 0 0 0 20,000 20,000	FY 2023 (\$) 0 0 0 20,000 20,000	FY 2024 (\$) 0 0 0 20,000 20,000	FY 2025 (\$) 0 0 0 20,000 20,000	FY 2026 (\$) 0 0 0 20,000 20,000	Total 0 0 0 100,000 100,000
PCAS Class Name County Project Type Work Type	J54RM585 O Pauma Road Maintenance 073 - San Diego e RDMAINT RM	Phase PE CONS CE Z Total	FY 2022 (\$) 0 0 0 258,235 258,235	FY 2023 (\$) 0 0 0 258,235 258,235	FY 2024 (\$) 0 0 0 258,235 258,235	FY 2025 (\$) 0 0 0 258,235 258,235	FY 2026 (\$) 0 0 0 258,235 258,235	Total 0 0 0 1,291,175 1,291,175
PCAS Class Name County Project Type Work Type	J54TP585 O Pauma TTP Mgmt & Planning 073 - San Diego PLANING P9	Phase PE CONS CE Z Total	FY 2022 (\$) 0 0 0 50,000 50,000	FY 2023 (\$) 0 0 0 50,000 50,000	FY 2024 (\$) 0 0 0 50,000 50,000	FY 2025 (\$) 0 0 0 50,000 50,000	FY 2026 (\$) 0 0 0 50,000 50,000	Total 0 0 0 250,000 250,000
Location Subto State Subtotal CSTIP Subtotal	otal	-	328,235 328,235 328,235	328,235 328,235 328,235	328,235 328,235 328,235	328,235 328,235 328,235	328,235 328,235 328,235	1,641,175 1,641,175 1,641,175



REPORT FILTERS:

Location = J-**-**

program class code = 6V1 CSTIP Type = TIP



Reporting each CSTIP that meets the filter.

Entity Name J54587 - RINCON BAND OF LUISENO MISSION INDIANS

Program Class Code 6V1

CSTIP Type Fiscal Year 2022 FHWA Approved Date 18-AUG-22 **Funding Amount** 215,347

State (Location	06 - California J54587 - Rincon			Projects on th			ed and subtotaled ervation within th	
PCAS	J54EQ587	Phase	FY 2022 (\$)	FY 2023 (\$)	FY 2024 (\$)	FY 2025 (\$)	FY 2026 (\$)	Total
Class	0	PE	0	0	0	0	0	0
Name	Rincon Equipment Acquisition (RM)	CONS	45.000	45.000	45.000	45.000	45.000	005.000
County Project Type	073 - San Diego RDMAINT	CE Z	45,000	45,000	45,000	45,000	45,000	225,000
Work Type	T1	Total	45,000	45,000	45,000	45.000	45,000	225.000
						-,		-,
PCAS	J54RM587	Phase	FY 2022 (\$)	FY 2023 (\$)	FY 2024 (\$)	FY 2025 (\$)	FY 2026 (\$)	Total
Class	0	PE	0	0	0	0	0	0
Name	Rincon Road Maintenance	CONS	0	0	0	0	0	0
County	073 - San Diego	CE	100.740	402.740	100.740	400.740	100 710	T40.745
Project Type	RDMA INT RM	Z Total	103,749 103,749	103,749 103,749	103,749 103,749	103,749 103,749	103,749 103,749	<u>518,745</u> 518,745
Work Type		Total						
PCAS	J54TP587	Phase	FY 2022 (\$)	FY 2023 (\$)	FY 2024 (\$)	FY 2025 (\$)	FY 2026 (\$)	Total
Class	0	PE	0	0	0	0	0	0
Name	Rincon TTP Mgmt & Planning	CONS	0	0	0	0	0	0
County	073 - San Diego	CE	0	0	0	0	0	0
Project Type	PLANING	_ Z	60,000	60,000	60,000	60,000	6,000	246,000
Work Type	P9	Total	60,000	60,000	60,000	60,000	6,000	246,000
PCAS	J54TR587	Phase	FY 2022 (\$)	FY 2023 (\$)	FY 2024 (\$)	FY 2025 (\$)	FY 2026 (\$)	Total
Class	0	PE	0	0	0	0	0	0
Name	Rincon Transit	CONS	0	0	0	0	0	0
County	073 - San Diego	CE	6,598	6,598	6,598	6,598	6,598	32,990
Project Type	TRANSIT	Z	0	0	0	0	0	0
Work Type	T4	Total	6,598	6,598	6,598	6,598	6,598	32,990
Location Subtota	al		215,347	215,347	215,347	215,347	161,347	1,022,735
State Subtotal			215,347	215,347	215,347	215,347	161,347	1,022,735
CSTIP Subtotal			215,347	215,347	215,347	215,347	161,347	1,022,735



REPORT FILTERS:

Location = J-**-**

program class code = 6V1 CSTIP Type = TIP



Reporting each CSTIP that meets the filter.

Entity Name J54589 - SAN PASQUAL BAND OF DIEGUENO MISSION INDIANS

Program Class Code 6V1

CSTIP Type Fiscal Year 2022 FHWA Approved Date 18-AUG-22 **Funding Amount** 134,729

	- California J54589 - San Pasqual Band			Projects on the			ed and subtotaled ervation within the	
Location	JO4309 - Sail Fasqual Ballu				Covers tila	t part of the res	ervation within the	e current state.
PCAS	J54EQ589	Phase	FY 2022 (\$)	FY 2023 (\$)	FY 2024 (\$)	FY 2025 (\$)	FY 2026 (\$)	Tc
Class	0	PE	0	0	0	0	0	
Name	San Pasqual Equipment Acquisition (RM)	CONS	45.000	45.000	45.000	45.000	45.000	7.5
County Project Type	073 - San Diego RDMAINT	CE Z	15,000	15,000	15,000	15,000	15,000	75,
Work Type	T1	Total	15,000	15,000	15,000	15,000	15,000	75,
PCAS	J54RM589	Phase	FY 2022 (\$)	FY 2023 (\$)	FY 2024 (\$)	FY 2025 (\$)	FY 2026 (\$)	T
Class	0	PE	0	0	0	0	0	
Name	San Pasqual Road Maintenance	CONS	0	0	0	0	0	
County	073 - San Diego	CE	0	0	0	0	0	
Project Type	RDMA INT	Z	79,312	79,312	79,312	79,312	79,312	396,
Work Type	RM	Total	79,312	79,312	79,312	79,312	79,312	396,
PCAS	J54TP589	Phase	FY 2022 (\$)	FY 2023 (\$)	FY 2024 (\$)	FY 2025 (\$)	FY 2026 (\$)	T
Class	0	PE	0	0	0	0	0	
Name	San Pasqual TTP Mgmt & Planning	CONS	0	0	0	0	0	
County	073 - San Diego	CE	0	0	0	0	0	
Project Type	PLANING	Z	40,000	40,000	40,000	40,000	40,000	200,
Work Type	P9	Total	40,000	40,000	40,000	40,000	40,000	200,
PCAS	J54TR589	Phase	FY 2022 (\$)	FY 2023 (\$)	FY 2024 (\$)	FY 2025 (\$)	FY 2026 (\$)	T
Class	0	PE	0	0	0	0	0	
Name	San Pasqual Transit	CONS	0	0	0	0	0	
County	073 - San Diego	CE	417	417	417	417	417	2,
Project Type	TRANSIT	Z	<u>0</u> 417	0 417	0 417	0	<u>0</u> 417	
Work Type	T4	Total	417	417	417	417	417	2,
Location Subtotal			134,729	134,729	134,729	134,729	134,729	673,0
ate Subtotal			134,729	134,729	134,729	134,729	134,729	673,
P Subtotal			134.729	134.729	134.729	134.729	134.729	673.0



REPORT FILTERS:

Location = J-**-**

program class code = 6V1 CSTIP Type = TIP



Reporting each CSTIP that meets the filter.

Entity Name J54592 - IIPAY NATION OF SANTA YSABEL Program Class Code 6V1

CSTIP Type Fiscal Year FHWA Approved Date 18-AUG-22

2022 **Funding Amount** 193,059

	- California J54592 - Santa Ysabel			Projects on th			ed and subtotaled ervation within th	
PCAS	J54EQ592	Phase	FY 2022 (\$)	FY 2023 (\$)	FY 2024 (\$)	FY 2025 (\$)	FY 2026 (\$)	Tot
Class	0	PE	0	0	0	0	0	
Name	Santa Ysabel Equipment Acquisition (RN	CONS	0	0	0	0	0	
County	073 - San Diego	CE	20,000	20,000	20,000	20,000	20,000	100,0
Project Type	RDMA INT	_ Z	0	0	0	0	0	
Work Type	T1	Total	20,000	20,000	20,000	20,000	20,000	100,0
PCAS	J54RM592	Phase	FY 2022 (\$)	FY 2023 (\$)	FY 2024 (\$)	FY 2025 (\$)	FY 2026 (\$)	To
Class	0	PE	0	0	0	0	0	
Name	Santa Ysabel Road Maintenance	CONS	0	0	0	0	0	
County	073 - San Diego	CE	0	0	0	0	0	
Project Type	RDMA INT	_ Z	112,626	112,626	112,626	112,626	112,626	563,1
Work Type	RM	Total	112,626	112,626	112,626	112,626	112,626	563,1
PCAS	J54TP592	Phase	FY 2022 (\$)	FY 2023 (\$)	FY 2024 (\$)	FY 2025 (\$)	FY 2026 (\$)	То
Class	0	PE	0	0	0	0	0	
Name	Santa Ysabel TTP Mgmt & Planning	CONS	0	0	0	0	0	
County	073 - San Diego	CE	0	0	0	0	0	
Project Type	PLANING	Z	55,000	55,000	55,000	55,000	55,000	275,0
Work Type	P9	Total	55,000	55,000	55,000	55,000	55,000	275,0
PCAS	J54TR592	Phase	FY 2022 (\$)	FY 2023 (\$)	FY 2024 (\$)	FY 2025 (\$)	FY 2026 (\$)	То
Class	0	PE	0	0	0	0	0	
Name	Santa Ysabel Transit	CONS	0	0	0	0	0	
County	073 - San Diego	CE	5,433	5,433	5,433	5,433	5,433	27,1
Project Type	TRANSIT	Z	0	0	0	0	0	
Work Type	T4	Total	5,433	5,433	5,433	5,433	5,433	27,1
Location Subtotal			193,059	193,059	193,059	193,059	193,059	965,2
ate Subtotal			193,059	193,059	193,059	193,059	193,059	965,2
P Subtotal			193,059	193,059	193,059	193,059	193,059	965,2



REPORT FILTERS:

Location = J-**-**

program class code = 6V1 CSTIP Type = TIP



Reporting each CSTIP that meets the filter.

Entity Name J54594 - SYCUAN BAND OF THE KUMEYAAY NATION

Program Class Code 6V1 CSTIP Type Fiscal Year 2022 FHWA Approved Date 18-AUG-22 Funding Amount 675,227

i iiii A Appiotou Bu								
State Location	06 - California J54594 - Sycuan Band			Projects on th			d and subtotaled ervation within th	
PCAS Class Name County Project Type Work Type PCAS Class Name	J54EQ594 O Sycuan Equipment Acquisition (RM) 073 - San Diego RDMAINT T1 J54RM594 O Sycuan Road Maintenance	PE CONS CE Z Total	7 2022 (\$) 0 0 100,000 0 100,000 7 2022 (\$) 0 0	FY 2023 (\$) 0 100,000 0 100,000 FY 2023 (\$) 0 0	FY 2024 (\$) 0 100,000 100,000 FY 2024 (\$) 0 0	FY 2025 (\$) 0 0 100,000 0 100,000 FY 2025 (\$) 0 0	FY 2026 (\$) 0 100,000 100,000 FY 2026 (\$) 0	Total 0 0 500,000 0 500,000 Total 0 0
County Project Type Work Type PCAS	065 - Riverside	CE Z Total	349,563 349,563 (2022 (\$)	349,563 349,563 FY 2023 (\$)	349,563 349,563 FY 2024 (\$)	349,563 349,563 FY 2025 (\$)	349,563 349,563 FY 2026 (\$)	1,747,815 1,747,815 Total
Class Name County Project Type Work Type	O Sycuan TTP Mgmt & Planning 065 - Riverside	PIE PE CONS CE Z Total	0 0 0 0 200,000 200,000	0 0 0 0 200,000 200,000	0 0 0 0 200,000 200,000	0 0 0 0 200,000 200,000	0 0 0 200,000 200,000	1,000,000 1,000,000
PCAS Class Name County Project Type Work Type	J54TR594 O Sycuan Transit 065 - Riverside TRANSIT T4	Phase FY PE CONS CE Z Total	7 2022 (\$) 0 0 25,664 0 25,664	FY 2023 (\$) 0 0 25,664 0 25,664	FY 2024 (\$) 0 0 25,664 0 25,664	FY 2025 (\$) 0 0 25,664 0 25,664	FY 2026 (\$) 0 0 25,664 0 25,664	Total 0 128,320 0 128,320
Location Subto	tal	_	675,227	675,227	675,227	675,227	675,227	3,376,135
State Subtotal CSTIP Subtotal			675,227 675,227	675,227 675,227	675,227 675,227	675,227 675,227	675,227 675,227	3,376,135



REPORT FILTERS:

Location = J-**-**

program class code = 6V1 CSTIP Type = TIP



Reporting each CSTIP that meets the filter.

Entity Name J54599 - VIEJAS (BARON LONG) GROUP OF CAPITAN GRANDE BAND (

Program Class Code 6V1 CSTIP Type

FHWA Approved Date 14-SEP-22

Fiscal Year Funding Amount 150,218

2022

State (06 - California J54599 - Viejas (Baron Long)			Projects on th			ed and subtotaled ervation within th	
PCAS Class Name County Project Type Work Type	J54EQ599 O Viejas (Baron Long) Equipment Acquisiti 073 - San Diego RDMAINT T1	Phase PE CONS CE Z Total	FY 2022 (\$) 0 0 25,000 0 25,000	FY 2023 (\$) 0 0 25,000 0 25,000	FY 2024 (\$) 0 0 25,000 0 25,000	FY 2025 (\$) 0 0 25,000 0 25,000	FY 2026 (\$) 0 0 25,000 0 25,000	Total 0 0 125,000 125,000
PCAS Class Name County Project Type Work Type	J54RM599 O Viejas (Baron Long) Road Maintenance 073 - San Diego RDMAINT RM	Phase PE CONS CE Z Total	FY 2022 (\$) 0 0 0 85,218 85,218	FY 2023 (\$) 0 0 0 85,218 85,218	FY 2024 (\$) 0 0 0 85,218 85,218	FY 2025 (\$) 0 0 0 85,218 85,218	FY 2026 (\$) 0 0 0 85,218 85,218	Total 0 0 0 426,090 426,090
PCAS Class Name County Project Type Work Type	J54TP599 O Viejas (Baron Long) TTP Mgmt & Plannin 073 - San Diego PLANING P9	Phase PE CONS CE Z Total	FY 2022 (\$) 0 0 40,000 40,000	FY 2023 (\$) 0 0 0 40,000 40,000	FY 2024 (\$) 0 0 0 40,000 40,000	FY 2025 (\$) 0 0 40,000 40,000	FY 2026 (\$) 0 0 40,000 40,000	Total 0 0 0 200,000 200,000
Location Subtotal	al		150,218 150,218	150,218 150,218	150,218 150,218	150,218 150,218	150,218 150,218	751,090 751,090
CSTIP Subtotal			150,218	150,218	150,218	150,218	150,218	751,090
Report Total			14,384,622	14,384,622	14,384,622	14,399,922	14,345,921	71,899,709



REPORT FILTERS:

Location = J-**-**

program class code = 6K1 CSTIP Type = TIP



Reporting each CSTIP that meets the filter.

Entity Name J54570 - CAMPO BAND OF DIEGUENO MISSION INDIANS

Program Class Code 6K1 CSTIP Type

FHWA Approved Date 18-AUG-22

Fiscal Year **Funding Amount**

2022 16,448

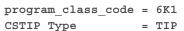
State	06 - California			Projects on th	e CSTIP withn tl	nis state are liste	ed and subtotale	d in this section
Location	J54570 - Campo Indian				Covers that	at part of the res	ervation within tl	he current state.
PCAS	J54RM570	Phase	FY 2022 (\$)	FY 2023 (\$)	FY 2024 (\$)	FY 2025 (\$)	FY 2026 (\$)	Total
Class	0	PE	0	0	0	0	0	0
Name	Campo Road Maintenance	CONS	0	0	0	0	0	0
County	073 - San Diego	CE	0	0	0	0	0	0
Project Type	RDMA INT	Z	16,448	0	0	0	0	16,448
Work Type	RM	Total	16,448	0	0	0	0	16,448
Location Subtot	tal		16,448	0	0	0	0	16,448
State Subtotal			16,448	0	0	0	0	16,448
STIP Subtotal			16,448	0	0	0	0	16,448



REPORT FILTERS:

Location = J-**-**

FIRST PAGE FOR CSTIP





Reporting each CSTIP that meets the filter.

Entity Name J54571 - CAPITAN GRANDE (UNASSOCIATED)

Program Class Code 6K1

CSTIP Type Fiscal Year 2022 FHWA Approved Date 07-SEP-22 **Funding Amount** 1,156

State Location	06 - California J54571 - Capitan Grande			Projects on th				d in this section he current state.
PCAS	J54RM001	Phase	FY 2022 (\$)	FY 2023 (\$)	FY 2024 (\$)	FY 2025 (\$)	FY 2026 (\$)	Total
Class	0	PE	0	0	0	0	0	0
Name	Capitan Grande Road Maintenance	CONS	0	0	0	0	0	0
County	073 - San Diego	CE	0	0	0	0	0	0
Project Type	RDMAINT	Z	1,156	0	0	0	0	1,156
Work Type	RM	Total	1,156	0	0	0	0	1,156
Location Subto	tal		1,156	0	0	0	0	1,156
State Subtotal			1,156	0	0	0	0	1,156
CSTIP Subtotal			1,156	0	0	0	0	1,156



REPORT FILTERS:

Location = J-**-**

FIRST PAGE FOR CSTIP

program class code = 6K1 CSTIP Type = TIP



Reporting each CSTIP that meets the filter.

Entity Name J54572 - BARONA GROUP OF CAPITAN GRANDE BAND OF MISSION INC

Program Class Code 6K1

CSTIP Type Fiscal Year 2022 FHWA Approved Date 07-SEP-22 Funding Amount 50,294

Titte Approved Date	•							
State 0 Location	06 - California J54572 - Barona			Projects on th			d and subtotaled ervation within the	
PCAS	J54RM572	Phase	FY 2022 (\$)	FY 2023 (\$)	FY 2024 (\$)	FY 2025 (\$)	FY 2026 (\$)	Total
Class	0	PE	0	0	0	0	0	0
Name	Barona Road Maintenance	CONS	0	0	0	0	0	0
County	073 - San Diego	CE	0	0	0	0	0	0
Project Type	RDMA INT	Z	50,294	0	0	0	0	50,294
Work Type	RM	Total	50,294	0	0	0	0	50,294
Location Subtota	ıl		50,294	0	0	0	0	50,294
State Subtotal			50,294	0	0	0	0	50,294
CSTIP Subtotal			50,294	0	0	0	0	50,294



REPORT FILTERS:

Location = J-**-**

program class code = 6K1 CSTIP Type = TIP



Reporting each CSTIP that meets the filter.

Entity Name J54574 - INAJA BAND OF DIEGUENO MISSION INDIANS

Program Class Code 6K1 CSTIP Type Fiscal Year

2022 FHWA Approved Date 30-AUG-22 **Funding Amount**

State Location	06 - California J54574 - Inaja And Cosmit			Projects on th				d in this section he current state.
PCAS	J54RM001	Phase	FY 2022 (\$)	FY 2023 (\$)	FY 2024 (\$)	FY 2025 (\$)	FY 2026 (\$)	Total
Class	0	PE	0	0	0	0	0	0
Name	Inaja Road Maintenance	CONS	0	0	0	0	0	0
County	073 - San Diego	CE	0	0	0	0	0	0
Project Type	RDMA INT	Z	20	0	0	0	0	20
Work Type	RM	Total	20	0	0	0	0	20
Location Subtot	tal		20	0	0	0	0	20
State Subtotal			20	0	0	0	0	20
CSTIP Subtotal			20	0	0	0	0	20



REPORT FILTERS:

Location = J-**-**

program class code = 6K1 CSTIP Type = TIP



Reporting each CSTIP that meets the filter.

Entity Name J54575 - Jamul Indian Village

Program Class Code 6K1 CSTIP Type

FHWA Approved Date 18-AUG-22

Fiscal Year **Funding Amount**

2022 31,394


State Location	06 - California J54575 - Jamul Indian Village			Projects on th				d in this section he current state.
PCAS Class	J54RM575 O	Phase PE	FY 2022 (\$)	FY 2023 (\$)	FY 2024 (\$)	FY 2025 (\$)	FY 2026 (\$)	Total
Name	Jamul Road Maintenance	CONS	0	0	0	0	0	0
County Project Type	073 - San Diego ⊋ RDMAINT	CE Z	0 31,394	0	0	0	0	0 31,394
Work Type	RM	Total	31,394	0	0	0	0	31,394
Location Subto	otal	_	31,394	0	0	0	0	31,394
State Subtotal		_	31,394	0	0	0	0	31,394
CSTIP Subtotal			31,394	0	0	0	0	31,394



REPORT FILTERS:

Location = J-**-**

FIRST PAGE FOR CSTIP





Reporting each CSTIP that meets the filter.

Entity Name J54576 - LA JOLLA BAND OF LUISENO INDIANS

Program Class Code 6K1 CSTIP Type Fiscal Year

2022 FHWA Approved Date 25-AUG-22 12,532 Funding Amount

State 0 Location	6 - California J54576 - La Jolla			Projects on th			ed and subtotale ervation within t	d in this section he current state.
PCAS Class Name	J54RM576 O La Jolla Road Maintenance	Phase PE CONS	FY 2022 (\$) 0 0	FY 2023 (\$) 0 0	FY 2024 (\$) 0 0	FY 2025 (\$) 0 0	FY 2026 (\$) 0 0	Total 0 0
County Project Type Work Type	073 - San Diego RDMAINT RM	CE Z Total	0 12,532 12.532	0	0	0	0 0	0 12,532 12.532
Location Subtota		i otai	12,532	0	0	0	0	12,532
State Subtotal			12,532	0	0	0	0	12,532
STIP Subtotal			12,532	0	0	0	0	12,532



REPORT FILTERS:

Location = J-**-**

program class code = 6K1 CSTIP Type = TIP



Reporting each CSTIP that meets the filter.

Entity Name J54577 - LA POSTA BAND OF DIEGUENO MISSION INDIANS Program Class Code 6K1

CSTIP Type Fiscal Year 2022 FHWA Approved Date 20-SEP-22 Funding Amount 1,678

• • •								
State 0 Location	6 - California J54577 - La Posta			Projects on th				d in this section he current state.
PCAS	J54RM577	Phase	FY 2022 (\$)	FY 2023 (\$)	FY 2024 (\$)	FY 2025 (\$)	FY 2026 (\$)	Total
Class	0	PE	0	0	0	0	0	0
Name	La Posta Road Maintenance	CONS	0	0	0	0	0	0
County	073 - San Diego	CE	0	0	0	0	0	0
Project Type	RDMA INT	Z _	1,678	0	0	0	0	1,678
Work Type	RM	Total	1,678	0	0	0	0	1,678
Location Subtota	ıl		1,678	0	0	0	0	1,678
State Subtotal		_	1,678	0	0	0	0	1,678
CSTIP Subtotal			1,678	0	0	0	0	1,678



REPORT FILTERS:

Location = J-**-**

FIRST PAGE FOR CSTIP

program class code = 6K1 CSTIP Type = TIP



Reporting each CSTIP that meets the filter.

Entity Name J54578 - LOS COYOTES BAND OF CAHUILLA AND CUPENO INDIANS

Program Class Code 6K1

CSTIP Type Fiscal Year 2022 FHWA Approved Date 25-AUG-22 10,685 Funding Amount

State Location	06 - California J54578 - Los Covotes			Projects on th			ed and subtotaled	
Location	JJ4J76 - LOS COYOLES				Covers tile	at part or the res	ervation within th	e current state.
PCAS	J54RM578	Phase	FY 2022 (\$)	FY 2023 (\$)	FY 2024 (\$)	FY 2025 (\$)	FY 2026 (\$)	Total
Class	0	PE	0	0	0	0	0	0
Name	Los Coyotes Road Maintenance	CONS	0	0	0	0	0	0
County	073 - San Diego	CE	0	0	0	0	0	0
Project Type	RDMA INT	Z	10,685	0	0	0	0	10,685
Work Type	RM	Total	10,685	0	0	0	0	10,685
Location Subtot	al		10,685	0	0	0	0	10,685
State Subtotal			10,685	0	0	0	0	10,685
STIP Subtotal			10,685	0	0	0	0	10,685



State

Location

PCAS

Class

Name

Indian Reservation Roads Programs Federal Lands Highway Any level TIP/EIP Report

REPORT FILTERS:

= J-**-** Location

program class code = 6K1 CSTIP Type = TIP



Reporting each CSTIP that meets the filter.

J54580 - MESA GRANDE BAND OF DIEGUENO MISSION INDIANS **Entity Name**

Mesa Grande Road Maintenance

Program Class Code 6K1 CSTIP Type Fiscal Year

J54RM580

06 - California

2022 FHWA Approved Date 25-AUG-22 **Funding Amount** 7,950

J54580 - Mesa Grande

	Projects on th			d and subtotaled ervation within the	
FY 2022 (\$)	FY 2023 (\$)	FY 2024 (\$)	FY 2025 (\$)	FY 2026 (\$)	Total
0	0	0	0	0	0
0	0	0	0	0	0
0	0	0	0	0	0
7,950	0	0	0	0	7,950
7.0F0	0	0	0	0	7.050

FIRST PAGE FOR CSTIP

County	073 - San Diego	CE	0	0	0	0	0	0
Project Type	RDMA INT	Z	7,950	0	0	0	0	7,950
Work Type	RM	Total	7,950	0	0	0	0	7,950
Location Subtotal			7,950	0	0	0	0	7,950
State Subtotal			7,950	0	0	0	0	7,950
CSTIP Subtotal			7,950	0	0	0	0	7,950

Phase

PE

CONS



Landing

Indian Reservation Roads Programs Federal Lands Highway Any level TIP/EIP Report

REPORT FILTERS:

= J-**-** Location

program class code = 6K1 CSTIP Type = TIP



Reporting each CSTIP that meets the filter.

Entity Name J54583 - PALA BAND OF MISSION INDIANS

Program Class Code 6K1 Fiscal Year CSTIP Type

06 - California

15/1502 Dolo

2022 FHWA Approved Date 25-AUG-22 **Funding Amount** 8,871

> Projects on the CSTIP withn this state are listed and subtotaled in this section Covers that part of the reservation within the current state

Location	J54583 - Pala				Covers tha	at part of the res	ervation within ti	ne current state.
PCAS Class Name	J54RM583 O Pala Road Maintenance	Phase PE CONS	FY 2022 (\$) 0 0	FY 2023 (\$) 0 0	FY 2024 (\$) 0 0	FY 2025 (\$) 0 0	FY 2026 (\$) 0 0	Total 0 0
County Project Type	073 - San Diego RDMAINT	CE Z	0 8,871	0	0	0	0	0 8,871
Work Type Location Subtot	RM al	Total	8,871 8,871	0	0	0	0	8,871
State Subtotal			8,871	0	0	0	0	8,871
CSTIP Subtotal			8,871	0	0	0	0	8,871



REPORT FILTERS:

Location = J-**-**

program class code = 6K1 CSTIP Type = TIP



Reporting each CSTIP that meets the filter.

Entity Name J54585 - PAUMA BAND OF LUISENO MISSION INDIANS

Program Class Code 6K1 CSTIP Type Fiscal Year 2022 FHWA Approved Date 14-SEP-22 Funding Amount 29,419

State Location	06 - California J54585 - Pauma & Yuima			Projects on th				d in this section he current state.
PCAS	J54RM001	Phase	FY 2022 (\$)	FY 2023 (\$)	FY 2024 (\$)	FY 2025 (\$)	FY 2026 (\$)	Total
Class	0	PE	0	0	0	0	0	0
Name	Pauma Road Maintenace	CONS	0	0	0	0	0	0
County	073 - San Diego	CE	0	0	0	0	0	0
Project Type	RDMA INT	Z	29,419	0	0	0	0	29,419
Work Type	RM	Total	29,419	0	0	0	0	29,419
Location Subtot	tal		29,419	0	0	0	0	29,419
State Subtotal			29,419	0	0	0	0	29,419
CSTIP Subtotal			29,419	0	0	0	0	29,419



REPORT FILTERS:

Location = J-**-**

program class code = 6K1 CSTIP Type = TIP



Reporting each CSTIP that meets the filter.

Entity Name J54587 - RINCON BAND OF LUISENO MISSION INDIANS

Program Class Code 6K1 CSTIP Type FHWA Approved Date 18-AUG-22

Fiscal Year Funding Amount 19,584

2022

State 06 Location	6 - California J54587 - Rincon			Projects on th				d in this section he current state.
PCAS Class	J54RM587 O	Phase PE	FY 2022 (\$)	FY 2023 (\$)	FY 2024 (\$)	FY 2025 (\$)	FY 2026 (\$)	Total
Name	Rincon Road Maintenance	CONS	0	0	0	0	0	0
County Project Type	073 - San Diego RDMAINT	CE Z	0 19.584	0	0	0	0	0 19,584
Work Type	RM	Total	19,584	0	0	0	0	19,584
Location Subtotal			19,584	0	0	0	0	19,584
State Subtotal			19,584	0	0	0	0	19,584
CSTIP Subtotal			19,584	0	0	0	0	19,584



REPORT FILTERS:

Location = J-**-**

program class code = 6K1 CSTIP Type = TIP

FIRST PAGE FOR CSTIP



Reporting each CSTIP that meets the filter.

Entity Name J54589 - SAN PASQUAL BAND OF DIEGUENO MISSION INDIANS

Program Class Code 6K1

CSTIP Type Fiscal Year 2022 FHWA Approved Date 18-AUG-22 Funding Amount 12,496

State (Location	06 - California J54589 - San Pasqual Band			Projects on th			ed and subtotaled ervation within th	
PCAS	J54RM589	Phase	FY 2022 (\$)	FY 2023 (\$)	FY 2024 (\$)	FY 2025 (\$)	FY 2026 (\$)	Total
Class	0	PE	0	0	0	0	0	0
Name	San Pasqual Road Maintenance	CONS	0	0	0	0	0	0
County	073 - San Diego	CE	0	0	0	0	0	0
Project Type	RDMA INT	Z	12,496	0	0	0	0	12,496
Work Type	RM	Total	12,496	0	0	0	0	12,496
Location Subtota	al		12,496	0	0	0	0	12,496
State Subtotal			12,496	0	0	0	0	12,496
STIP Subtotal			12,496	0	0	0	0	12,496



REPORT FILTERS:

Location = J-**-**

program class code = 6K1 CSTIP Type = TIP



Reporting each CSTIP that meets the filter.

Entity Name J54592 - IIPAY NATION OF SANTA YSABEL

Program Class Code 6K1 CSTIP Type

FHWA Approved Date 18-AUG-22

Fiscal Year Funding Amount

15,431

2022

	06 - California			Projects on th			d and subtotaled	
Location	J54592 - Santa Ysabel				Covers that	at part of the res	ervation within th	ne current state.
PCAS	J54RM592	Phase	FY 2022 (\$)	FY 2023 (\$)	FY 2024 (\$)	FY 2025 (\$)	FY 2026 (\$)	Total
Class	0	PE	0	0	0	0	0	0
Name	Santa Ysabel Road Maintenance	CONS	0	0	0	0	0	0
County	073 - San Diego	CE	0	0	0	0	0	0
Project Type	RDMAINT	Z	15,431	0	0	0	0	15,431
Work Type	RM	Total	15,431	0	0	0	0	15,431
Location Subtot	tal		15,431	0	0	0	0	15,431
State Subtotal			15,431	0	0	0	0	15,431
STIP Subtotal			15,431	0	0	0	0	15,431



REPORT FILTERS:

Location = J-**-**

program class code = 6K1 CSTIP Type = TIP



Reporting each CSTIP that meets the filter.

Entity Name J54594 - SYCUAN BAND OF THE KUMEYAAY NATION

Program Class Code 6K1 CSTIP Type

FHWA Approved Date 18-AUG-22

Fiscal Year

2022 Funding Amount 60,236

• •								
State (Location	06 - California J54594 - Sycuan Band			Projects on th				d in this section he current state.
PCAS	J54RM594	Phase	FY 2022 (\$)	FY 2023 (\$)	FY 2024 (\$)	FY 2025 (\$)	FY 2026 (\$)	Total
Class Name	O Sycuan Road Maintenance	PE CONS	0	0	0	0	0	0
County Project Type	073 - San Diego RDMAINT	CE Z	0 60.236	0	0	0	0	0 60.236
Work Type	RM	Total	60,236	0	0	0	0	60,236
Location Subtota	al		60,236	0	0	0	0	60,236
State Subtotal			60,236	0	0	0	0	60,236
CSTIP Subtotal			60,236	0	0	0	0	60,236



REPORT FILTERS:

Location = J-**-**

program class code = 6K1 CSTIP Type = TIP



Reporting each CSTIP that meets the filter.

Entity Name J54599 - VIEJAS (BARON LONG) GROUP OF CAPITAN GRANDE BAND (

Program Class Code 6K1 CSTIP Type

Fiscal Year

2022 Funding Amount 13,685

FHWA Approved Date	18-AUG-22	Funding Amount	13,685							
State 06 Location	6 - California J54599 - Viejas (B	aron Long)				Projects on th			ed and subtotaled ervation within th	
PCAS	J54RM599			Phase	FY 2022 (\$)	FY 2023 (\$)	FY 2024 (\$)	FY 2025 (\$)	FY 2026 (\$)	Total
Class	0			PE	0	0	0	0	0	0
Name	Viejas (Baron Lo	ong) Road Maintenance	•	CONS	0	0	0	0	0	0
County	073 - San Diego			CE	0	0	0	0	0	0
Project Type	RDMA INT			Z	13,685	0	0	0	0	13,68 <u>5</u>
Work Type	RM			Total	13,685	0	0	0	0	13,685
Location Subtota	I				13,685	0	0	0	0	13,685
State Subtotal					13,685	0	0	0	0	13,685
CSTIP Subtotal					13,685	0	0	0	0	13,685
Report Total					1,216,201	0	0	0	0	1,216,201

2023 Regional Transportation Improvement Program Public Comments and Responses on Amendment No. 5

Comment No.		Agency	Last Name	First Name	Comment	Response	Comment Date	Form
1	N/A		Finnell	Jacob	I am a San Diego County voter and I support the building of the Central Mobility hub in a prime spot in San Diego's downtown, and ensuring it can service: Trolley Lines, Regional Rail (Coaster), Amtrak, Rail to the airport & CA High speed rail	Included in ITOC/TC/Board reports	6/21/2023	Email

Grouped Project Listings

Amendment No. 5

Grouped Projects for Highway Safety Improvement Program - HSIP (CAL105) Through 23-05

					nough Es os						
Project ID	Lead Agency	Project Title	Project Description	Prior Year	FY 2023	FY 2024	FY 2025	FY 2026	FY 2027	Future	Total Cost
CAL448	Caltrans	of Encinitas Blvd and Vulcan Avenue,	Replace existing permissive left-turn phases and signal heads with protected left-turn phases and signal heads on existing and/or new traffic signal poles and mast arms.	\$45,000	\$487,200	\$0	\$0	\$0	\$0	\$0	\$532,200
CAL450	Caltrans	Lighting (H8-11-007)	Install LED luminaire safety lighting at signalized intersections and LED street lighting along project corridors.	\$50,000	\$668,000	\$0	\$0	\$0	\$0	\$0	\$718,000
CAL458	Caltrans		Construct sidewalks, bike lanes, and advanced dilemma zone detection with signal coordination.	\$1,315,620	\$0	\$0	\$0	\$6,408,580	\$0	\$0	\$7,724,200
CAL512	Caltrans	Indians - The intersection of	Install high visibility crossings and advanced stop bars; install bike lane stripping, edgelines and centerlines; construct sidewalks and curb ramps; install pedestrian signal head and safety lighting system.	\$ 0	\$0	\$0	\$348,300	\$0	\$0	\$0	\$348,300
CAL513	Caltrans	Chula Vista - Pedestrian Interval Operations (H9- 11-002)	Install LEED Pedestrian Interval Signals	\$87,500	\$0	\$0	\$0	\$2,146,400	\$0	\$0	\$2,233,900
CAL514	Caltrans	Road and 2nd Street, from Washington Avenue to Broadway	Install raised medians, high visibility pedestrian crossings at signalized intersections, curb extensions, and pedestrian crossings at the uncontrolled locations (with enhanced safety features.)	\$380,386	\$2,331,914	\$0	\$0	\$0	\$0	\$0	\$2,712,300

Grouped Projects for Highway Safety Improvement Program - HSIP (CAL105)

					10ugii 25-05						
Project ID	Lead Agency	Project Title	Project Description	Prior Year	FY 2023	FY 2024	FY 2025	FY 2026	FY 2027	Future	Total Cost
CAL517	Caltrans	Encinitas - Tree-block corridor of Santa Fe Drive from Gardena Road to Bonita Drive. Santa Fe Drive intersects with four streets along the corridor. Gardena Road, Arcadia Road, Nardo Road, and Bonita Drive (H9-11- 006)	Install sidewalk/pathway and install pedestrian hybrid beacon (HAWK).	\$99,000	\$0	\$0	\$670,600	\$0	\$0	\$0	\$769,600
CAL518	Caltrans	Real approximately 350 Ft. south of Via Molena between the shopping	Install a pedestrian staggered mid block crosswalk (2-crossing) with pedestrian hybrid beacon to connect pedestrians and bicycles to the east and west sides of El Camino Real (H9-11-007)	\$0	\$0	\$0	\$517,600	\$0	\$0	\$0	\$517,600
CAL523	Caltrans	at the following corridors: 8th Street,	Upgrade existing permission left-turn phases and signal heads with protected left-turn phases on existing and/or new traffic, signal poles and mast arms. Add left turn lane striping at project signalized intersections with no left turn pocket lanes (H9-11-012)	\$189,000	\$0	\$0	\$1,356,100	\$0	\$0	\$0	\$1,545,100
CAL524	Caltrans	intersections along the		\$225,000	\$0	\$2,005,300	\$0	\$0	\$0	\$0	\$2,230,300
CAL527	Caltrans	San Diego - safety improvements (H9-11- 016)	This project involves extending existing guardrails, installing end terminals or crash cushions and widening sidewalks to provide adequate access (H9-11-016)	\$178,300	\$0	\$0	\$819,900	\$0	\$0	\$0	\$998,200

Grouped Projects for Highway Safety Improvement Program - HSIP (CAL105) Through 23-05

Project ID	Lead Agency	Project Title	Project Description	Prior Year	FY 2023	FY 2024	FY 2025	FY 2026	FY 2027	Future	Total Cost
CAL528	Caltrans	Miguel Road at Sunnyside Elementary	San Diego County - San Miguel Road at Sunnyside Elementary School in the unincorporated community of Bonita in San Diego County.	\$0	\$382,500	\$0	\$0	\$0	\$0	\$0	\$382,500
CAL530	Caltrans	'	Upgrade existing guardrail form wood posts to steel posts.	\$0	\$351,200	\$0	\$0	\$0	\$0	\$0	\$351,200
CAL532	Caltrans	Government - Entire length of Brown Road,	Install new signs, new dynamic/variable speed warning sign, new edge-lines, new centerlines and centerlines and departure line rumble strips.	\$0	\$73,900	\$0	\$0	\$0	\$0	\$0	\$73,900
CAL617	Caltrans		Metal Beam Guardrail and End-Treatment Upgrades (H11-11-009)	\$0	\$0	\$963,600	\$0	\$0	\$0	\$0	\$963,600
CAL618	Caltrans	9	Upgrade metal beam guardrail and end- treatment. (H10-11-017)	\$0	\$1,428,800	\$0	\$0	\$0	\$0	\$0	\$1,428,800
			Total	\$2,569,806	\$5,723,514	\$2,968,900	\$3,712,500	\$8,554,980	\$0	\$0	\$23,529,700

Grouped Projects for Rehabilitation or Reconstruction of Track Structures, Track, and Trackbed in Existing Rights-of-Way: Blue Line Corridor (SAN66)

Project ID	Lead Agency	Project Title	Project Description	Prior Year	FY 2023	FY 2024	FY 2025	FY 2026	FY 2027	Future	Total Cost
SAN173	San Diego Association of Governments	BL Rail Infrastructure	purchase and install 17 traction power substations (TPSS) and ROW as needed; includes fencing, new power feeds and access development	\$29,920,400	\$0	\$0	\$0	\$0	\$0	\$0	\$29,920,400
SAN281	San Diego Association of Governments	Blue Line Railway Signal Improvements	railway signaling design work and construction to make improvements on Blue Line Grade Crossing to provide pedestrian crossing improvements.	\$99,946	\$112,000	\$150,700	\$4,657	\$0	\$0	\$0	\$367,303
			Total	\$30,020,346	\$112,000	\$150,700	\$4,657	\$0	\$0	\$0	\$30,287,703

Grouped Projects for Rehabilitation or Reconstruction of Track Structures, Track, and Trackbed in Exisiting Rights-of-Way: Coastal Rail Corridor (SAN114)

Project ID	Lead Agency	Project Title	Project Description	Prior Year	FY 2023	FY 2024	FY 2025	FY 2026	FY 2027	Future	Total Cost
SAN117	San Diego Association of Governments	Poinsettia Station Improvements	includes track reconfiguration, intertrack fence, reconstruction of pedestrian loading platforms, signals, and a new grade separated pedestrian crossing	\$34,835,300	\$2,345,700	\$0	\$0	\$0	\$0	\$0	\$37,181,000
SAN130	San Diego Association of Governments	Carlsbad Village Double Track	Conduct feasibility study of two rail trench alternatives; prepare final enviornmental document and 30 percent design for 1.0 miles of double track, a new bridge across Buena Vista Lagoon, and new signals	\$2,727,977	\$2,300	\$2,300	\$0	\$0	\$0	\$0	\$2,732,577
SAN149	San Diego Association of Governments	Coaster PE	preliminary engineering and environmental studies for prioritization of Coaster improvement projects to better define future projects	\$1,426,056	\$70,000	\$120,000	\$32,970	\$0	\$0	\$0	\$1,649,026
SAN182	San Diego Association of Governments	San Diego River Bridge	Construct 0.9 miles of double track and new bridge over the San Diego River	\$91,648,869	\$647,000	\$0	\$0	\$0	\$0	\$0	\$92,295,869
SAN183	San Diego Association of Governments	Batiquitos Lagoon Double Track	design and construct 0.8 miles of double-track and a new bridge over Batiquitos Lagoon	\$116,118,109	\$104,360,006	\$1,248,000	\$783,000	\$0	\$0	\$0	\$118,509,115
SAN259	San Diego Association of Governments	LOSSAN Corridor Improvements	includes preliminary engineering, Project Study Reports (PSRs), design criteria and funding applications for complete corridor projects. Toll Credits will be used to match federal funds for the PE phase Toll Credits will be used to match federal funds for the PE phase	\$3,925,053	\$1,095,000	\$0	\$0	\$0	\$0	\$0	\$5,020,053
SAN30	San Diego Association of Governments		prepare final environmental document and design for 2.1 miles of second track and San Dieguito Bridge replacement Project includes construction of a special event platform at the Del Mar Fairgrounds. FTA 5307 funding is carried over from FFY 2022	\$17,398,360	\$37,032,000	\$19,957,000	\$6,512,250	\$0	\$0	\$0	\$80,899,610
			Total	\$268,079,724	\$145,552,006	\$21,327,300	\$7,328,220	\$0	\$0	\$0	\$338,287,250

Grouped Projects for Bicycle and Pedestrian Facilities -Bayshore Bikeway (SAN147) Through 23-05

Project ID	Lead Agency	Project Title	Project Description	Prior Year	FY 2023	FY 2024	FY 2025	FY 2026	FY 2027	Future	Total Cost
SAN154	San Diego Association of Governments	Bayshore Bikeway - Segment 8B	Prepare 65 percent design plans for 0.4 miles of new bikeway. A private developer will construct the remaining portion of the bikeway south of where the SANDAG project ends at Ada Avenue.	\$1,181,465	\$14,440	\$0	\$0	\$0	\$0	\$0	\$1,195,905
SAN195		Bayshore Bikeway: Barrio Logan	Environmental clearance, design, and construction of 2.3 miles of new bike path Toll Credits will be used to match federal funds for the CON phase	\$21,383,465	\$12,854,000	\$7,965,000	\$1,518,000	\$760,000	\$125,000	\$25,000	\$44,605,465
SAN203	San Diego Association of Governments	Border to Bayshore Bikeway	Environmental clearance, design, and construction of 6.5 miles of new bikeways. Toll Credits will be used to match federal funds for the CON phase	\$26,668,121	\$2,052,737	\$0	\$0	\$478,000	\$5,000	\$0	\$29,203,858
			Total	\$49,233,051	\$14,921,177	\$7,965,000	\$1,518,000	\$1,238,000	\$130,000	\$25,000	\$75,005,228

Grouped Projects for Bicycle and Pedestrian Facilities -Coastal Rail Trail (SAN148)

Project ID	Lead Agency	Project Title	Project Description	Prior Year	FY 2023	FY 2024	FY 2025	FY 2026	FY 2027	Future	Total Cost
SAN155	San Diego Association of Governments	Coastal Rail Trail San Diego - Rose Creek	Construct 2.1 miles Class 1 shared use path	\$27,428,565	\$174,000	\$0	\$0	\$0	\$0	\$0	\$27,602,565
SAN156	San Diego Association of Governments	Coastal Rail Trail - Encinitas	environmental clearance, design and construction for 1.3 miles of bicycle facility	\$9,490,015	\$338,000	\$212,000	\$0	\$0	\$0	\$0	\$10,040,015
			Total	\$36,918,580	\$512,000	\$212,000	\$0	\$0	\$0	\$0	\$37,642,580

Grouped Projects for Bicycle and Pedestrian Facilities -San Diego River Trail (SAN196) Through 23-05

Project ID	Lead Agency	Project Title	Project Description	Prior Year	FY 2023	FY 2024	FY 2025	FY 2026	FY 2027	Future	Total Cost
SAN198		9	Environmental clearance and design of 2 miles of new bike path, including connection to Mast Park.	\$1,237,792	\$70,000	\$292,000	\$0	\$0	\$0	\$0	\$1,599,792
			Total	\$1,237,792	\$70,000	\$292,000	\$0	\$0	\$0	\$0	\$1,599,792

Grouped Projects for Bicycle and Pedestrian Facilities -North Park/Mid-City Bikeways (SAN227) Through 23-05

Project ID	Lead Agency	Project Title	Project Description	Prior Year	FY 2023	FY 2024	FY 2025	FY 2026	FY 2027	Future	Total Cost
SAN158	San Diego Association of Governments	North Park/Mid-City Bikeways: Robinson Bikeway	Preliminary engineering and environmental clearance for 13 miles of bikeway in the North Park/Mid City area. Construct a 0.2-mile bikeway that consists of on-street bike facilities, traffic calming improvements, and an elevated shared-use path.	\$4,045,789	\$345,000	\$456,000	\$0	\$0	\$0	\$0	\$4,846,789
SAN230		North Park/Mid-City Bikeways: Howard Bikeway	Environmental clearance, design, and construction of 1.2 miles of bikeway consisting of on street bike facilities and traffic calming improvements Toll Credits will be used to match federal funds for the PE phase	\$1,336,584	\$132,000	\$344,000	\$1,396,000	\$250,000	\$0	\$0	\$3,458,584
SAN232	San Diego Association of Governments	North Park/Mid-City Bikeways: University Bikeway	Construct 2.8 miles on-street protected bikeway.	\$8,762,877	\$8,817,000	\$559,000	\$3,378,000	\$4,427,450	\$242,450	\$0	\$26,186,777
SAN233	San Diego Association of Governments	North Park/Mid-City Bikeways: Georgia- Meade Bikeway	Design 3.5 miles and construct 6.5 miles of urban bikeways including traffic calming improvements. Includes construction of Landis bikeway.	\$25,618,443	\$576,000	\$172,000	\$0	\$0	\$0	\$0	\$26,366,443
SAN284	San Diego Association of Governments	North Park/Mid-City Bikeways: Orange Bikeway	Construction of a 2.5 mile bikeway consisting of on-street bike facilities and traffic calming improvements.	\$1,060,500	\$5,355,500	\$0	\$0	\$0	\$5,600,000	\$0	\$12,016,000
			Total	\$40,824,193	\$15,225,500	\$1,531,000	\$4,774,000	\$4,677,450	\$5,842,450	\$0	\$72,874,593

Grouped Projects for Bicycle and Pedestrian Facilities -Uptown Bikeways (SAN228) Through 23-05

Project ID	Lead Agency	Project Title	Project Description	Prior Year	FY 2023	FY 2024	FY 2025	FY 2026	FY 2027	Future	Total Cost
SAN160		Uptown Bikeways: Fourth and Fifth Avenue Bikeways	Construct 4.5 miles of new on-street bikeways.	\$24,294,010	\$85,000	\$0	\$0	\$0	\$0	\$0	\$24,379,010
SAN234	San Diego Association of Governments	Uptown Bikeways: Eastern Hillcrest Bikeways	Design and construct 1.7 miles of on-street bikeway, including design and construction of the Normal Street Promenade.	\$3,368,010	\$656,000	\$8,910,000	\$8,551,000	\$874,500	\$145,500	\$0	\$22,505,010
SAN235	San Diego Association of Governments	Uptown Bikeways: Washington Street and Mission Valley Bikeways	,	\$2,418,437	\$14,708,000	\$6,000	\$74,000	\$51,000	\$1,000	\$127,000	\$17,258,437
SAN236		Uptown Bikeways: Mission Hills and Old Town Bikeways	Final design of 1.8 miles of on-street bikeways.	\$154,895	\$165,000	\$237,000	\$0	\$0	\$0	\$0	\$556,895
			Total	\$30,235,352	\$15,614,000	\$9,153,000	\$8,625,000	\$925,500	\$146,500	\$127,000	\$64,699,352

Grouped Projects for TransNet Smart Growth Incentive Program (V10) Through 23-05

Project ID	Lead Agency	Project Title	Project Description	Prior Year	FY 2023	FY 2024	FY 2025	FY 2026	FY 2027	Future	Total Cost
CNTY101	San Diego County	Community Based Transportation Program	Four (4) Neighborhood Mobility Plans for four (4) separate unincorporated areas which will analyze how to better connect to SANDAG's Mobility Hubs, and recommendations for future implementation actions.	\$0	\$100,000	\$250,000	\$250,000	\$250,000	\$0	\$0	\$850,000
CNTY96	San Diego County	Casa De Oro - Campo Road Specific Plan	This project would develop a Specific Plan for the Campo Road corridor, including a form- based-code and design guidelines, would establish a framework to guide future private investment to transform the area into an inviting, compact, walkable and bikable environment.	\$345,888	\$199,112	\$0	\$0	\$0	\$0	\$0	\$545,000
CNTY97	San Diego County	Valley Center Community Plan Update	The project will update the content and broaden the scope of the existing community plan by focusing on land use refinements, diversifying mobility and housing options; connecting community services; and simplifying/streamlining development review processes.	\$617,549	\$7,451	\$0	\$0	\$0	\$0	\$0	\$625,000
EL40	El Cajon, City of	El Cajon Transit Center Community Connection Improvements	This project is the first phase of proposed improvements that will revitalize the Transit District by creating a sense of place and providing a direct link to transit by installing elements that will encourage smart growth such as wide sidewalks, enhanced crosswalks, thematic lighting, LID basins, streets trees, site furniture, a roundabout, bulb-outs, signage, and Class I bikeway approaches along Johnson Ave.	\$2,718,534	\$3,982,666	\$0	\$0	\$0	\$0	\$0	\$6,701,200
EL41	El Cajon, City of	Main Street - Green Street Gateway	Main St. is the primary access from the Transit Center to downtown El Cajon. To revitalize the corridor into an attractive "urban-forest" gateway, tree-lined widened sidewalks and Class IV bikeways, LID planters, signage, thematic site furnishing, and lighting are proposed. Also, upgraded bike and ped links to the transit center along Marshall will transform the corridor into an accessible and multi-modal Ave.	\$332,377	\$2,318,623	\$0	\$0	\$0	\$0	\$0	\$2,651,000

Grouped Projects for TransNet Smart Growth Incentive Program (V10) Through 23-05

Project ID	Lead Agency	Project Title	Project Description	Prior Year	FY 2023	FY 2024	FY 2025	FY 2026	FY 2027	Future	Total Cost
E5C48	Escondido, City of	Grand Avenue Vision Complete Streets Improvement Project	This project implements the Grand Avenue Vision Plan to improve Grand Avenue between Juniper and Escondido, including widened sidewalks, expanded outdoor dining areas, traffic circles, improved pedestrian crossings, market lighting and diagonal parking on one side of the street. Phase I was completed in 2022. Design for Phase II, that improves Grand between Maple and Juniper, is expected to be completed in November 2023. Funding is programmed in FY23/24 to complete Phase II. The five-year planning period shows continued funding toward Phase III of the project between Escondido Blvd and Maple St. Staff recommends that a concept design also be prepared to evaluate the potential expansion of the Vision Plan to extend from Centre City Parkway to Valley Blvd.	\$2,202,000	\$5,579,061	\$1,153,000	\$750,000	\$500,000	\$500,000	\$500,000	\$10,684,061
ESC54	Escondido, City of	Amendments and	The City of Escondido is completing amendments to the General Plan's Safety Elements and is creating a new Environmental Justice element. These amendments will reduce VMTs, increase environmental sustainability, and improve housing equity. REAP funds will be used for the environmental reviews required to implement these elements.	\$0	\$200,000	\$0	\$0	\$0	\$0	\$0	\$200,000
LAM47	La Mesa, City of	North Spring Street Smart Growth Corridor	Enhancements include A vital pedestrian connection at I-8 with ADA ramps, high visibility cross walks, lighting, & safety fencing; A Class III bicycle route with sharrow markings along the corridor; A pedestrian railroad crossing connecting Spring Street to a proposed private development, new sidewalk along Nebo Drive, and a new pedestrian crossing at Nebo Drive and University Avenue - providing a linkage to the regional transit center and civic services located downtown.	\$1,758,335	\$148,025	\$0	\$0	\$0	\$0	\$0	\$1,906,360
LAM49	La Mesa, City of	Complete Streets Integrated Design Manual	This project will evaluate the City's Complete Streets policies, update them, as needed and integrate them with the engineering design principles in one, easy to use, coordinated Complete Streets Integrated Design Manual. By integrating Complete Streets policies with engineering requirements, the city will ensure that Completes Streets policies will be applied to every development project.	\$161,499	\$37,950	\$0	\$0	\$0	\$0	\$0	\$199,449

Grouped Projects for TransNet Smart Growth Incentive Program (V10) Through 23-05

Project ID	Lead Agency	Project Title	Project Description	Prior Year	FY 2023	FY 2024	FY 2025	FY 2026	FY 2027	Future	Total Cost
LG26	Lemon Grove, City of	Connect Main Street	The project will implement Phase 1 and Phase 2 of the SGIP funded Connect Main Street Plan, construction pedestrian and bicycle facilities from Broadway to San Miguel. It will enhance the north/south movement of people walking/biking by implementing a street conversion, D.G. pedestrian trail, shareduse path, pedestrian crosswalks, bulb outs, lighting, and landscape features.	\$346,941	\$1,654,059	\$500,000	\$0	\$0	\$0	\$0	\$2,501,000
NC36	National City, City of	Roosevelt Avenue Corridor Smart Growth Revitalization Project	This project provides streetscape, lighting, signage, mobility options, urban greening, stormwater runoff and parking to encourage adjacent development and to improve this high visibility edge of downtown as seen from I-5. Future buildout will include a multi-use path & NEV shuttle route, once ROW & utility undergrounding can be secured as called for in the Specific Plan.	\$2,507,000	\$198,000	\$0	\$0	\$0	\$0	\$0	\$2,705,000
NC37	National City, City of	Sweetwater Road Protected Bikeway	The project will provide nearly 1.2 miles of protected bike facilities along Sweetwater Road and extend the Class 1 bike path on Plaza Bonita Road to Sweetwater Road (0.4 miles). The project will include a road diet, bicycle-friendly intersection improvements, and pedestrian enhancements. The proposed bicycle facilities will directly link the City's bike network to the regional network.	\$392,216	\$1,626,845	\$759,846	\$0	\$0	\$0	\$0	\$2,778,907
NC43	National City, City of	Together We Plan National City	Focused general plan update and climate action plan update that also will focus on residential density. The general plan serves as the guiding document for achieving the community's vision for the future	\$0	\$294,477	\$0	\$0	\$0	\$0	\$0	\$294,477
SD261	San Diego, City of	Downtown San Diego Wayfinding Signage - Cycle Network	The project includes the installation new wayfinding signs that complements the recently completed downtown wayfinding system. It will include adding signage for the new cycle network to be installed throughout downtown. The Project will facilitate an experience that will promote cycling and provide directional and destination signage for residents, visitors, and workers to access the new cycle network.	\$321,309	\$78,691	\$0	\$0	\$0	\$0	\$0	\$400,000

Grouped Projects for TransNet Smart Growth Incentive Program (V10)

Through 23-05

					rough Es os						
Project ID	Lead Agency	Project Title	Project Description	Prior Year	FY 2023	FY 2024	FY 2025	FY 2026	FY 2027	Future	Total Cost
SD262	San Diego, City of	East Village Green Park Phase 1	East Village Green Park is a proposed 4.1 acre multi-block community park located in the East Village Neighborhood of Downtown. Phase 1 improvements consist of 1.2 acres of new parkland including a community center, 2 cafes, children's play area, performance pavilion, open lawn, games area, interactive fountain, dog park and the relocation of two locally historic buildings.	\$3,615,784	\$987,509	\$0	\$0	\$0	\$0	\$0	\$4,603,293
SD267	San Diego, City of	Mid-City Communities Smart Growth Study Areas	The Project will perform a study of existing/planned smart growth and employment areas to increase housing and mobility options in the Mid-City Communities in the City of San Diego. The study will include a public outreach program and recommendations on opportunities for growth and transit-supportive densities in combination with corridor enhancements. The Smart Growth study will serve as a critical first step to facilitate a land use plan to support a healthier, more sustainable community.	\$0	\$840,000	\$0	\$0	\$0	\$0	\$0	\$840,000
SNT31	Santee, City of	Santee Town Center Specific Plan	The proposed project involves updating the goals, policies, and objectives of the General Plan, the Town Center Specific Plan, and the Arts and Entertainment District Overlay to promote and encourage new development including commercial, housing, and mixeduse development. In addition, the project involves expanding the geographic boundary of the Art and Entertainment District Overlay and amending the land use matrix to allow entertainment-oriented uses to provide unique local experiences, attract tourism, and promote economic revitalization. The project area positioning along the San Diego River and the Trolley Station increases the potential to create a focal point that provides a mixeduse activity center with residential, commercial, open space, and entertainment oriented uses. This grant would provide additional resources by supplementing the planning effort to update the 1986 Town Center Specific Plan which will encourage new investment and housing in the City of Santee.	\$0	\$800,000	\$0	\$0	\$0	\$0	\$0	\$800,000

Total \$15,319,432 \$19,052,469 \$2,662,846 \$1,000,000 \$750,000 \$500,000 \$500,000 \$39,284,747

Grouped Projects for Bicycle and Pedestrian Facilities (V12) Through 23-05

Project ID	Lead Agency	Project Title	Project Description	Prior Year	FY 2023	FY 2024	FY 2025	FY 2026	FY 2027	Future	Total Cost
SAN204	San Diego Association of Governments	Central Avenue Bikeway	Environmental clearance, design, and construction of 1.0 miles of new bike path.	\$1,259,212	\$135,000	\$2,884,000	\$160,000	\$842,000	\$189,000	\$0	\$5,469,212
SAN205	San Diego Association of Governments	Pershing Bikeway	Environmental clearance, design, and construction of 3.0 miles of new bike and pedestrian facilities between North Park and Downtown San Diego.	\$6,909,725	\$8,785,000	\$6,607,000	\$686,500	\$0	\$0	\$0	\$22,988,225
SAN206	San Diego Association of Governments	Downtown to Imperial Avenue Bikeway	Design and construct 3.9 miles of urban on- street bikeways. Toll Credits will be used to match federal funds for the CON phase	\$3,799,692	\$13,055,923	\$997,000	\$369,500	\$207,500	\$15,500	\$0	\$18,445,115
			Total	\$11,968,629	\$21,975,923	\$10,488,000	\$1,216,000	\$1,049,500	\$204,500	\$0	\$46,902,552

Grouped Projects for Bicycle and Pedestrian Facilities -Active Transportation Program (ATP) (V14)

					illough 23-03						
Project ID	Lead Agency	Project Title	Project Description	Prior Year	FY 2023	FY 2024	FY 2025	FY 2026	FY 2027	Future	Total Cost
CAL330	Caltrans	SR-15 Commuter Bike Facility	Construct Class 1 bicycle facility	\$15,639,000	\$5,000	\$0	\$0	\$0	\$0	\$0	\$15,644,000
CAL386	Caltrans	National City - SRTS Pec Enhancements	the project will address walkability barriers by providing high visibility continental crosswalks, ADA accessible ramps with truncated domes, pedestrian crosswalk signs and sidewalk replacement at locations near elementary schools and Granger Junior High School, a traffic circle, traffic calming extensions and speed cushions	\$1,690,000	\$1,678,000	\$0	\$0	\$0	\$0	\$0	\$3,368,000
ENC47	Encinitas, City o	f Santa Fe Drive ATP Corridor Improvements	In Encinitas, on Santa Fe Drive between Windsor Drive and El Camino Real; construct sidewalk, curb, gutter and ramps, pavement widening and installation of new bike lanes and pedestrian improvements	\$217,000	\$925,000	\$0	\$0	\$0	\$0	\$0	\$1,142,000
ESC46	Escondido, City of	Escondido Creek Trail Bike Path Improvements	This project closes gaps on approximately 2.5 miles of the Escondido creek trail bike path by adding lighting, ped signals, crosswalks, ramps and signage to 7 intersections. The project's construction limits are the Escondido creek trail bike path between Juniper Street and Citrus Avenue Toll Credits will be used to match federal funds for the CON phase	\$1,632,000	\$250,000	\$0	\$0	\$0	\$0	\$0	\$1,882,000
ESC49	Escondido, City of	Quince & Tulip Pedestrian Signals	Installation of pedestrian signals along the Escondido Creek Bike Path at Quince and Tulip	\$822,000	\$5,000	\$0	\$0	\$0	\$0	\$0	\$827,000
IB22	Imperial Beach, City of		1.3 miles of bicycle and pedestrian improvements that include a road diet, green buffered bike lanes, sharrows, bicycle bendouts, high-visibility crosswalks, and curb extensions	\$599,000	\$2,479,000	\$276,000	\$0	\$0	\$0	\$0	\$3,354,000
IB24	Imperial Beach, City of	Palm Avenue Complete Multimodal Corridor	1.5 miles of active transportation improvements including class IV bike lanes, crosswalks, curb extensions, street trees, lighting, transit islands, and ADA curb ramps/sidewalks	\$1,115,000	\$0	\$150,000	\$2,220,000	\$1,000,000	\$21,742,000	\$0	\$26,227,000
NC38	National City, City of	National City Bike Wayfinding	The project will install more 100 bicycle wayfinding signs at decision points throughout the City's recently constructed bicycle network	\$15,000	\$927,000	\$0	\$0	\$0	\$0	\$0	\$942,000
NC39	National City, City of	Central Community Mobility Enhancements	Implement a north-south bicycle boulevard, close a sidewalk gap, and provide pedestrian enhancements in National City along M, N, and L Avenues, between 4th Street and 30th Street.	\$388,000	\$1,095,000	\$0	\$0	\$0	\$0	\$0	\$1,483,000

Grouped Projects for Bicycle and Pedestrian Facilities -Active Transportation Program (ATP) (V14)

					inough 25-03	<u></u>					
Project ID	Lead Agency	Project Title	Project Description	Prior Year	FY 2023	FY 2024	FY 2025	FY 2026	FY 2027	Future	Total Cost
NC40	National City, City of	Bayshore Bikeway - Segment 5	Construct Class 1 and Class 4 protected bicycle facilities with enhanced intersection treatments for people walking and biking Toll Credits will be used to match federal funds for the PE phase	\$970,000	\$5,721,000	\$0	\$0	\$0	\$0	\$0	\$6,691,000
NC41	National City, City of	8th Street and Roosevelt Ave. Active Transportation Corridor, National City	Constructs .4 miles of a one-way 7' cycle track (.8 miles counting both sides), .75 miles of a , 14' wide multi-use path and various intersection adjustments for safety improvements.	\$0	\$5,185,000	\$0	\$0	\$0	\$0	\$0	\$5,185,000
NC42	National City, City of	Highland Avenue Inter- City Bike Connection	National City, CA. Highland Avenue from 30th Street to just south of the SR-54 EB ramps. Construct Class IV and II bicycle facilities, traffic calming, pavement markings, signing, signal modifications, and ADA curb ramps.	\$58,000	\$260,000	\$1,027,000	\$0	\$0	\$0	\$0	\$1,345,000
NC46	National City, City of	24th Street Transit Center Connections	Construct more than two miles of separated bike lanes (Class IV), 2 curb extensions, traffic signal modifications with bike signals, continental crosswalks, and curb ramps.	\$0	\$0	\$150,000	\$445,000	\$0	\$2,903,000	\$0	\$3,498,000
O50	Oceanside, City of	Laurel Elementary Safe Routes to School	The Laurel Elementary Safe Routes to School includes infrastructure improvements, complemented by non-infrastructure activities to improve the safety and convenience for students walking and biking. The scope of work includes a mini roundabout, curb extensions, striping and signage, a traffic calming median, Rectangular Rapid Flashing, high visibility crosswalks, and a sidewalk gap closure.	\$289,733	\$160,000	\$1,085,267	\$0	\$0	\$0	\$0	\$1,535,000
SAN272	San Diego Association of Governments	GObyBIKE San Diego: Construction Outreach Program	The GoByBIKE San Diego Construction Outreach Program builds support for new bike infrastructure.	\$1,628,401	\$152,000	\$129,000	\$57,599	\$0	\$0	\$0	\$1,967,000
SAN292			Install 1.2 mi buffered bike lanes, 800 foot bicycle boulevard, neighborhood traffic circles, protected intersection, curb extensions, speed cushions, bike boxes, & raised crosswalks	\$0	\$0	\$9,665,000	\$0	\$0	\$0	\$0	\$9,665,000
SAN293	San Diego Association of Governments	Central Avenue Bikeway - The Missing Link	Construct low-stress bike facilities, cul-de-sac, curb ramps, improved crosswalks, RRFBs, bike friendly intersections, pedestrian refuge islands, & intersection enhancements.	\$0	\$0	\$4,141,000	\$0	\$0	\$0	\$0	\$4,141,000
SD234	San Diego, City of	Chollas Creek-Bayshore Bikeway	Final design and construction plans for 0.75 mile segment of multi-use path connecting from Southeastern San Diego along the Chollas Creek to the Bayshore Bikeway in Barrio Logan.	\$695,000	\$5,000	\$0	\$0	\$0	\$0	\$0	\$700,000

Grouped Projects for Bicycle and Pedestrian Facilities -Active Transportation Program (ATP) (V14) Through 23-05

Project ID	Lead Agency	Project Title	Project Description	Prior Year	FY 2023	FY 2024	FY 2025	FY 2026	FY 2027	Future	Total Cost
SD245	San Diego, City of	Euclid+ Market Complete Streets project	Final design and construction of new and expanded sidewalks, new bike facilities, and added crosswalks, medians, and curb extensions to slow and calm traffic (\$16061)	\$12,751,553	\$1,300,000	\$0	\$0	\$0	\$0	\$0	\$14,051,553
VISTA59	Vista, City of	Townsite Complete Street Project	This project will transform Townsite Drive and W. Los Angeles Drive to a complete street accommodating all users by constructing sidewalks, traffic circles, curb extensions, bike lanes, Sharrows and high visibility crosswalks. The project will also construct curb extensions, high visibility crosswalk, green bike lane extensions through intersections and two mid block pedestrian traffic signals on N. Santa Fe Avenue between California Avenue and Bobier Drive. Toll Credits will be used to match federal funds for the CON phase. Toll Credits will be used to match federal funds for the CON phase	\$4,177,000	\$883,930	\$0	\$0	\$0	\$0	\$0	\$5,060,930
			Total	\$42,686,687	\$21,030,930	\$16,623,267	\$2,722,599	\$1,000,000	\$24,645,000	\$0	\$108,708,483

Grouped Projects for Bicycle and Pedestrian Facilities Funded with TransNet Active Transportation Grant Program (ATGP) (V17)

Project ID	Lead Agency	Project Title	Project Description	Prior Year	FY 2023	FY 2024	FY 2025	FY 2026	FY 2027	Future	Total Cost
CB45	Carlsbad, City of	Tamarack Avenue	In Carlsbad, reconfigure the intersection and the approaches to the intersection and provide enhanced facilities for pedestrians, transit users and bicyclists; SANDAG approved TransNet/ATP swap on October 23, 2015	\$749,046	\$1,965,000	\$0	\$700,000	\$0	\$0	\$0	\$3,414,046
NC33	National City, City of	National City Boulevard Inter City-Bike Connection	The project will provide nearly.2 miles of enhanced (buffered) bike lanes along 33rd Street from Hoover Avenue to National City Boulevard. The project will implement nearly 4 miles of class II facilities along National City Boulevard from 33rd Street to C Street. the project will include traffic calming features, decreased lane widths, bike/pedestrian improvements at freeway on/off ramps, bike boxes, lighting, and pedestrian safety enhancements. The project improves safety for people waking and biking	\$55,139	\$339,862	\$0	\$0	\$0	\$0	\$0	\$395,001
SNT29	Santee, City of	Prospect Avenue and Mesa Road Intersection Improvements	This project will modify the intersection by rebuilding the northeast, southeast, and southwest corners of the intersection. It will improve visibility, reduce pedestrian crossing distance, add a bicycle connection, and improve safety at the school crossing.	\$180,260	\$626,600	\$0	\$0	\$0	\$0	\$0	\$806,860
			Total	\$984,445	\$2,931,462	\$0	\$700,000	\$0	\$0	\$0	\$4,615,907

Grouped Projects for Engineering -Complete Corridor Studies (V20)

					irough 23-05						
Project ID	Lead Agency	Project Title	Project Description	Prior Year	FY 2023	FY 2024	FY 2025	FY 2026	FY 2027	Future	Total Cost
CAL549	Various Agencies	Comprehensive Multimodal Corridor Plan (CMCP) - High Speed Transit/I-15	In the San Diego Region a comprehensive integrated management plan for increasing transportation options, decreasing congestion, and improving travel time in the I-15 Corridor from SR 76 to I-805. A CMCP includes all travel modes in a defined corridor-highways and freeways, parallel and connection roadways, parallel and connection roadways, public transit (bus, bus rapid, light rail, intercity rail) and bikeways. Toll Credits will be used to match federal funds for the PE phase	\$0	\$0	\$0	\$0	\$1,500,000	\$0	\$0	\$1,500,000
CAL550	Various Agencies	Comprehensive Multimodal Corridor Plan (CMCP) - Coast, Canyons and Trails (SR 52)	In the San Diego Region a comprehensive integrated management plan for increasing transportation options, decreasing congestion, and improving travel times in the SR-52/SR-67 Corridor on SR 52 from I-5 to Sr 67 and along SR 67 from I-8 to Mapleview Street. A CMCP includes all travel modes in a defined corridor - highways and freeways, parallel and connection roadways, public transit (bus, bus rapid transit, light rail, intercity rail) and bikeways. Toll Credits will be used to match federal funds for the PE phase	\$2,057,549	\$86,451	\$0	\$0	\$0	\$0	\$0	\$2,144,000
CAL551	Various Agencies	Comprehensive Multi- Modal Corridor Plan (CMCP) - High Speed Transit/SR-94	In the San Diego Region a comprehensive integrated management plan for increasing transportation options, decreasing congestion, and improving travel times along the SR 94 corridor from I-5 to SR 125. A CMCP includes all travel modes in a defined corridor - highways and freeways, parallel and connection roadways, public transit (bus, bus rapid transit, light rail, intercity rail) and bikeways Toll Credits will be used to match federal funds for the PE phase	\$0	\$1,880,000	\$60,000	\$60,000	\$0	\$0	\$0	\$2,000,000
CAL552	Various Agencies	Corridor System Management Plan (CSMP) - South Bay to Sorrento Corridor	In the San Diego Region, a comprehensive integrated management plan for increasing transportation options, decreasing congestion, and travel times in the I-805I-5 South corridor from the U.SMexico Border along SR 11, SR 905, I-5, and I-805 to SR 94, then along I-805 and SR 15/I-15 to SR 52, then along I-805 to the I-5/I-805 Merge. A CSMP includes all travel modes in a defined corridor - highways and freeways, parallel and connection roadways, public transit (bus, bus transit, light rail, intercity rail) and bikeways. Toll Credits will be used to match federal funds for the PE phase. Toll Credits will be used to match federal funds for the PE phase	\$5,775,930	\$24,070	\$0	\$0	\$0	\$0	\$0	\$5,800,000

Grouped Projects for Engineering -Complete Corridor Studies (V20)

Inrough 23-05											
Project ID	Lead Agency	Project Title	Project Description	Prior Year	FY 2023	FY 2024	FY 2025	FY 2026	FY 2027	Future	Total Cost
CAL553	Various Agencies	Corridor System Management Plan (CSMP) - North County	In the San Diego Region, a comprehensive integrated management plan for increasing transportation options, decreasing congestion, and improving travel time between the I-5 and the I-15 freeways along the SR 76, SR 78, Palomar Airport Road and the SPRINTER rail corridor. A CSMP includes all travel modes in a defined corridor highways and freeways, parallel and connection roadways, public transit (bus, bus transit, light rail, intercity rail) and bikeways. Toll Credits will be used to match federal funds for the PE phase. Toll Credits will be used to match federal funds for the PE phase	\$2,970,000	\$30,000	\$0	\$0	\$0	\$0	\$0	\$3,000,000
SAN253	Various Agencies	Comprehensive Multimodal Corridor Plan (CMCP) - Central Mobility Hub and Connections	In the San Diego Region a comprehensive integrated management plan for increasing transportation options, decreasing congestion, and improving travel times in the Central Mobility Station/I-5/Coronado & Downtown Connections Corridor. A CMCP includes all travel modes in a defined corridor-highways and freeways, parallel and connection roadways, public transit (bus, bus rapid transit, light rail, intercity rail) and bikeways. Project includes analysis to support P3 partnerships and connections to naval bases. Toll Credits will be used to match federal funds for the PE phase Toll Credits will be used to match federal funds for the PE phase.	\$6,500,590	\$3,291,410	\$0	\$0	\$0	\$0	\$0	\$9,792,000
SAN254	Various Agencies	Corridor System Management Plan - High Speed Transit/I-8	In the San Diego Region, along the I-8 corridor from I-5 to east of the SR 67, a comprehensive integrated management plan for increasing transportation options, decreasing congestion, and improving travel times in the High Speed Transit/I-8 Corridor. A CSMP includes all travel modes in a defined corridor - highways and freeways, parallel and connection roadways, public transit (bus, bus rapid transit, light rail, intercity rail) and bikeways. Toll Credits will be used to match federal funds for the PE phase	\$2,929,952	\$70,048	\$0	\$0	\$0	\$0	\$0	\$3,000,000
SAN255	Various Agencies	Corridor System Management Plan (CSMP) - High Speed Transit/SR 56	In the San Diego Region a comprehensive integrated management plan for increasing transportation options, decreasing congestion, and improving travel times in the SR 56 Corridor from I-5 to I-15. A CSMP includes all travel modes in a defined corridor highways and freeways, parallel and connection roadways, public transit (bus, bus rapid transit, light rail, intercity rail) and bikeways. Toll Credits will be used to match federal funds for the PE phase	\$0	\$0	\$0	\$0	\$0	\$1,100,000	\$0	\$1,100,000

Grouped Projects for Engineering -Complete Corridor Studies (V20)

Project Detail Agency Project Title Project Description Prior Year Pr						iniough 25-05	•					
Agencies Management Plan High Spear Directory High	Project ID	Lead Agency	Project Title	Project Description	Prior Year	FY 2023	FY 2024	FY 2025	FY 2026	FY 2027	Future	Total Cost
Agencies Would Corridor Plan CMCMP - Region Wide Region ACMCP Includes all taxel modes - inglivenes and corridors in the San Deeps (Region, A CMCP) includes all taxel modes - inglivenes and provide plans in all corridors in the San Deeps (Region, A CMCP) includes all taxel modes - inglivenes and provide plans in the San Deeps (Region, A CMCP) includes all taxel modes in and developing voire plans for all of the CMCPs in the grouped Ising SAN270 Various Values Values Values Values CMCP - San Vicente CMCP - San Vicent	SAN256		Management Plan - High Speed Transit/SR	integrated management plan for increasing transportation options, decreasing congestion, and improving travel times along the SR 125 corridor from SR 905/SR 11 to SR 52. A CSMP includes all travel modes in a defined corridor - highways and freeways, parallel and connection roadways, public transit (bus, bus rapid transit, light rail, intercity rail) and bikeways. Toll Credits will be used to match federal funds for the PE	\$0	\$3,047,000	\$105,000	\$40,000	\$0	\$0	\$0	\$3,192,000
Agencies Multimodal Corridor Integrated management plan for increasing transportation options, decreasing congestion, and improving travel times between the San Disgo International Airport and the Cross-Border Express, A CMCP includes all travel modes in a defined corridor-highways and freeways, parallel and connecting roadways, public transit (bus, bus rapid transit, light rail, intercity rail) and bikeways. Toll Credits will be used to match federal funds for the PE phase. V22 Various Agencies CMCP - San Vicente Comdor (SR 67) A Comprehensive Multimodal Corridor Plan (CMCP) - San Vicente Comdor (SR 67) A Comprehensive Multimodal Corridor Plan (CMCP) - San Vicente SR 67 transportation options, decreasing transportation options, decreasing and improving travel times in the SR 67 transportation corridor along SR 67 from Maplewey Street in the City of Lakeside to SR 78. A CMCP includes all travel modes in a defined corridor - highways and freeways, parallel and connecting roadways, public transit (bus, bus rapid transit, light rail, intercity rail) and bikeways. Toll Credits will be used to match federal funds for the PE phase.	SAN269		Modal Corridor Plan (CMCP) - Region Wide	integrated management plan for increasing transportation options, decreasing congestion, and improving travel times in all corridors in the San Diego Region. A CMCP includes all travel modes - highways and freeways, parallel and connection roadways, public transit (bus, bus rapid transit, light rail, intercity rail) and bikeways. This project is focused on scoping efforts and developing work plans for all of the CMCPs in the	\$586,919	\$163,000	\$100,000	\$50,000	\$50,000	\$50,081	\$0	\$1,000,000
Agencies Corridor (SR 67) (CMCP) is a comprehensive, integrated management plan for increasing transportation options, decreasing congestion, and improving travel times in the SR 67 transportation corridor along SR 67 from Mapleview Street in the City of Lakeside to SR 78. A CMCP includes all travel modes in a defined corridor - highways and freeways, parallel and connecting roadways, public transit (bus, bus rapid transit, light rail, intercity rail) and bikeways Toll Credits will be used to match federal funds for the PE phase.	SAN270		Multimodal Corridor Plan (CMCP) - Airport	integrated management plan for increasing transportation options, decreasing congestion, and improving travel times between the San Diego International Airport and the Cross-Border Express. A CMCP includes all travel modes in a defined corridor-highways and freeways, parallel and connecting roadways, public transit (bus, bus rapid transit, light rail, intercity rail) and bikeways. Toll Credits will be used to match	\$0	\$0	\$0	\$0	\$500,000	\$0	\$0	\$500,000
Total \$22,040,940 \$8,592,811 \$265,000 \$150,000 \$2,050,000 \$1,150,081 \$0 \$34,248,832	V22			(CMCP) is a comprehensive, integrated management plan for increasing transportation options, decreasing congestion, and improving travel times in the SR 67 transportation corridor along SR 67 from Mapleview Street in the City of Lakeside to SR 78. A CMCP includes all travel modes in a defined corridor - highways and freeways, parallel and connecting roadways, public transit (bus, bus rapid transit, light rail, intercity rail) and bikeways Toll Credits will be	\$1,220,000	\$832	\$0	\$0	\$0	\$0	\$0	\$1,220,832
				Total	\$22,040,940	\$8,592,811	\$265,000	\$150,000	\$2,050,000	\$1,150,081	\$ 0	\$34,248,832