SANDAG

Data-Driven Approach to Protecting Public Safety, Improving and Expanding Rehabilitative Treatment and Services, and Advancing Equity through Alternatives to Incarceration

Initial Interim Report Overview

May 2022

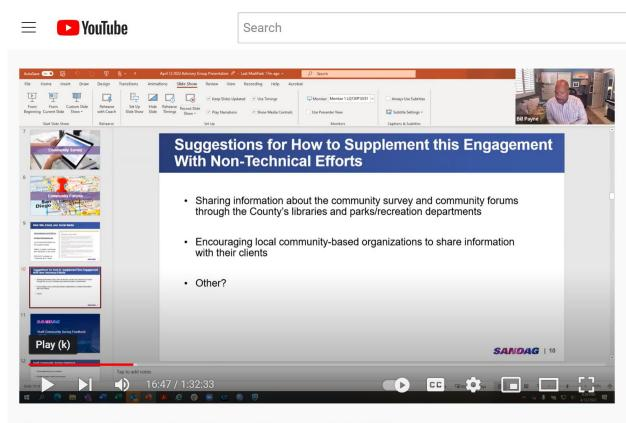
ATI Advisory Group Members

- Charlene Autolino
- Laila Aziz
- Lon Chhay
- Dr. Andrea Dauber-Griffin
- Manuel Enriquez
- Dr. Darwin Fishman
- Anthony Gonzales
- Betsy Jacobson
- Martin Leyva
- Niki Martinez
- Bill Payne
- Jackie Reed
- Wehstahnah Tucker
- Reginald Washington



Initial ATI Advisory Group Meeting Held and Feedback Provided

- First Advisory Group meeting held on ZOOM April 12, 2022, 4:00-5:30 p.m.
 - Meeting was public
 - Recording available at <u>www.SANDAG.org/ATIStudy</u>
 - Reviewed Community Survey, community engagement plan, and data included in the Initial Interim Report
 - Assisted in pre-testing Community Survey
- Next Advisory Group meeting scheduled for May 26, 2022, 4:00-5:30
 - ZOOM Link available at <u>www.SANDAG.org/ATIStudy</u>



Community Survey Engagement Plan

-Press Outreach, SANDAG Region Newsletter, and County Distribution

-Social Media

-Advisory & Working Group Assistance

-Outreach to detention facilities and Probation offices

-Outreach through County libraries and parks

-Snowballing distribution through other groups/organizations

SANDAG

SANDAG invites San Diego County residents to share their thoughts on the County's justice system and public safety. The anonymous survey includes questions about being the victim of a crime, being incarcerated, and how public safety efforts can be improved. Nos gustaría conocer su opinión sobre la seguridad pública y alternativas al encarcelamiento!

SANDAG

SANDAG invites San Diego

County residents to share their thoughts on the

County's justice system and

survey includes questions

about being the victim of a

public safety. The anonymous

crime, being incarcerated, and

how public safety efforts can

be improved.

Encuesta Disponible: del 6 al 27 de mayo de 2022



Para participar y ayudar a mejorar la seguridad pública local, por favor escanee este código QR, visite <u>SANDAG.org/ATIStudy</u> o llame al **(619) 595-1320**.

We want to hear your thoughts about public safety and alternatives to incarceration!

Survey Available: May 6–27, 2022



To participate and help improve local public safety, please scan this QR Code, visit **SANDAG.org/ATIStudy** or call **(619) 595-1320**.

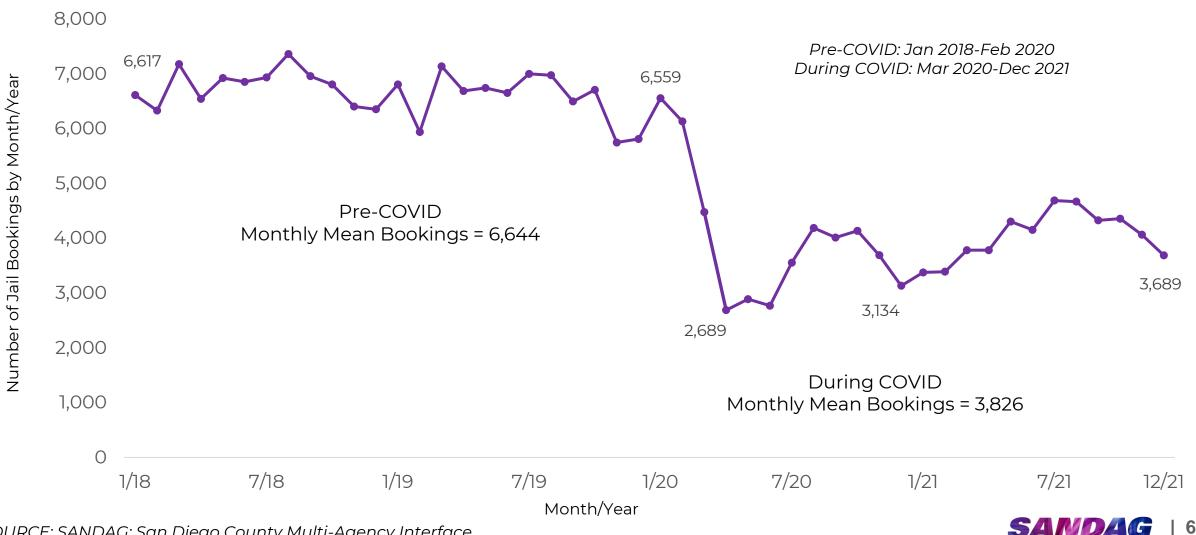
Research Questions

Answered with Proxy	Could Not be Answered
How jail population changed by proportions who were sentenced or unsentenced	Whether someone who was booked was sentenced or unsentenced or by race/ethnicity
Where individuals booked lived around the region	Length of stay by mental health status
Underlying need related to housing status, substance use, and mental health	
	How jail population changed by proportions who were sentenced or unsentenced Where individuals booked lived around the region Underlying need related to housing status, substance use, and mental

*Not answered in the Initial Interim Report but will be for the next report.

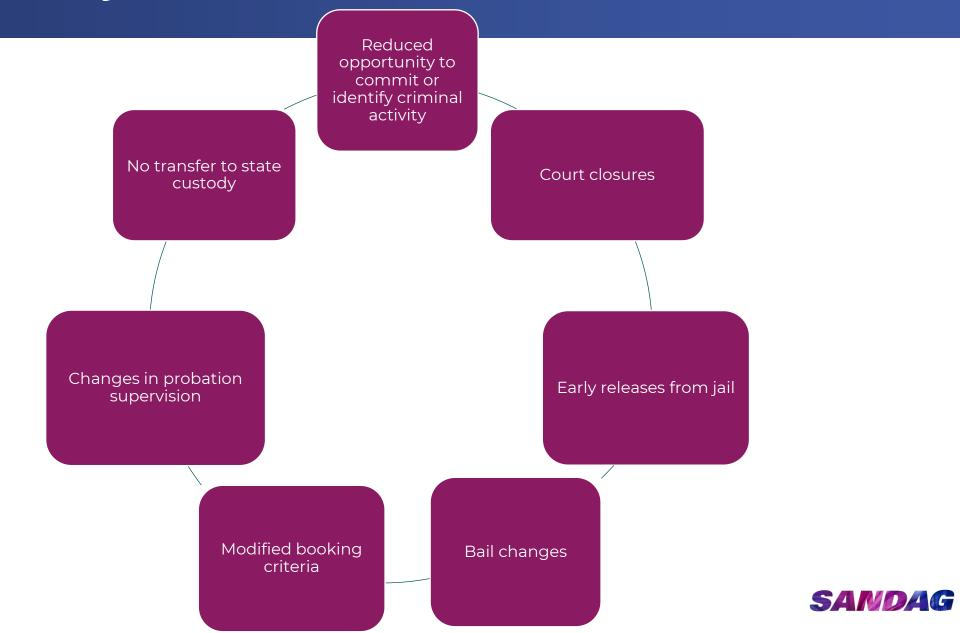


Jail Bookings Dropped by 42% Pre-COVID to During COVID



SOURCE: SANDAG; San Diego County Multi-Agency Interface

Primary Policy Drivers of Reduced Incarceration



| 7

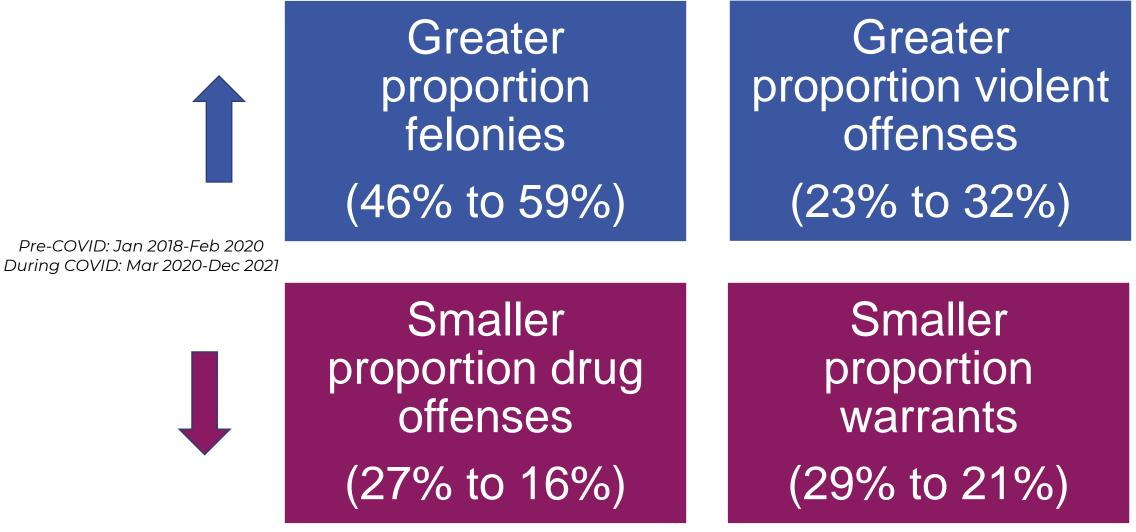
All Population Types Decreased in Number During COVID, but Unsentenced Felonies the Least

Monthly Average Number of Individuals Housed in Sheriff's Department Detention Facilities				
	Pre-COVID	During Covid	Percent Change	
Felony	91% felonies	97% felonies		
Sentenced	2,339	1,249	-47%	
Unsentenced	2,704	2,556	-5%	
Misdemeanor				
Sentenced	275	33	-88%	
Unsentenced	250	103	-59%	

SOURCE: SANDAG; BSCC Jail Profile Survey, San Diego County Sheriff's Department, 3/29/2022



Variation in who was Booked Pre-COVID and during COVID





20 Charges Make Up Four-Fifths of All Bookings Pre-COVID (80%) and During COVID (78%)

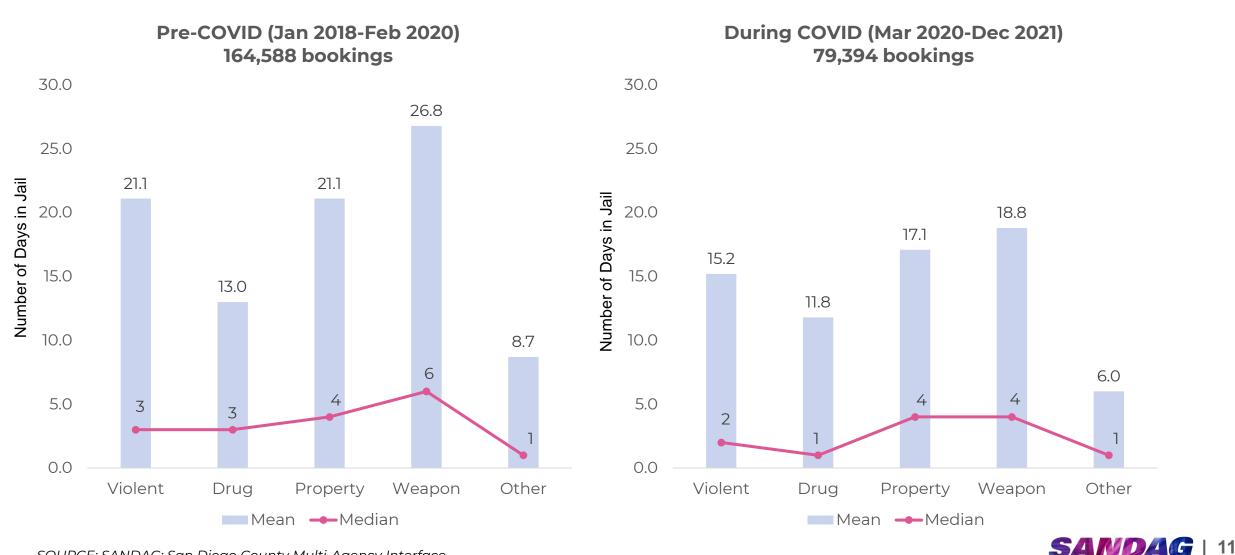
Alcohol/Drug	Violent	Property	Violations
Disorderly conduct involving drugs/alcohol (12%/13%)	Domestic violence (5%/9%)	Burglary	Flash incarceration
		Vehicle theft	Violation of parole
Possession of non-narcotic drug (12%/2%)	Battery on significant other (5%/7%)	Vandalism over \$400	Probation violation
DUI alcohol/drugs (10%/12%)	Assault with a deadly weapon		
Under the influence (5%/6%)			
Possession of narcotic drug	Violate domestic violence order		
Possession of controlled substance for sale	Obstruct/resist police officer		
Possession of drug paraphernalia	Assault with force		Bold indicates top 6 charges with the % Pre-COVID and During COVID shown
DUI alcohol			

SOURCE: SANDAG; San Diego County Multi-Agency Interface

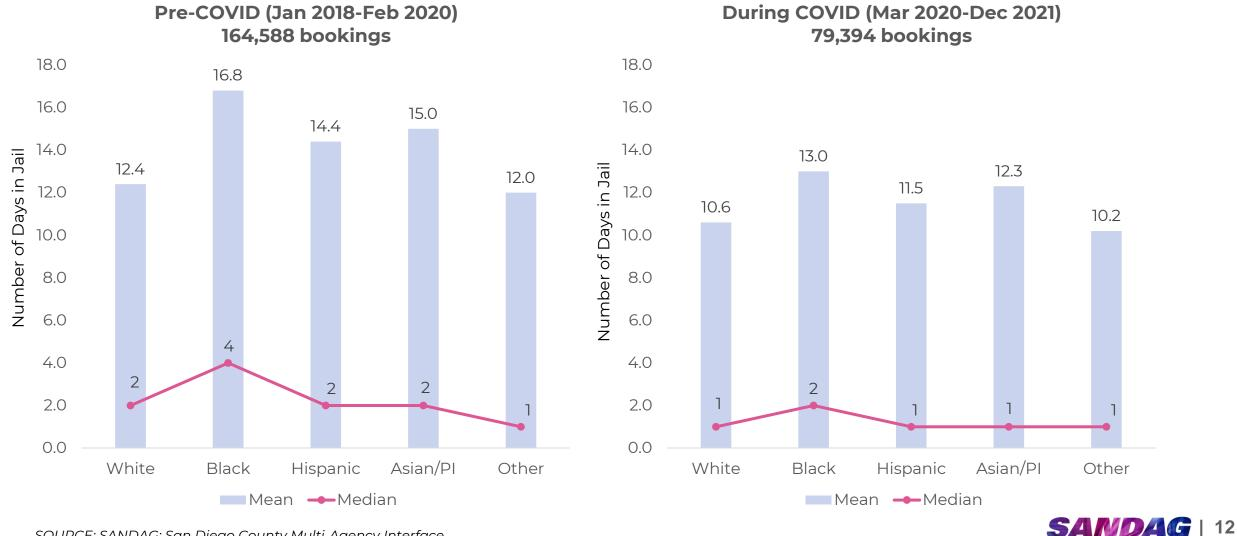
Pre-COVID: Jan 2018-Feb 2020 During COVID: Mar 2020-Dec 2021



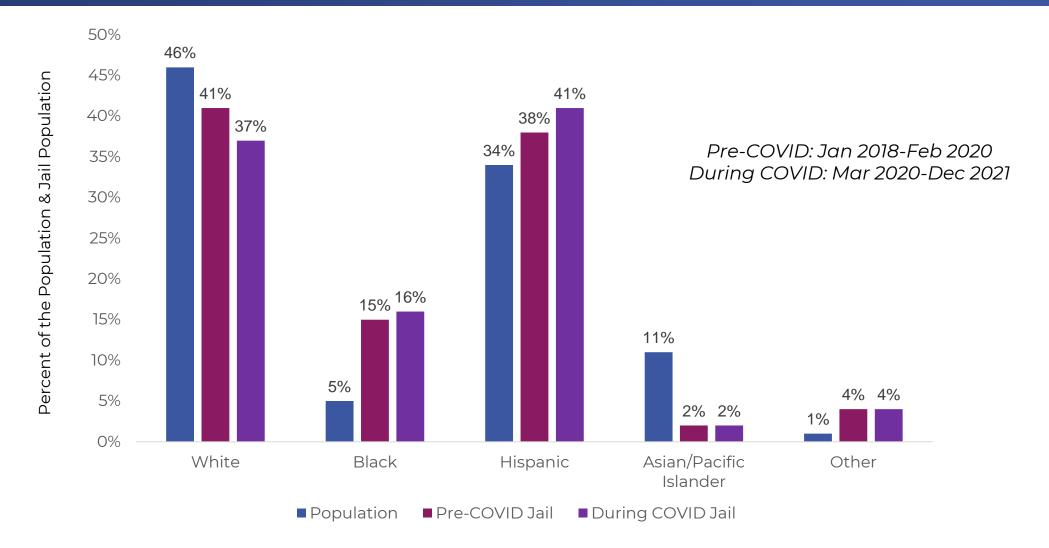
Mean Lengths of Stay Decreased Pre-COVID to During COVID for all Booking Types



Average Lengths of Stay Varies by Race/Ethnicity



Variation by Race/Ethnicity





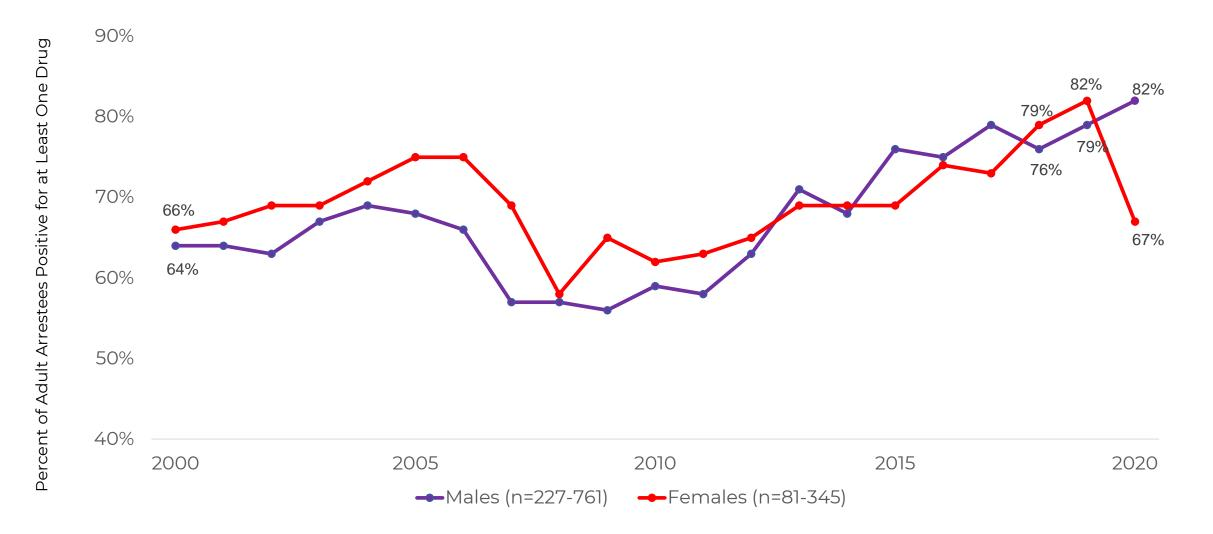
Highest Booking Charge by Race/Ethnicity Varies **Across Groups and Pre-COVID to During COVID**



During COVID (Mar 2020-Dec 2021)

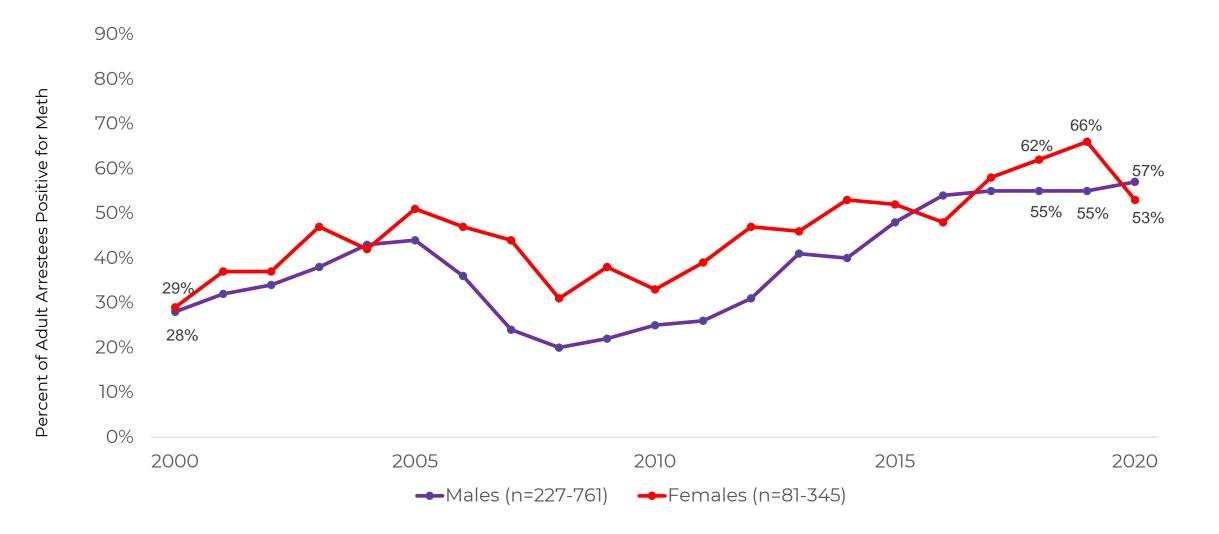
SOURCE: SANDAG; San Diego County Multi-Agency Interface

Most Individuals Booked into Jail Test Positive for at Least One Substance





Meth is Primary Drug Used by Individuals Booked into San Diego County Jails

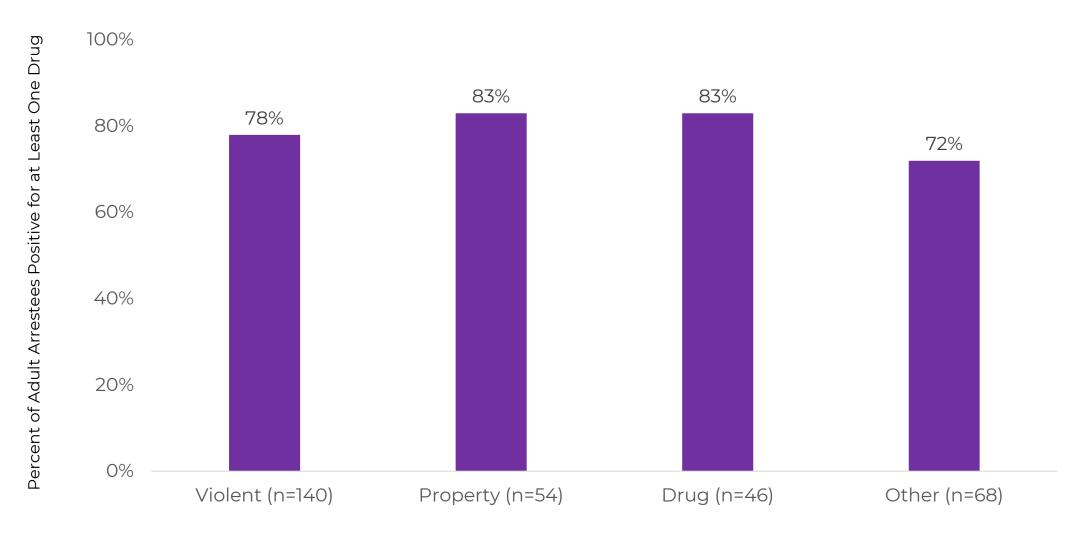


SANDAG

16

SOURCE: SANDAG's Substance Abuse Monitoring (SAM) Study, 2000-2020 Data

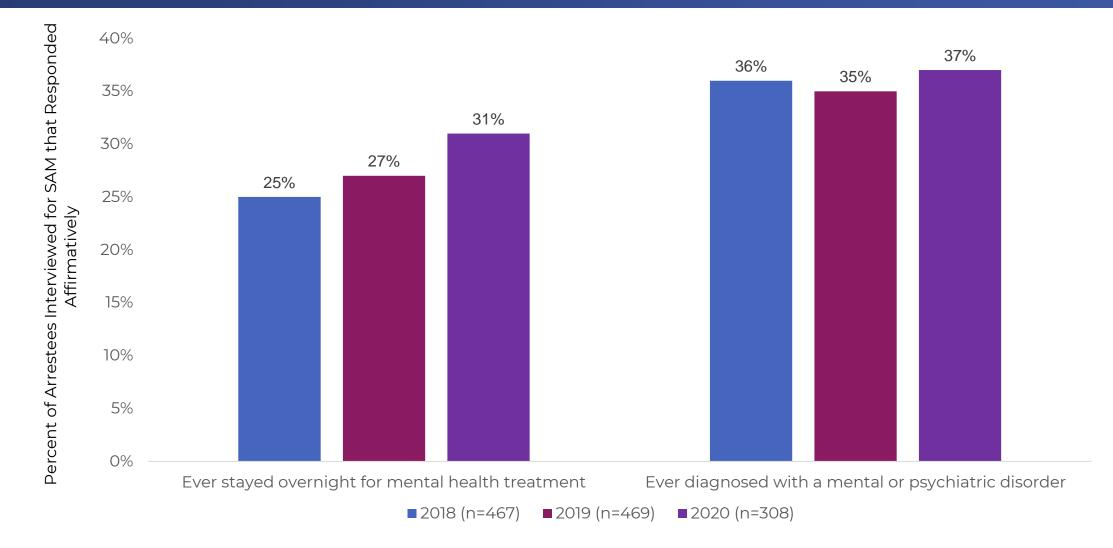
Highest Charge is Not a Predictor of Substance Use





SOURCE: SANDAG's Substance Abuse Monitoring (SAM) Study, 2020 Data

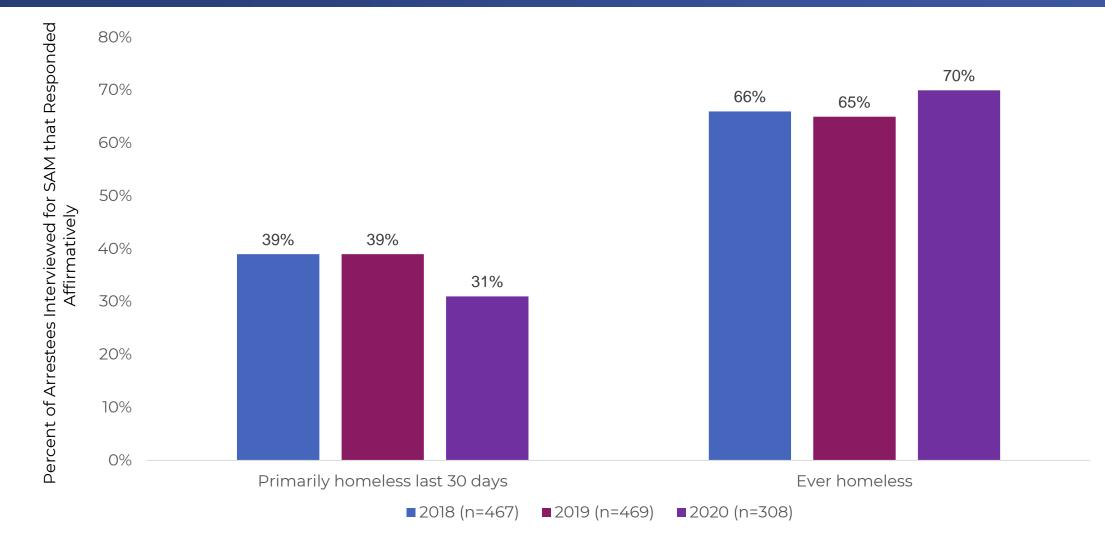
Around 1 in 3 Individuals Interviewed in Jail Report Some Type of Mental Health Issue





SOURCE: SANDAG's Substance Abuse Monitoring (SAM) Study, 2018-2020 Data

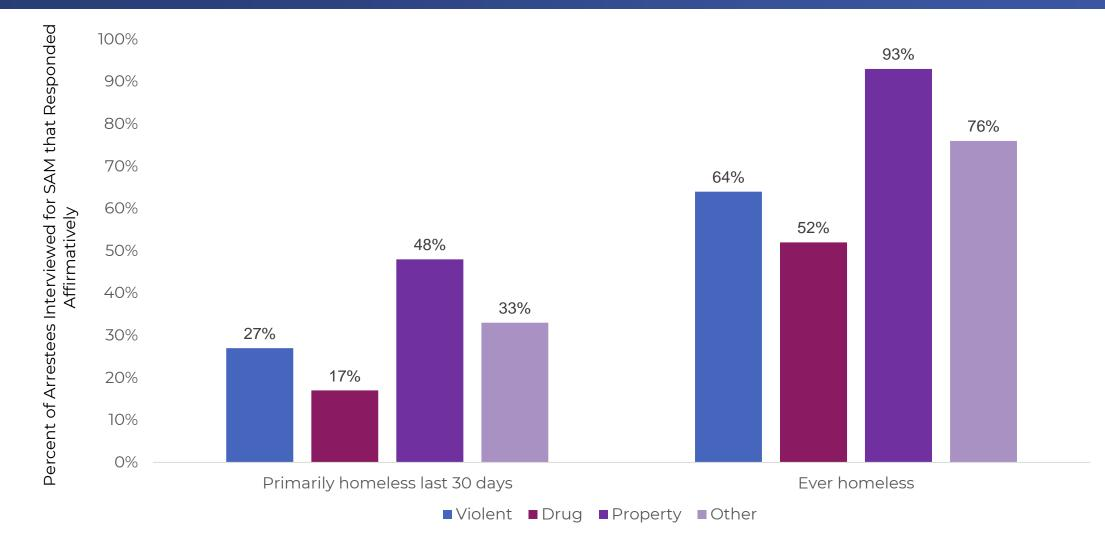
Recent and Historical Housing Instability for Some Incarcerated Individuals





SOURCE: SANDAG's Substance Abuse Monitoring (SAM) Study, 2018-2020 Data

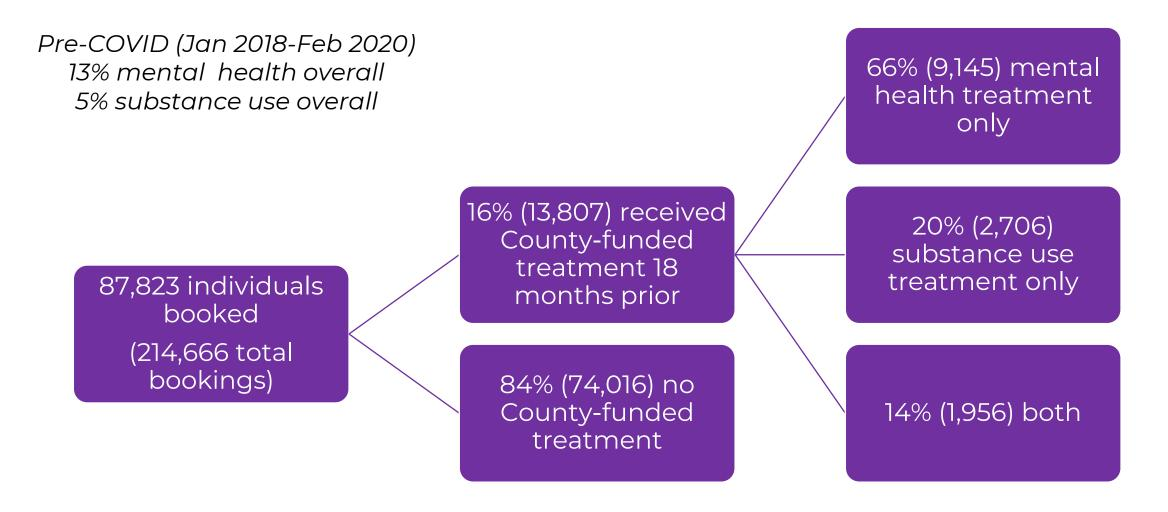
Individuals Booked for a Property Level Offense More Likely to Describe a History of Housing Instability





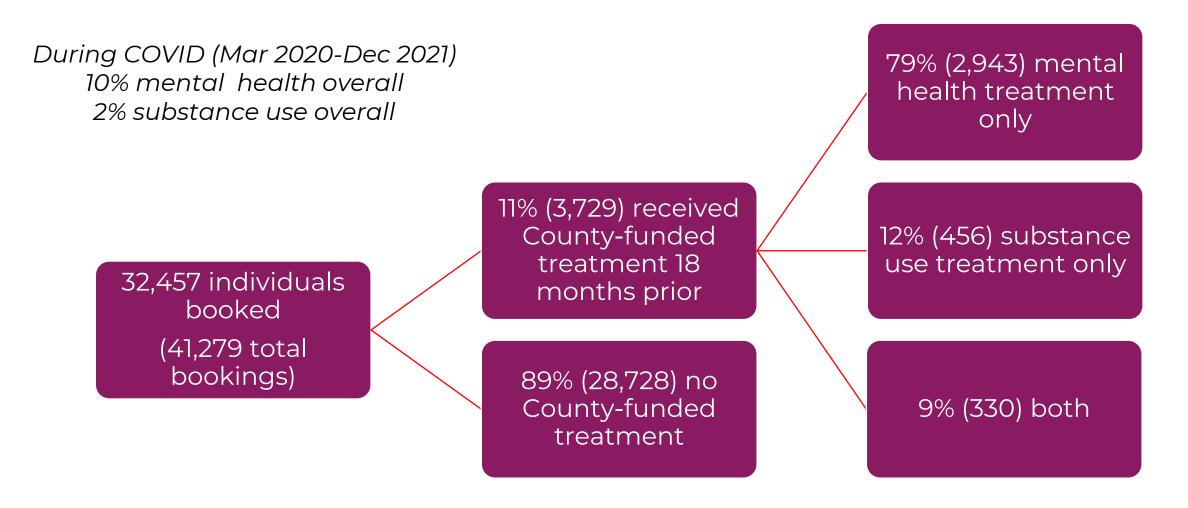
SOURCE: SANDAG's Substance Abuse Monitoring (SAM) Study, 2020 Data

Most Individuals Booked into Jail Have Not Received HHSA Services Pre-COVID



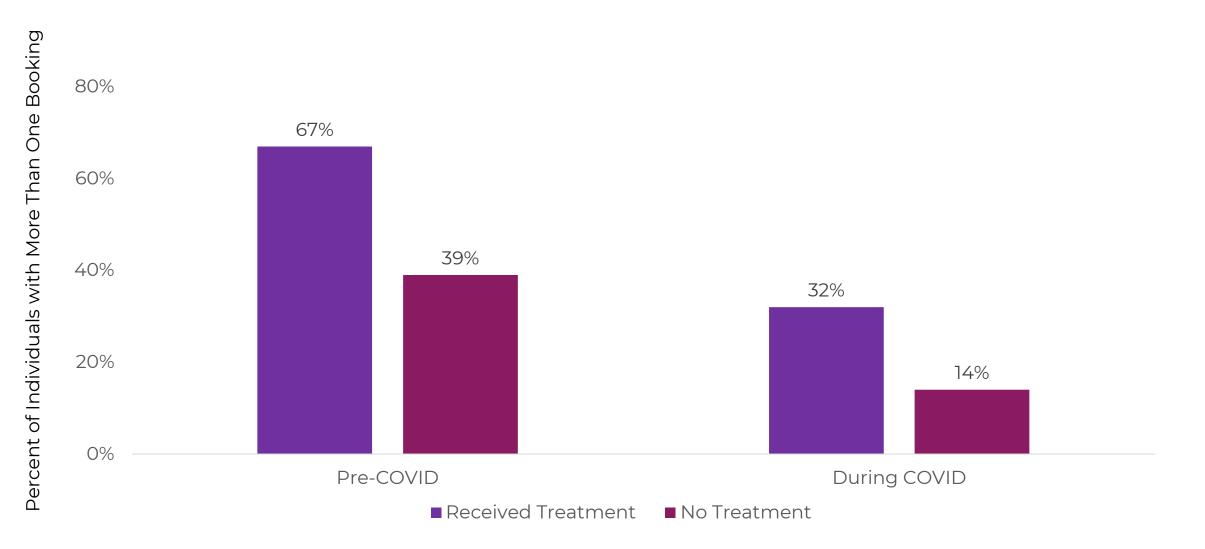


Most Individuals Booked into Jail Have Not Received HHSA Services During COVID





Correlation Between Higher "Need" and Repeated Justice Contact





Take Aways

Data	Take Away
Almost 2 in 5 bookings include an alcohol or other drug related charge & majority of individuals booked have recently used a drug At least 1 in 3 report some mental health issue	Explore opportunities to expand or implement programs to better address underlying needs
Most individuals are in jail for less than 3 days	Research best practices and programs for options to incarceration that would be more cost-effective
The median length of stay for individuals with a property crime did not decrease and more individuals with a property offense have history of housing instability	Explore if the length of detention for this population can be decreased and how to best meet housing needs of those who are face housing instability

Take Aways

Data	Take Away
Most individuals who are incarcerated are there because of a felony and not a misdemeanor	Regardless of alternatives to incarceration for low level offenders, part of continued reform needs to focus on these individuals and what is needed for successful reentry
Challenges obtaining valid and reliable data to answer questions of interest	Answer questions with available data, make recommendations regarding data requirements, and work with the County on goals and timelines

Next Steps

Analyze & summarize community surveys

Hold community forums Compile information on best practices & policies Match law enforcement contact data with MAI data & seek data on need Document regional service availability & conduct gap analysis

Compile data and conduct cost study

Next return to present to the Board of Supervisors October 25, 2022



Stay Connected

Explore our website SANDAG.org/ATIStudy

Follow us on social media: @SANDAGregion @SANDAG

Email: ATIStudy@sandag.org

